

# Supplementary Product Disclosure Statement

#### 15 June 2024

This document is a Supplementary Product Disclosure Statement (SPDS) issued by Avanteos Investments Limited ABN 20 096 259 979 AFSL 245531 (AIL), as Trustee for Colonial First State FirstChoice Superannuation Trust ABN 26 458 298 557.

This SPDS supplements the FirstChoice Wholesale Personal Super and Pension:

- Product Disclosure Statement, Issue No 2023/2 dated 18 November 2023 (PDS), and
- SPDS dated 16 March 2024.

This SPDS must be read together with the above PDS and SPDS, available free of charge:

- on our website cfs.com.au, or
- by calling us on 13 13 36.

Unless otherwise specified, terms used and defined in the PDS and SPDS have the same meaning in this SPDS.

## The purpose of this SPDS:

- To replace First Sentier Investors as the investment manager of the:
  - First Sentier Equity Income option with Martin Currie and rename the option to Martin Currie Australia Equity Income (includes Pre-Retirement (TTR) Pension)
  - First Sentier Developing Companies option with Longwave Capital and rename the option to Longwave Australian Small Companies
  - First Sentier Future Leaders option with Investors Mutual and rename the option to Investors Mutual Future Leaders
  - First Sentier Australian Bond option with Macquarie Asset Management and rename the option to Macquarie Australian Fixed Interest (includes Pre-Retirement (TTR) Pension)
  - First Sentier Global Credit Income option with Janus Henderson and rename the option to Janus Henderson Diversified Credit (includes Pre-Retirement (TTR) Pension)
  - First Sentier Diversified Fixed Interest option with Macquarie Asset Management and rename the option to Macquarie Dynamic Bond (includes Pre-Retirement (TTR) Pension)
  - First Sentier Target Return Income option with Daintree Capital Management and rename the option to Daintree Core Income.
- To remove all references to the T. Rowe Price Australian Equity option, which is no longer available to new investors.
- To update fees and costs for the Ausbil Australian Active Equity, Investors Mutual Australian Share, Platinum Asia and Platinum International options.
- To update fees and costs for the Ausbil TTR Australian Active Equity, Investors Mutual TTR Australian Share, Platinum TTR Asia and Platinum TTR International options.

# Update to SPDS dated 16 March 2024

## Section 4 - Risks of investing

Pages 2 – Remove 'First Sentier Target Return Income' option from the table in the 'Section 4 – Risks of investing' section.

# Updates to PDS dated 18 November 2023

# Section 5 – Fees and other costs

Pages 11 to 17 – The following information provides the updated 'Cost of product for 1 year' for the investment options outlined above:

#### Cost of product for 1 year

#### FirstChoice Wholesale Personal Super

Single-Manager Single-Sector Short duration fixed interest  Daintree Core Income \$350  Janus Henderson Diversified Credit \$365  Diversified fixed interest  Macquarie Dynamic Bond \$345  Australian fixed interest  Macquarie Australian Fixed Interest \$245  Australian share  Ausbil Australian Active Equity \$505  Investors Mutual Australian Share \$600  Martin Currie Australia Equity Income \$555  Australian share - small companies  Investors Mutual Future Leaders \$795  Longwave Australian Small Companies \$620  Global share - emerging markets  Platinum Asia \$820  Specialist share  Platinum International	Option name	Cost of product
Daintree Core Income \$350  Janus Henderson Diversified Credit \$365  Diversified fixed interest  Macquarie Dynamic Bond \$345  Australian fixed interest  Macquarie Australian Fixed Interest \$245  Australian share  Australian Active Equity \$505  Investors Mutual Australian Share \$600  Martin Currie Australia Equity Income \$555  Australian share - small companies  Investors Mutual Future Leaders \$795  Longwave Australian Small Companies \$620  Global share - emerging markets  Platinum Asia \$820  Specialist share	Single-Manager Single-Sector	
Janus Henderson Diversified Credit \$365  Diversified fixed interest  Macquarie Dynamic Bond \$345  Australian fixed interest  Macquarie Australian Fixed Interest \$245  Australian share  Australian Active Equity \$505  Investors Mutual Australian Share \$600  Martin Currie Australia Equity Income \$555  Australian share - small companies  Investors Mutual Future Leaders \$795  Longwave Australian Small Companies \$620  Global share - emerging markets  Platinum Asia \$820  Specialist share	Short duration fixed interest	
Diversified fixed interest  Macquarie Dynamic Bond \$345  Australian fixed interest  Macquarie Australian Fixed Interest \$245  Australian share  Ausbil Australian Active Equity \$505  Investors Mutual Australian Share \$600  Martin Currie Australia Equity Income \$555  Australian share - small companies  Investors Mutual Future Leaders \$795  Longwave Australian Small Companies \$620  Global share - emerging markets  Platinum Asia \$820  Specialist share	Daintree Core Income	\$350
Macquarie Dynamic Bond \$345  Australian fixed interest  Macquarie Australian Fixed Interest \$245  Australian share  Ausbil Australian Active Equity \$505  Investors Mutual Australian Share \$600  Martin Currie Australia Equity Income \$555  Australian share - small companies  Investors Mutual Future Leaders \$795  Longwave Australian Small Companies \$620  Global share - emerging markets  Platinum Asia \$820  Specialist share	Janus Henderson Diversified Credit	\$365
Australian fixed interest  Macquarie Australian Fixed Interest  Australian share  Ausbil Australian Active Equity  Investors Mutual Australian Share  Martin Currie Australia Equity Income  Martin Share - small companies  Investors Mutual Future Leaders  Longwave Australian Small Companies  Global share - emerging markets  Platinum Asia  \$820  Specialist share	Diversified fixed interest	
Macquarie Australian Fixed Interest \$245  Australian share  Ausbil Australian Active Equity \$505  Investors Mutual Australian Share \$600  Martin Currie Australia Equity Income \$555  Australian share - small companies  Investors Mutual Future Leaders \$795  Longwave Australian Small Companies \$620  Global share - emerging markets  Platinum Asia \$820  Specialist share	Macquarie Dynamic Bond	\$345
Australian share  Ausbil Australian Active Equity \$505  Investors Mutual Australian Share \$600  Martin Currie Australia Equity Income \$555  Australian share - small companies  Investors Mutual Future Leaders \$795  Longwave Australian Small Companies \$620  Global share - emerging markets  Platinum Asia \$820  Specialist share	Australian fixed interest	
Ausbil Australian Active Equity \$505 Investors Mutual Australian Share \$600 Martin Currie Australia Equity Income \$555  Australian share - small companies Investors Mutual Future Leaders \$795 Longwave Australian Small Companies \$620  Global share - emerging markets Platinum Asia \$820  Specialist share	Macquarie Australian Fixed Interest	\$245
Investors Mutual Australian Share \$600  Martin Currie Australia Equity Income \$555  Australian share - small companies  Investors Mutual Future Leaders \$795  Longwave Australian Small Companies \$620  Global share - emerging markets  Platinum Asia \$820  Specialist share	Australian share	
Martin Currie Australia Equity Income \$555  Australian share – small companies  Investors Mutual Future Leaders \$795  Longwave Australian Small Companies \$620  Global share – emerging markets  Platinum Asia \$820  Specialist share	Ausbil Australian Active Equity	\$505
Australian share – small companies Investors Mutual Future Leaders \$795 Longwave Australian Small Companies \$620 Global share – emerging markets Platinum Asia \$820 Specialist share	Investors Mutual Australian Share	\$600
Investors Mutual Future Leaders \$795 Longwave Australian Small Companies \$620 Global share – emerging markets Platinum Asia \$820 Specialist share	Martin Currie Australia Equity Income	\$555
Longwave Australian Small Companies \$620  Global share – emerging markets  Platinum Asia \$820  Specialist share	Australian share – small companies	
Global share – emerging markets Platinum Asia \$820  Specialist share	Investors Mutual Future Leaders	\$795
Platinum Asia \$820  Specialist share	Longwave Australian Small Companies	\$620
Specialist share	Global share – emerging markets	
	Platinum Asia	\$820
Platinum International \$860	Specialist share	
	Platinum International	\$860

#### FirstChoice Wholesale Retirement Pension

Option name	Cost of product
Single-Manager Single-Sector	
Short duration fixed interest	
Daintree Core Income	\$350
Janus Henderson Diversified Credit	\$365
Diversified fixed interest	
Macquarie Dynamic Bond	\$345
Australian fixed interest	
Macquarie Australian Fixed Interest	\$245
Australian share	
Ausbil Australian Active Equity	\$495
Investors Mutual Australian Share	\$595
Martin Currie Australia Equity Income	\$545
Australian share - small companies	
Investors Mutual Future Leaders	\$805
Longwave Australian Small Companies	\$620
Global share – emerging markets	
Platinum Asia	\$830
Specialist share	
Platinum International	\$860

#### FirstChoice Wholesale Pre-Retirement Pension

Option name	Cost of product
Single-Manager Single-Sector	
Short duration fixed interest	
Janus Henderson TTR Diversified Credit	\$365
Diversified fixed interest	
Macquarie TTR Dynamic Bond	\$345
Australian fixed interest	
Macquarie TTR Australian Fixed Interest	\$250
Australian share	
Ausbil TTR Australian Active Equity	\$500
Investors Mutual TTR Australian Share	\$605
Martin Currie TTR Australia Equity Income	\$560
Global share – emerging markets	
Platinum TTR Asia	\$830
Specialist share	
Platinum TTR International	\$860

# Pages 18 to 31 – The following information provides the updated 'Fees and costs' for the investment options outlined above:

#### Additional explanation of fees and costs

#### Fees and costs - FirstChoice Wholesale Personal Super

Option name	Total administratio and investment fee and costs (p.a.)	on Administration es = fees and costs + (p.a.)	Investment fees + Performance and costs (p.a.) <sup>2</sup> fee (p.a.) <sup>1</sup>	Buy/sell spread (%)6
Single-Manager Single-Sector				
Short duration fixed interest				
Daintree Core Income	0.70% <sup>5, 8, 9</sup>	0.20%	0.50% <sup>5,8</sup>	0.15
Janus Henderson Diversified Credit	0.73%5	0.20%	0.53%5	0.15
Diversified fixed interest				
Macquarie Dynamic Bond	0.69%5,8	0.20%	0.49% <sup>5,8</sup>	0.20
Australian fixed interest				
Macquarie Australian Fixed Interest	0.49%5	0.20%	0.29%5	0.10
Australian share				
Ausbil Australian Active Equity	1.01%10	0.20%	0.81%10	0.15
Investors Mutual Australian Share	1.20%10	0.20%	1.00%10	0.20
Martin Currie Australia Equity Income	1.11% <sup>5, 10</sup>	0.20%	0.91% <sup>5, 10</sup>	0.05
Australian share - small companies				
Investors Mutual Future Leaders	1.34%5	0.20%	1.14% <sup>5</sup>	0.20
Longwave Australian Small Companies	1.24% <sup>5, 10</sup>	0.20%	1.04% <sup>5, 10</sup>	0.20
Global share – emerging markets				
Platinum Asia	1.62%10	0.20%	1.42%10	0.15
Specialist share				
Platinum International	1.67%10	0.20%	1.47% <sup>10</sup>	0.10

#### Fees and costs - FirstChoice Wholesale Retirement Pension

	Total administration	A duniniatuation		
Option name		Administration s = fees and costs + (p.a.)	Investment fees + Performance and costs (p.a.) <sup>2</sup> fee (p.a.) <sup>1</sup>	Buy/sell spread (%)6
Single-Manager Single-Sector				
Short duration fixed interest				
Daintree Core Income	0.70% <sup>5, 8, 9</sup>	0.20%	0.50% <sup>5,8</sup>	0.15
Janus Henderson Diversified Credit	0.73%5	0.20%	0.53%5	0.15
Diversified fixed interest				
Macquarie Dynamic Bond	0.69% <sup>5,8</sup>	0.20%	0.49% <sup>5,8</sup>	0.20
Australian fixed interest				
Macquarie Australian Fixed Interest	0.49%5	0.20%	0.29%5	0.10
Australian share				
Ausbil Australian Active Equity	0.99%10	0.20%	0.79%10	0.15
Investors Mutual Australian Share	1.19% <sup>5,10</sup>	0.20%	0.99%10	0.20
Martin Currie Australia Equity Income	1.09% <sup>5,10</sup>	0.20%	0.89%9,10	0.05
Australian share - small companies				
Investors Mutual Future Leaders	1.34% <sup>5</sup>	0.20%	1.14% <sup>5</sup>	0.20
Longwave Australian Small Companies	1.24% <sup>5,10</sup>	0.20%	1.04% <sup>5, 10</sup>	0.20
Global share – emerging markets				
Platinum Asia	1.63%10	0.20%	1.43%10	0.15
Specialist share				
Platinum International	1.67% <sup>10</sup>	0.20%	1.47% <sup>10</sup>	0.10

<sup>8</sup> The investment fees and costs for this option will increase effective from 1 August 2024.

<sup>9</sup> The performance fee for this option was removed effective 1 June 2024.

 $<sup>10\,</sup>$  The investment fees and costs for this option will decrease effective from 1 July 2024.

#### Fees and costs - FirstChoice Wholesale Pre-Retirement Pension

Option name	Total administration and investment fees and costs (p.a.)	Administration = fees and costs + (p.a.)	Investment fees + Performance and costs (p.a.) <sup>2</sup> fee (p.a.) <sup>1</sup>	Buy/sell spread (%) <sup>5</sup>
Single-Manager Single-Sector	,	,		. , ,
Short duration fixed interest				
Janus Henderson TTR Diversified Credit	0.73%6	0.20%	0.53%6	0.15
Diversified fixed interest				
Macquarie TTR Dynamic Bond	0.69% <sup>6,8</sup>	0.20%	0.49% <sup>6,8</sup>	0.20
Australian fixed interest				
Macquarie TTR Australian Fixed Interest	0.50%6	0.20%	0.30%6	0.10
Australian share				
Ausbil TTR Australian Active Equity	1.00%9	0.20%	0.80%9	0.15
Investors Mutual TTR Australian Share	1.21%9	0.20%	1.01%9	0.20
Martin Currie TTR Australia Equity Income	1.12% <sup>6,8</sup>	0.20%	0.92% <sup>6,8</sup>	0.05
Global share – emerging markets				
Platinum TTR Asia	1.63%9	0.20%	1.43%9	0.15
Specialist share				
Platinum TTR International	1.67%9	0.20%	1.47%9	0.10

<sup>8</sup> The investment fees and costs for this option will increase effective from 1 August 2024.

# Pages 36 to 49 – The following information provides the updated 'Transaction costs' for the investment options outlined above:

#### Transaction costs - FirstChoice Wholesale Personal Super

Option name	(A) Gross transaction costs (p.a.) <sup>3</sup>	(B) Costs recovered (p.a.)	(C) Net transaction costs (p.a.) <sup>3</sup> (C=A-B)
Single-Manager Single-Sector			
Short duration fixed interest			
Daintree Core Income <sup>1</sup>	0.03%	0.03%	0.00%
Janus Henderson Diversified Credit <sup>1</sup>	0.06%	0.06%	0.00%
Diversified fixed interest			
Macquarie Dynamic Bond <sup>1</sup>	0.06%	0.06%	0.00%
Australian fixed interest			
Macquarie Australian Fixed Interest <sup>1</sup>	0.04%	0.04%	0.00%
Australian share			
Ausbil Australian Active Equity	0.03%	0.03%	0.00%
Investors Mutual Australian Share	0.05%	0.05%	0.00%
Martin Currie Australia Equity Income <sup>1</sup>	0.02%	0.02%	0.00%
Australian share – small companies			
Investors Mutual Future Leaders <sup>1</sup>	0.29%	0.04%	0.25%
Longwave Australian Small Companies <sup>1</sup>	0.07%	0.07%	0.00%
Global share – emerging markets			
Platinum Asia	0.08%	0.06%	0.02%
Specialist share			
Platinum International	0.08%	0.03%	0.05%

<sup>9</sup> The investment fees and costs for this option will decrease effective from 1 July 2024.

#### Transaction costs - FirstChoice Wholesale Retirement Pension

Option name	(A) Gross transaction costs (p.a.) <sup>3</sup>	(B) Costs recovered (p.a.)	(C) Net transaction costs (p.a.) <sup>3</sup> (C=A-B)
Single-Manager Single-Sector			
Short duration fixed interest			
Daintree Core Income <sup>1</sup>	0.05%	0.05%	0.00%
Janus Henderson Diversified Credit <sup>1</sup>	0.07%	0.07%	0.00%
Diversified fixed interest			
Macquarie Dynamic Bond <sup>1</sup>	0.08%	0.08%	0.00%
Australian fixed interest			
Macquarie Australian Fixed Interest <sup>1</sup>	0.05%	0.05%	0.00%
Australian share			
Ausbil Australian Active Equity	0.03%	0.03%	0.00%
Investors Mutual Australian Share	0.06%	0.06%	0.00%
Martin Currie Australia Equity Income <sup>1</sup>	0.03%	0.03%	0.00%
Australian share - small companies			
Investors Mutual Future Leaders <sup>1</sup>	0.31%	0.04%	0.27%
Longwave Australian Small Companies <sup>1</sup>	0.09%	0.09%	0.00%
Global share – emerging markets			
Platinum Asia	0.11%	0.08%	0.03%
Specialist share			
Platinum International	0.10%	0.05%	0.05%

#### Transaction costs - FirstChoice Wholesale Pre-Retirement Pension

Option name	(A) Gross transaction costs (p.a.) <sup>3</sup>	(B) Costs recovered (p.a.)	(C) Net transaction costs (p.a.) <sup>3</sup> (C=A-B)
Single-Manager Single-Sector		, ,	. , , , ,
Short duration fixed interest			
Janus Henderson TTR Diversified Credit <sup>1</sup>	0.29%	0.29%	0.00%
Diversified fixed interest			
Macquarie TTR Dynamic Bond <sup>1</sup>	0.52%	0.52%	0.00%
Australian fixed interest			
Macquarie TTR Australian Fixed Interest <sup>1</sup>	0.14%	0.14%	0.00%
Australian share			
Ausbil TTR Australian Active Equity	0.19%	0.19%	0.00%
Investors Mutual TTR Australian Share	0.09%	0.09%	0.00%
Martin Currie TTR Australia Equity Income <sup>1</sup>	0.04%	0.04%	0.00%
Global share – emerging markets			
Platinum TTR Asia	0.16%	0.13%	0.03%
Specialist share			
Platinum TTR International	0.10%	0.05%	0.05%

The PDS is otherwise unchanged. The information contained in this SPDS is general information only and does not take into account your individual objectives, financial or taxation situation or needs. You should read the SPDS carefully (together with the PDS) and assess whether the information is appropriate for you and consider talking to a financial adviser before making an investment decision. 30046/FS8305/0624



# Supplementary Product Disclosure Statement

#### 16 March 2024

This document is a Supplementary Product Disclosure Statement (SPDS) issued by Avanteos Investments Limited ABN 20 096 259 979 AFSL 245531 (AIL), as Trustee for Colonial First State FirstChoice Superannuation Trust ABN 26 458 298 557.

This SPDS supplements the FirstChoice Wholesale Personal Super and Pension Product Disclosure Statement, Issue No 2023/2 dated 18 November 2023 (PDS).

This SPDS must be read together with the above PDS.

The PDS is available free of charge:

- on our website <u>cfs.com.au</u>, or
- by calling Investor Services on 13 13 36.

Unless otherwise specified, terms used and defined in the PDS have the same meaning in this SPDS.

## Purpose of this SPDS:

- To update information about CFS's Privacy Policy
- To add three new investment options in FirstChoice Wholesale Personal Super, FirstChoice Wholesale Retirement Pension and FirstChoice Wholesale Pre-Retirement Pension:
  - Drummond Dynamic Plus
  - Infinity Core Australian Equity
  - Infinity SMID Australian Equity
- To update information about 'Other operating expenses and abnormal costs'.

#### Product Disclosure Statement

# Update information about CFS's Privacy Policy

The following information replaces that found on the inside front cover of the PDS under the 'Privacy' section.

#### Privacy

Your personal information is important to us.

The CFS Privacy Policy may be accessed at <a href="mailto:cfs.com.au/privacy">cfs.com.au/privacy</a>. Our Privacy Policy outlines how we manage personal information and covers:

- information we collect
- how we use your information
- who we exchange information with
- keeping your information secure
- accessing, updating and correcting your information
- making a privacy complaint.

You should read this information when you apply to make an investment in our products and also when you transact with us. We regularly update this information, so it's important to check the most up-to-date Privacy Policy available online at <a href="mailto:cfs.com.au/privacy">cfs.com.au/privacy</a>. You can also obtain a copy of that information, free of charge, by calling us on 13 13 36.

If you do not want to receive any direct marketing information, including telemarketing, please call us on 13 13 36 to opt out. You may also opt out of direct marketing by updating your communication preferences online, or click the 'unsubscribe' option on any marketing communications from us.

You consent to how we deal with the collection, use and disclosure of your personal information when you apply to make an investment in or otherwise transact on the products available. This consent continues to operate even though your relationship with us may come to an end, in order for us to comply with our data retention obligations.

# Add three new investment options

#### Section 4 - Risks of investing

The following table replaces that found on page 8 in the PDS under 'Additional disclosure required for hedge funds and other complex options'

Option name
Antipodes Global
Aspect Absolute Return
Aspect Diversified Futures
Brandywine Global Income Optimiser
CFS Alternatives
Drummond Dynamic Plus
First Sentier Target Return Income
Perpetual Share-Plus Long-Short
Platinum Asia
Platinum International
PM Capital Enhanced Yield
PM Capital Global Companies
Sage Capital Equity Plus

#### Section 5 – Fees and other costs

#### Cost of product for 1 year

The following information is in addition to that found in the 'Cost of product for 1 year' section on pages 12 to 17.

#### FirstChoice Wholesale Personal Super

Option name	Cost of product
Diversified Real Return	
Drummond Dynamic Plus	\$530
Australian Share	
Infinity Core Australian Equity	\$445
Australian Share – Small Companies	
Infinity SMID Australian Equity	\$560

#### FirstChoice Wholesale Retirement Pension

Option name	Cost of product
Diversified Real Return	
Drummond Dynamic Plus	\$530
Australian Share	
Infinity Core Australian Equity	\$445
Australian Share – Small Companies	
Infinity SMID Australian Equity	\$560

#### FirstChoice Wholesale Pre-Retirement Pension

Option name	Cost of product
Diversified Real Return	
Drummond TTR Dynamic Plus	\$530
Australian Share	
Infinity TTR Core Australian Equity	\$445
Australian Share – Small Companies	
Infinity TTR SMID Australian Equity	\$560

#### Additional explanation of fees and costs

The following information is in addition to that found in the 'Fees and costs' section in the PDS.

#### FirstChoice Wholesale Personal Super

Pages 19 to 21 – the following investment options have been added:

Option name	Total administration = and investment fees and costs (p.a.)	Administration + fees and costs (p.a.)	Investment fees + and costs (p.a.)²	Performance fee (p.a.)¹	Buy/sell spread (%) <sup>6</sup>
Diversified Real Return			-		
Drummond Dynamic Plus	1.05%5	0.20%	0.85%5		0.20
Australian Share					
Infinity Core Australian Equity	0.89%5	0.20%	0.69%5		0.20
Australian Share – Small Companies					
Infinity SMID Australian Equity	1.07%1,5	0.20%	0.87%5	0.00%1,5	0.20

#### FirstChoice Wholesale Retirement Pension

Pages 24 to 26 – the following investment options have been added:

Option name	Total administration = and investment fees and costs (p.a.)	Administration + fees and costs (p.a.)	Investment fees + and costs (p.a.) <sup>2</sup>	Performance fee (p.a.) <sup>1</sup>	Buy/sell spread (%) <sup>6</sup>
Diversified Real Return					
Drummond Dynamic Plus	1.05%5	0.20%	0.85%⁵		0.20
Australian Share					
Infinity Core Australian Equity	0.89%5	0.20%	0.69%5		0.20
Australian Share – Small Companies					
Infinity SMID Australian Equity	1.07% <sup>1,5</sup>	0.20%	0.87%5	$0.00\%^{1,5}$	0.20

#### FirstChoice Wholesale Pre-Retirement Pension

Pages 29 and 30 – the following investment options have been added:

Option name	Total administration = and investment fees and costs (p.a.)	Administration + fees and costs (p.a.)	Investment fees + and costs (p.a.) <sup>2</sup>	Performance fee (p.a.) <sup>1</sup>	Buy/sell spread (%) <sup>5</sup>
Diversified Real Return					
Drummond TTR Dynamic Plus	1.05%6	0.20%	0.85%6		0.20
Australian Share					
Infinity TTR Core Australian Equity	0.89%6	0.20%	0.69%6		0.20
Australian Share – Small Companies					
Infinity TTR SMID Australian Equity	1.07%1,6	0.20%	0.87%6	$0.00\%^{1,6}$	0.20

The following information is in addition to that found in the 'Transaction costs' section in the PDS.

#### FirstChoice Wholesale Personal Super

Pages 37 and 39 - the following investment options have been added:

	(A)	(B)	(C)
Option name	Gross transaction costs (p.a.) <sup>3</sup>	Costs recovered (p.a.)	Net transaction costs (p.a.) <sup>3</sup> (C=A-B)
Diversified Real Return			
Drummond Dynamic Plus <sup>1</sup>	0.09%	0.08%	0.01%
Australian Share			
Infinity Core Australian Equity <sup>1</sup>	0.20%	0.20%	0.00%
Australian Share – Small Companies			
Infinity SMID Australian Equity <sup>1</sup>	0.25%	0.20%	0.05%

#### FirstChoice Wholesale Retirement Pension

Pages 42 to 44 - the following investment options have been added:

	(A)	(B)	(C)
Option name	Gross transaction costs (p.a.) <sup>3</sup>	Costs recovered (p.a.)	Net transaction costs (p.a.) <sup>3</sup> (C=A-B)
Diversified Real Return			
Drummond Dynamic Plus¹	0.09%	0.08%	0.01%
Australian Share			
Infinity Core Australian Equity <sup>1</sup>	0.20%	0.20%	0.00%
Australian Share – Small Companies			
Infinity SMID Australian Equity <sup>1</sup>	0.25%	0.20%	0.05%

#### FirstChoice Wholesale Pre-Retirement Pension

Pages 47 and 48 - the following investment options have been added:

	(A)	(B)	(C)
Option name	Gross transaction costs (p.a.) <sup>3</sup>	Costs recovered (p.a.)	Net transaction costs (p.a.) <sup>3</sup> (C=A-B)
Diversified Real Return			
Drummond TTR Dynamic Plus <sup>1</sup>	0.09%	0.08%	0.01%
Australian Share			
Infinity TTR Core Australian Equity <sup>1</sup>	0.20%	0.20%	0.00%
Australian Share – Small Companies			
Infinity TTR SMID Australian Equity <sup>1</sup>	0.25%	0.20%	0.05%

# Update information about 'Other operating expenses and abnormal costs'

The following information replaces the 'Other operating expenses and abnormal costs' section on page 50 in the PDS:

#### Cost and expenses relating to the Fund

Subject to superannuation law, the trustee has the discretion to recover the ongoing operating costs and expenses that relate to the Fund out of the assets of the Fund. The trust deed does not place any limit on the amount of these costs that can be paid out of the Fund. Where the recovered expenses affect your account, they are reflected in the fees and costs shown.

The PDS is otherwise unchanged. The information contained in this SPDS is general information only and does not take into account your individual objectives, financial or taxation situation or needs. You should read the SPDS carefully (together with the PDS) and assess whether the information is appropriate for you and consider talking to a financial adviser before making an investment decision. 29891/FS8275/0324




# Personal Super and Pension

## Product Disclosure Statement

#### Issue No 2023/2, dated 18 November 2023

Colonial First State FirstChoice Wholesale Personal Super USI FSF0511AU Colonial First State FirstChoice Wholesale Pension USI FSF0510AU

FirstChoice Wholesale Personal Super and FirstChoice Wholesale Pension are offered from the Colonial First State FirstChoice Superannuation Trust ABN 26 458 298 557 by Avanteos Investments Limited ABN 20 096 259 979 AFSL 245531



Contents	
1 About Colonial First State	1
2 Benefits of investing with FirstChoice Wholesale	1
3 How super and pensions work	2
4 Risks	5
5 Fees and other costs	9
6 Taxation	53
7 Insurance in FirstChoice Wholesale Personal Super	55
8 How to open an account, cooling-off period, financial advice and complaints	56

#### Trustee contact details

Avanteos Investments Limited GPO Box 3956 Sydney NSW 2001

Telephone 13 13 36

Email contactus@cfs.com.au

This document is the Product Disclosure Statement (PDS) for FirstChoice Wholesale Personal Super and Pension. The PDS also includes references to the following documents which contain statements and information incorporated by reference and which are taken to be included in the PDS:

- FirstChoice Investment Options Menu
- Reference Guide FirstChoice Wholesale Personal Super and Pension
- FirstChoice Wholesale Personal Super Insurance booklet
- Reference Guide Complex Funds
- Reference Guide FirstChoice Managed Accounts
- Thrive+ Sustainable Investment Charter.

A reference to 'the PDS' includes a reference to all of these documents. You should assess whether the product is appropriate for you and speak to your financial adviser before making a decision to invest in the product. You should also read the PDS and all statements and information incorporated by reference into the PDS before making a decision about the product. You can obtain a copy of that information, free of charge, by calling us on 13 13 36, visiting our website at cfs.com.au/fcwps, or from your financial adviser.

You should regularly review how the superannuation and taxation laws affect you with your financial adviser.

If any part of the PDS (such as a term or condition) is invalid or unenforceable under the law, it is excluded so that it does not in any way affect the validity or enforceability of the remaining parts.

FirstChoice Wholesale Personal Super and FirstChoice Wholesale Pension ('the funds') are offered through the Colonial First State FirstChoice Superannuation Trust ABN 26 458 298 557 ('FirstChoice Trust'). The FirstChoice Trust is a public offer superannuation fund which offers personal super, employer super and pension products.

The FirstChoice Trust is a resident, regulated superannuation fund within the meaning of the *Superannuation Industry (Supervision) Act 1993* and is not subject to a direction not to accept contributions.

This PDS is issued by Avanteos Investments Limited ('AIL', 'the trustee', 'we', 'our' or 'us'), the trustee of the FirstChoice Trust. Colonial First State Investments Limited ABN 98 002 348 352 AFSL 232468 (CFSIL) is the responsible entity of the underlying managed investment schemes into which the FirstChoice Wholesale product (both super and pension) invest.

Colonial First State (CFS) refers to Superannuation and Investments HoldCo Pty Limited ABN 64 644 660 882 and its subsidiaries which include AIL and CFSIL. CFS is majority owned by an affiliate of Kohlberg Kravis Roberts & Co. L.P. (KKR), with the Commonwealth Bank of Australia ABN 48 123 123 124 AFSL 234945 (CBA) holding a significant minority interest.

The insurance provider is AIA Australia Limited ABN 79 004 837 861 AFSL 230043 (AIA Australia, the 'Insurer'). AIA Australia is part of the AIA Group. The insurance cover is provided under policies issued to the trustee. AIA Australia is not part of the CFS group of companies. CFS and its subsidiaries, CFSIL and AIL, do not guarantee the obligations or performance of AIA Australia or the products it offers. The investment performance and the repayment of capital of AIL products is not guaranteed. Investments in the funds are subject to investment risk, including loss of income and capital invested.

#### **Privacy**

Your personal information is important to us. The CFS Privacy Policy may be accessed at www.cfs.com.au/privacy

Information about how we collect, use, exchange and protect your personal information is also set out in the Reference Guide – FirstChoice Wholesale Personal Super and Pension. Our Privacy Policy outlines how we do this and covers:

- · information we collect
- how we use your information
- · who we exchange information with
- · keeping your information secure
- · accessing, updating and correcting your information
- making a privacy complaint.

You should read this information when you apply to make an investment in our products and also when you transact with us. We regularly update this information, so it's important to check the most up-to-date Privacy Policy available online.

If you do not want to receive any direct marketing information, including telemarketing, please call us on 13 13 36 to opt out.

You consent and agree to how we deal with the collection, use and disclosure of your personal information as set out in the current Reference Guide — FirstChoice Wholesale Personal Super and Pension when you apply to make an investment in or otherwise transact on the products available. This consent continues to operate even though your relationship with us may come to an end.

The issue of this PDS is authorised solely by AIL. Apart from AIL, no other CFS entities are responsible for any statement or information contained within the PDS relating to the funds.

The trustee may change any of the terms and conditions contained or referred to in the PDS, subject to compliance with the Trust Deed and laws and, where a change is material, the trustee will notify you in writing within the timeframes provided for in the relevant legislation.

Information contained in this PDS which is not materially adverse information is subject to change from time to time and may be updated via our website and can be found at any time by visiting www.cfs.com.au/product-updates. A paper or electronic copy of any updated information is available free of charge on request by contacting us on 13 13 36.

An interest in the funds cannot be issued to you unless you complete the application form attached to or accompanied by either a paper or an electronic copy of the PDS. The trustee of the funds is not bound to accept an application.

The offer made in this PDS is available only to persons who are receiving the PDS within Australia and accepting the offer within Australia. It does not constitute an offer in any other country or jurisdiction including the European Union. Accordingly the applicant must have an Australian residential address at the point of opening an account.

You should note that unless an investment option is suspended, restricted or unavailable you may withdraw from an investment option in accordance with our normal processes.

The investment managers of the investment options available for investment through the funds have given, and not withdrawn, their consent to be included in the PDS in the form and context in which they are included. The investment managers are acting as investment managers only for the relevant options. They are not issuing, selling, guaranteeing, underwriting or performing any other function in relation to the options.

CFSIL reserves the right to outsource any or all of its investment management functions, including to related parties, without notice to investors.

Taxation considerations are general and based on present taxation laws, rulings and their interpretation as at 18 November 2023. You should seek professional tax advice on your situation before making any decision based on this information.

AIL is also not a registered tax (financial) adviser under the *Tax Agent Services Act 2009* and you should seek tax advice from a registered tax agent or a registered tax (financial) adviser if you intend to rely on this information to satisfy the liabilities or obligations or claim entitlements that arise, or could arise, under a taxation law.

The information provided in this PDS is general information only and does not take account of your objectives, personal financial or taxation situation or needs. Because of this, before acting on the information, you should consider its appropriateness having regard to these factors. You should consider obtaining financial advice relevant to your personal circumstances before investing. You should also consider the PDS before making any decision to acquire, or continue to hold, an interest in either of the funds.

All monetary amounts referred to in the PDS are, unless specifically identified to the contrary, references to Australian dollars.

 $First Choice \ and \ First Net \ are \ trademarks \ of \ Colonial \ First \ State \ Investments \ Limited.$ 

The Target Market Determinations (TMD) for our financial products can be found at www.cfs.com.au/tmd and include a description of who the financial product is appropriate for.

#### 1 About Colonial First State

At Colonial First State, we've been helping Australians with their investment needs since 1988.

We're one of Australia's leading financial services organisations that provides investment, superannuation and pension products to individual, corporate and superannuation fund investors. Our investment management expertise spans Australian and global shares, property, fixed interest and credit, cash and infrastructure.

Our business has been built on people who exercise good judgement and are acknowledged as leaders in their respective fields of expertise. We've succeeded by doing the small things well, and we're absolutely dedicated to the financial wellbeing of our investors.

Colonial First State's consistent, disciplined approach to investing has been recognised by many awards within the investment management industry.

For further information about Colonial First State, please refer to the 'About Us' section on cfs.com.au

# **2** Benefits of investing with FirstChoice Wholesale

FirstChoice Wholesale is designed to help you achieve your super and retirement goals. FirstChoice Wholesale provides you with exceptional value, service and choice.

#### **Value**

We are committed to providing you with a competitively priced product that gives you value for money. We seek to provide a great platform for a competitive price.

#### Service

Our brand is synonymous with service excellence. You will receive fast and personal service.

#### **Product options**

Depending on your lifestage, you can choose to have a superannuation account, pre-retirement pension (commonly referred to as a transition to retirement pension), or account based pension. Refer to section 3 'How super and pensions work', for more information.

#### **Investment options**

You can access more than 180 investment options from over 70 well-respected Australian and international investment managers (except for pre-retirement pension members who have access to a limited investment menu of over 130 investment options).

These options include specialist boutique investment managers, across different asset classes such as shares, fixed interest, property, term deposits and cash, giving you real choice and diversity so that you can tailor an investment portfolio to meet your needs. You can choose one option or a combination of different options, and transfer your money between investment options at any time.

You can choose from:

- multi-manager portfolios that are pre-mixed for you
- single manager options allowing you to tailor-make your portfolio
- a range of FirstChoice Managed Accounts within our FirstChoice Managed Accounts service, if you have an adviser.

FirstChoice Managed Accounts are tailored investment portfolios managed by us in consultation with an appointed portfolio consultant, your adviser's dealer group or licensee. Once you select to invest in a FirstChoice Managed Account, your portfolio will be regularly reviewed for you. For more details, you should consult with your financial adviser or refer to the Reference Guide – FirstChoice Managed Accounts.

**Warning:** Before choosing an investment option or a range of investment options in which to invest, you should consider the likely investment return of each option, the risk of investing in any or all of those options and your investment timeframe.

When you are invested in FirstChoice Wholesale, your money is combined with other investors' money in FirstChoice Wholesale. Each option invests in an underlying 'pool' which is managed according to the option's objectives. Each option has a different level of risk and potential level of returns.

#### Personal customer service every time

We understand that our success depends on our ability to provide you with great service – every time. We have some of the most dedicated and highly trained people in the market, and we constantly aim for exceptional service.

#### FirstNet makes it easy

You can access up-to-date information on your investments at any time via FirstNet.

#### FirstNet e-Post

e-Post is the fast and secure way to submit original forms and requests via FirstNet, our secure online service. You no longer need to post the originals, saving you time and effort. You will receive an instant email confirmation when you submit your request and a reference number.

#### Receive informative material

As a member in FirstChoice Wholesale, you can look forward to receiving:

- iQ magazine
- · annual statements
- confirmation letters.

#### **Minimums**

FirstChoice Wholesale Personal Super	FirstChoice Wholesale Pension
No minimum	\$20,000 <sup>1</sup>
\$1,500	Not applicable <sup>3</sup>
No minimum	Not applicable
\$100 per month <sup>1</sup>	Not applicable
No minimum	No minimum
No minimum²	No minimum <sup>2</sup>
	Personal Super  No minimum \$1,500  No minimum \$100 per month <sup>1</sup> No minimum

# Insurance for FirstChoice Wholesale Personal Super

You can choose from:

- · Death only cover
- · Death and Total and Permanent Disablement (TPD) cover
- · Salary Continuance Insurance (SCI) cover.

You should refer to section 7 'Insurance in FirstChoice Wholesale Personal Super' for more information.

# Transfers between FirstChoice Wholesale Super and Pension products

FirstChoice Wholesale Personal Super and FirstChoice Wholesale Pension are offered from the same FirstChoice Trust. This may allow us to offer you a refund of buy/ sell spreads where you transfer between like-for-like investment options, between these FirstChoice products.

For more information, refer to section 3 'How super and pensions work'.

#### **Estate planning**

Estate planning is important as it provides you with more certainty about who will receive your death benefit when you die.

In the event of your death, a death benefit will become payable from the super fund either to:

- your dependants or your legal personal representative nominated on your valid 'Non-lapsing death benefit nomination' form, or
- your reversionary beneficiary (pension accounts only)
   the pension continues to be paid to this person after your death, or
- in any other case, your legal personal representative, to be distributed in accordance with your Will or the laws of intestacy.

You should read the Investment Options Menu and all the statements and information incorporated by reference in the Reference Guide – FirstChoice Wholesale Personal Super and Pension, available online at cfs.com.au/fcwps or by calling 13 13 36. The material relating to investments may change between the time you read the PDS and the day you sign the application form.

#### 3 How super and pensions work

#### What is super?

Super is a long-term form of savings which is designed to be paid to you when you retire. For most people, your employer will contribute to your super.

The Federal Government provides a number of tax concessions to super making it a tax-effective way to save for your retirement. These include generally applying a 15% tax rate to concessional contributions and taxing earnings at a maximum of 15%. Additionally, your super benefits can generally be paid to you tax free after age 60. Refer to section 6 'Taxation', for more information.

#### **Contributing to your super**

If you are an employee, your employer is generally required to contribute a percentage of your ordinary time earnings (earnings for your ordinary hours of work) to a super fund for you. In addition to the contributions made by your employer, you can contribute to your super fund for yourself (or your spouse can do so on your behalf).

There are different types of contributions that can be made to your super fund. The main types of contributions are:

- Compulsory employer contributions these are contributions an employer is required to make on your behalf by law. They include Superannuation Guarantee contributions and contributions required under an industrial award.
- Voluntary employer contributions these are contributions an employer makes on your behalf in excess of any compulsory contributions. They include salary sacrifice contributions, where you negotiate to give up some of your pre-tax salary in return for additional employer contributions.
- Personal contributions these are contributions that you make for yourself. Depending on your circumstances, you may be entitled to claim a tax deduction for the amount of the contribution, or you may be entitled to a Government co-contribution.
- Spouse contributions these are contributions that you make for your spouse.
- Other third party contributions these are contributions made by a third party, other than an employer or your spouse.

The Federal Government applies caps to the different types of contributions. Contributions made in excess of these caps may be subject to significant additional tax up to the top marginal tax rate (plus applicable levies). Refer to section 6 'Taxation', for more information.

#### Consolidating your super

You may have super accounts in other funds. Consolidating your accounts will help you keep track of your super balance more easily and may mean you pay less fees.

It's important to consider whether you'll lose any existing insurance cover after consolidating your super funds and whether your remaining cover is sufficient.

You can consolidate super accounts through the myGov website www.my.gov.au.

<sup>1</sup> We may accept amounts less than the minimum, at our discretion.

<sup>2</sup> Subject to minimum account balance requirements and normal conditions of release. For those account based pensions that are pre-retirement pensions, some conditions apply to withdrawals. Refer to the Reference Guide – FirstChoice Wholesale Personal Super and Pension for further details.

<sup>3</sup> We have the discretion to close your account once it falls below \$3,000 or if your pension payment is more than your account balance.

You may have more than one super account in our FirstChoice product range which includes, FirstChoice Employer Super and FirstChoice Wholesale Personal Super. If you hold multiple accounts, we will inform you in writing and you can choose to consolidate your accounts if you wish. We may use your TFN to help identify if you have more than one super account.

If you have a financial adviser, we recommend that you speak with them about whether consolidating is the best option for your situation.

#### **Accessing your super**

Generally, you can't fully access your super until after you reach your preservation age and retire.

Your preservation age is set by the Federal Government. If you were born before 1 July 1960, your preservation age is 55. If you were born later, your preservation age is between ages 56 and 60 depending on your date of birth. To find out your preservation age, go to www.ato.gov.au

Once you have full access to your super, you can commence an account based pension to allow you to use your super money as an income stream, as well as make lump sum withdrawals.

Alternatively, if you have reached your preservation age, you can commence a pre-retirement pension (without needing to meet any other requirements such as retiring).

Other ways in which you may be able to access your super (conditions of release) include:

- reaching preservation age and ceasing gainful employment (at any time) and having no intention of being gainfully employed for 10 or more hours per week in the future
- ceasing gainful employment after reaching age 60
- reaching age 65
- financial hardship
- · compassionate grounds
- · permanent incapacity
- a terminal medical condition
- death
- · temporary incapacity
- eligible withdrawals under the First Home Super Saver Scheme
- departing Australia superannuation payment (for former temporary residents only).

#### How your super is valued

FirstChoice Wholesale Personal Super is an accumulation super product which is designed to help you accumulate and grow your savings for your retirement.

You'll have an account balance which changes over time (for example due to contributions received, net investment returns, and fund costs). When a contribution is made to your account, it will be used to purchase units in your chosen investment options. For example, if you make a contribution of \$100 and the entry unit price for your chosen option is \$1.00, you'll will receive 100 units.

The value of your units will fluctuate due to the receipt of investment income and changes in the value of the underlying assets held in each option (except for FirstRate options, where the number of units change as a result of the

payment of interest). The unit price you receive will also be affected by other factors such as the payment of fees and costs, and taxes from either your account or the assets of your investment options in which you are invested.

Other costs that relate specifically to you, such as the payment of insurance premiums or adviser service fees, may also be deducted from your account via the withdrawal of units.

This means that your account balance can fluctuate on a daily basis depending on market movements, the costs of running the fund and any expenses that relate specifically to your account.

The following table provides a number of factors which may impact the value of your superannuation account.

## Things that may increase your super account balance

- Contributions, such as employer, personal and spouse contributions.
- · Rollovers from other funds.
- Increases in the unit price of an option due to the accrual of investment income and changes in the market value of the underlying assets.
- Family law payment splits received and spouse contribution splitting payments received.
- Co-contributions or low income super tax offset paid by the Government.

#### Things that may reduce your super account balance

- Tax (including tax levied on contributions and the fund's investment income).
- Decreases in the unit price of an investment option due to changes in the market value of the underlying assets.
- Benefit payments (lump sum and income stream payments).
- · Fund fees and charges.
- Insurance premiums or adviser service fees.
- Family law payment splits and spouse contribution splitting payments.

#### What is a pension?

A pension is a regular income stream achieved by drawing upon your superannuation once you have reached preservation age for pre-retirement pensions or met a relevant condition of release for account based pensions.

FirstChoice Wholesale Pension offers the payment of the following types of pensions:

- · a pre-retirement pension
- · an account based pension.

Depending on your personal circumstances, a pension may be a tax-effective way of receiving income. Investment earnings of account based pensions are not subject to tax. For pre-retirement pensions, a maximum of 15% tax on the investment earnings is applicable.¹ If you commence a pension before you reach age 60, tax may be withheld from your pension payment amounts. Please refer to section 6 'Taxation' for more information about the tax treatment of pensions.

Your regular income is based on a percentage of your account balance as at 1 July each year. In the first financial year that you commence your pension, a percentage of your account balance as at the commencement date of your pension is used instead.

The pension ceases to be paid to you when your account balance is reduced to zero.<sup>2</sup>

You should speak with your financial adviser about whether a pension account may be appropriate for your individual objectives, financial situation and needs.

<sup>1</sup> Once you reach age 65 or notify us that you have met another eligible condition of release, your pension will be treated as a retirement phase account based pension, and will no longer be subject to tax on investment earnings.

<sup>2</sup> We have the discretion to close your account once it falls below \$3,000 or if your pension payment is more than your account balance.

#### How a pension account is valued

Your account balance is initially equal to your rollovers and super contributions made to commence your pension. Once you commence a pension you cannot invest additional money.

The money invested to establish your pension is used to purchase units in your chosen investment options. For example, if you invest \$100,000 and the entry unit price for your chosen option is \$1.00, you'll receive 100,000 units.

The value of your units will fluctuate due to the receipt of investment income and changes in the value of the underlying assets held in each option (except for FirstRate options, where the number of units change as a result of the payment of interest). The unit price you receive will also be affected by other factors such as the payment of certain fees and costs, and taxes from either your account or the assets of the investment options in which you are invested.

Account deductions which may cause your pension account balance to reduce include:

- pension payment amounts and other super benefits paid to you
- fees and costs as well as benefits paid due to a release authority (e.g. the release of excess contributions)
- family law payment split.

#### Account based pensions

If you commence an account based pension, we must pay you at least a minimum pension payment amount each year (rounded to the nearest 10 whole dollars) but you can choose to receive as much income above that amount that you wish, or withdraw a lump sum benefit at any time.

Your minimum pension payment, which is calculated each year, is calculated by multiplying your account balance as at 1 July (or as at the commencement of your pension if your pension commenced during the financial year) by a percentage factor depending on your age (see the section titled 'Minimum pension payment requirements', below for details). There is no maximum pension payment amount you must receive from an account based pension.

There is a cap¹ on the total amount of your superannuation savings you can use to commence retirement phase income streams, which include account based pensions. The ATO tracks how much you transfer to retirement phase pensions, in a notional 'transfer balance account' available on my.gov.au. Your transfer balance account includes the value of existing retirement phase income streams at 30 June 2017 and the starting value of new retirement phase income streams from 1 July 2017. Please refer to the Reference Guide − FirstChoice Wholesale Personal Super and Pension for further information.

#### **Pre-retirement pensions**

Pre-retirement pensions are typically available to members who have reached their preservation age. A pre-retirement pension is also known as a 'transition to retirement pension'.

It is similar to an account based pension, except that it is designed to supplement your income in the later years of your working life, before you retire.

Minimum pension payment requirements (as outlined in the section titled 'Minimum pension payment requirements' below) are applicable to pre-retirement pension accounts.

A pre-retirement pension is also restricted to a maximum pension payment amount each year of 10% of your account balance as at 1 July (or, in the first financial year that you commence your pension, your account balance as at the date of commencement).

In addition, there are restrictions on when you can take an additional lump sum super benefit from your account balance while you are receiving a pre-retirement pension.

Your pre-retirement pension will convert to the rules of an account based pension (with no maximum pension payment amount or restrictions on lump sum super benefits) on the earlier of the date that:

- you notify us that you have met an eligible condition of release (refer to the Reference Guide – FirstChoice Wholesale Personal Super and Pension for details), or
- you turn age 65.

Initially, your pre-retirement pension will not increase your transfer balance account. However, when your pre-retirement pension converts to the rules of an account based pension, it will also become a retirement phase income stream and be included in your transfer balance account. Refer to the Reference Guide – FirstChoice Wholesale Personal Super and Pension for further information.

#### Minimum pension payment requirements

The percentage factors used to calculate minimum drawdown requirements for account based pensions are shown in the following table.

Age	Minimum percentage factor
Under 65	4%
65 to 74	5%
75 to 79	6%
80 to 84	7%
85 to 89	9%
90 to 94	11%
95 or over	14%

The Government may change these pension minimums at any time. If required by law, we may adjust your minimum pension payment amount (or maximum for pre-retirement pensions) to comply with the legislation.

We must pro rata your minimum pension payment amount in the first financial year of your pension for the number of days remaining in the financial year. If you commence your pension on or after 1 June, no minimum pension payment amount is required to be made for that financial year.

#### **SuperFirst Transfer Facility**

The SuperFirst Transfer Facility is a temporary account that allows you to consolidate your super savings (including super held by other super funds) and make additional super contributions before:

- commencing your pension for the first time, or
- rolling over an existing pension, with the addition of the funds in SuperFirst, and commencing a new pension.

Refer to the Reference Guide – FirstChoice Wholesale Personal Super and Pension for further details.

<sup>1</sup> This cap is the 'transfer balance cap'. If you commence a retirement phase income stream for the first time in 2023–24, your cap is \$1.9 million. If you commenced one in an earlier year, your cap is a lower value.

#### **Transfers between Super and Pension**

FirstChoice Wholesale Personal Super and FirstChoice Wholesale Pension are offered from the same FirstChoice Trust. Many of the same investment options are offered in both products which may allow us to offer you a refund of buy/sell spreads where you transfer between like-for-like investment options, between these FirstChoice products.

When you transfer from FirstChoice Wholesale Personal Super to FirstChoice Wholesale Pension, any tax liability will be deducted.

If you hold a FirstRate Term Deposit option, you can transfer your super benefit from FirstChoice Wholesale Personal Super to FirstChoice Wholesale Pension and retain this investment without incurring an early withdrawal adjustment.

If you transfer from a pre-retirement pension to an account based pension in FirstChoice Wholesale Pension, you'll not incur a buy/sell spread. This is because we'll process the transfer using net asset value unit prices.

With the exception of pension payments, this transfer is the only transaction that can occur on your account on the day of transfer. All other requested transactions will be processed as soon as practical, after this transfer has been completed.

For more information about early withdrawal adjustments, please refer to the Reference Guide – FirstChoice Wholesale Personal Super and Pension.

Please refer to section 6 'Taxation', for more information about taxation.

#### 4 Risks

Understanding investment risk is important in successfully developing your investment strategy. Before you consider your investment strategy, it is important to understand that:

- · all investments are subject to risk
- there may be a loss of principal, capital or earnings
- different strategies carry different levels of risk depending on the assets that make up the strategy
- assets with the highest long-term returns may also carry the highest level of short-term risk.

When considering your investment, it is important to understand that:

- the value of investment options will go up and down
- · returns are not guaranteed
- you may lose money
- previous returns don't predict future performance
- laws affecting superannuation and pensions may change
- the amount of your superannuation savings may not be adequate for your retirement
- your level of risk will vary, depending on your age, investment timeframe, where other parts of your money are invested and how comfortable you are with the possibility of losing some of your super in some years.

Different investments perform differently over time. Investments that have provided higher returns over the longer term have also tended to produce a wider range of returns. These investments are generally described as more risky, as there is a higher chance of losing money, but they can also give you a better chance of achieving your long-term objectives. Investments that have provided more stable returns are

considered less risky, but they may not provide sufficient longterm returns for you to achieve your long-term goals. Selecting the investments that best match your investment needs and timeframe is crucial in managing this risk.

Your adviser can help you understand investment risks, including those applicable to complex options, and design an investment strategy that is right for you.

#### General risks for all investment options

The main risks which typically affect all investment options are:

#### Market risk

Investment returns are influenced by the performance of the market as a whole. This means that your investments can be affected by things like changes in interest rates, investor sentiment and global events, depending on which markets or asset classes you invest in and the timeframe you are considering.

If you are invested in the FirstRate Saver or FirstRate Saver Non-Auto-rebalancing investment options, while returns are generally stable, a low interest rate environment may impact the future growth of your super. Investing in these investment options may result in a very low or negative return. This will depend on prevailing market interest rates, fee amounts charged, the proportion of your super invested in these options and your total super account balance.

#### Security and investment-specific risk

Within each asset class and each option, individual securities like mortgages, shares, fixed interest securities or hybrid securities can be affected by risks that are specific to that investment or that security. For example, the value of a company's shares can be influenced by changes in company management, its business environment or profitability. These risks can also impact on the company's ability to repay its debt.

#### Management risk

Each option in the PDS has an investment manager to manage your investments on your behalf. There is a risk that the investment manager will not perform to expectation. Management risk may arise from the use of financial models by the investment manager to simulate the performance of financial markets. The performance of financial markets may differ to that anticipated by the financial models.

#### Liquidity risk

Liquidity risk refers to the difficulty in selling an asset for cash quickly without an adverse impact on the price received. Assets such as shares in large listed companies are generally considered liquid, while 'real' assets such as direct property and infrastructure are generally considered illiquid. Under abnormal or difficult market conditions, some normally liquid assets may become illiquid, restricting our ability to sell them and to make withdrawal payments or process switches for investors without a potentially significant delay.

**Please note:** For FirstRate options, in the event we have initiated a withdrawal from deposits held with CBA, other than at your direction, the payment of any withdrawals or switches requested by you may be delayed for a period no greater than 35 days.

#### Counterparty risk

This is the risk that a party to a transaction such as a swap, foreign currency forward or stock lending fails to meet its obligations such as delivering a borrowed security or settling obligations under a financial contract.

#### Legal, regulatory and foreign investment risk

This is the risk that any change in taxation, corporate or other relevant laws, regulations or rules may adversely affect your investment.

In particular, for funds investing in assets outside Australia, your investment may also be adversely impacted by changes in broader economic, social or political factors, regulatory change and legal risks applicable to where the investment is made or regulated.

## Environmental, social and governance (ESG) and climate risk

The value of individual securities may be influenced by environmental, social and governance factors. These risks may be real or perceived and may lead to financial penalties and reputational damage. For example, environmental risks include waste and pollution, resource depletion and land use. Social risks are where the investment may be impacted by social, labour and human rights risks and include health and safety. Governance risks can impact sustainability of an investment and cover business practices such as board diversity and independence, voting procedures, transparency and accountability.

Climate change also poses a risk – not only to the environment, but also to the broader economy and valuation of an investment. Typically, climate change risks can be split between physical and transition risks.

- Physical risks refer to the direct impact that climate change has on our physical environment. For example, a company's revenue may be reduced due to weather events and this may reduce the value of the company's shares.
- Transition risks refer to the much wider set of changes in policy, law, markets, technology and prices that may be needed to address the mitigation and adaption requirements which are necessary for the transition to a low carbon economy.

#### Securities lending risk

If investment options engage in securities lending, there is a risk that the borrower may become insolvent or otherwise become unable to meet, or refuse to honour, its obligations to return the loaned assets. In this event, the option could experience delays in recovering assets and/or accessing collateral which may incur a capital loss. Where an option invests any collateral it receives as part of the securities lending program, such investments are also subject to the general investment risks, and in some cases credit risk, as outlined in this PDS.

# Investment performance risk from sustainability exclusions

Some investment options will exclude certain industries from their portfolios in accordance with their sustainability criteria. This means that their portfolios will differ from that of traditional funds not predominantly focused on sustainable investment. As a result, the investment performance may deviate from traditional funds in the short to medium term. Over the longer term, the expected risk and return objectives are likely to be consistent with traditional funds.

#### **Option-specific risks**

#### Currency risk

Investments in global markets or securities which are denominated in foreign currencies give rise to foreign currency exposure. This means that the Australian dollar value of these investments may vary depending on changes in the exchange rate. Investment options in the PDS which have significant currency risks adopt different currency management strategies. These strategies may include currency hedging, which involves reducing or aiming to remove the impact of currency movements on the value of the investment, whereas some investment options remain unhedged.

Information on the currency management strategy for each option with a significant currency risk is set out in that option's description in the Investment Options Menu.

Because different options have different currency management strategies, you should consult your financial adviser on the best approach for you.

#### Derivatives risk

Derivatives are contracts between two parties that usually derive their value from the price of a physical asset or market index. They can be used to manage certain risks in investment portfolios or as part of an investment strategy. However, they can also increase other risks in a portfolio or expose a portfolio to additional risks. Risks include: the possibility that the derivative position is difficult or costly to reverse; that there is an adverse movement in the asset or index underlying the derivative; or that the parties do not perform their obligations under the contract.

In general, investment managers may use derivatives to:

- protect against changes in the market value of existing investments
- achieve a desired investment position without buying or selling the underlying asset
- leverage a portfolio
- manage actual or anticipated interest rate and credit risk
- alter the risk profile of the portfolio or the various investment positions
- manage currency risk.

Derivatives may be used in an option to provide leverage and may result in the effective exposure to a particular asset, asset class or combination of asset classes exceeding the value of the portfolio. The effect of using derivatives to provide leverage may not only result in capital losses but also an increase in the volatility and magnitude of the returns (both positive and negative) for the option.

As financial instruments, derivatives are valued regularly, and movements in the value of the underlying asset or index should be reflected in the value of the derivative. Information on whether an option in this PDS uses derivatives, such as futures, options, forward currency contracts and swaps, is outlined in the strategy of the option in the Investment Options Menu.

#### Credit risk

Credit risk refers to the risk that a party to a credit transaction fails to meet its obligations, such as defaulting under a mortgage, a mortgage-backed security, a hybrid security, a fixed interest security or a derivative contract. This creates an exposure to underlying borrowers and the financial condition of issuers of these securities.

#### Term deposit risk

An investment in FirstRate Term Deposits provides a fixed interest rate. This means you are protected from decreases in interest rates during the term of your investment. However, you may not be able to take advantage of interest rate increases should interest rates rise during the term of your investment.

#### Early withdrawal risk

These FirstRate deposit choices are designed to be held for a specified period.

## FirstRate Term Deposit options for terms up to and including 12 months

Should you need to withdraw or switch from FirstRate Term Deposits prior to the maturity date, the interest rate applying on the amount withdrawn is reduced.

#### FirstRate Term Deposit options for terms greater than 12 months

Withdrawals of all or part of your investment before the end of the specified period may be subject to an adjustment (reduction) to the withdrawal proceeds because of the recovery of costs and other charges connected with withdrawal. It is possible that you may receive back a net amount that is less than the amount of initial principal invested.

The amount of the reduction considers reasonable costs incurred in connection with termination or replacement of funding for the FirstRate deposit. These costs can include break costs, administrative costs and replacement funding costs. Some major influences that may affect the size of the withdrawal costs are:

- market interest rates are higher than when you acquired the term deposit
- liquidity in the financial markets
- · market pricing of credit risk
- the term remaining for the offer.

Further details about early withdrawal adjustments for FirstRate Term Deposits are contained in the Reference Guide – FirstChoice Wholesale Personal Super and Pension, available online at cfs.com.au/fcwps or by calling 13 13 36.

#### Gearing risk

Some of the options in the PDS use gearing. Gearing means that the option borrows so that it can invest more to increase potential gains. Gearing can magnify gains and always magnifies losses from the option's investments.

For an option geared at 50%, if the growth of underlying investments is less than the option's borrowing and administration and investment fees and costs, then it is unlikely that the geared option will outperform an equivalent ungeared portfolio. Consequently, a geared option will not always magnify market gains (particularly in a low return environment), but it will always magnify market losses.

In extreme market conditions, you may lose all your capital.

We suggest you consult a financial adviser regarding the impact of these investments on your overall portfolio.

#### Short selling risk

Some of the options in the PDS use short selling. Short selling means the option sells a security it does not own to try and profit from a decrease in the value of the security. This is generally done by borrowing the security from another party to make the sale. The short sale of a security can greatly increase the risk of loss, as losses on a short position are not limited to the purchased value of the security.

Short selling strategies involve additional risks such as:

#### Liquidity risk

In certain market conditions, an option that adopts a short selling strategy may not be able to reverse a short position because the security it needs to buy may not be available for purchase in a reasonable timeframe or at all. In this event, losses may be magnified.

#### Leverage risk

Whilst short selling can often reduce risk, it is also possible for an option's long positions and short positions to both lose money at the same time.

#### Prime broker risk

When short selling is employed, the assets of the investment option are generally held by the prime broker (which provides broking, stock lending and other services). As part of this arrangement, assets may be used by or transferred to the prime broker under a securities lending arrangement which will also expose the option to securities lending risk. There is a risk that the prime broker does not return equivalent assets or value to the option (for example, because of insolvency). This would have a substantial negative impact on the value of your investment. This risk is managed by having arrangements with large, well-established and globally operating prime brokers. If you would like details of our prime broker, please contact us.

If an option uses short selling, this is detailed in the strategy of the option – refer to the Investment Options Menu.

#### Emerging markets risk

Due to the nature of the investments in emerging markets, there is an increased risk that the political and/or legal framework may change and adversely impact your investments. This could include the ability to sell assets. Options that invest in global markets may have exposure to emerging markets.

#### Term risk

Risk associated with investing funds at a fixed rate of interest for a specified term. If interest rates rise - including owing to factors such as inflation - then the investor could have obtained more returns from investing for a shorter term, multiple times.

#### **Equity risk**

Risk, or the potential for variability in returns - which comes from investing in companies, generally driven by growth in earnings and dividends.

#### Small cap risk

Risk associated with investing in smaller companies, which generally exhibit higher growth rates, while also carrying greater risk compared to larger companies.

#### Valuation risk

Risk that the value of an asset is mis-stated. This is due to the potential disparity between an asset's accounting value as compared to its actual fair market value when traded. Measuring assets at fair value across time ensures equity for members as they invest into, withdraw from or switch between different investments and options.

All of the investment options in the PDS are subject to some or all of these risks, which can also vary from time to time. You should consult your financial adviser before making a decision to invest. Your financial adviser is required to be qualified in understanding the risk and return associated with the wide range of investment options available to you and can help you make decisions regarding these investment options.

Further details about option-specific risks, such as currency, gearing, emerging markets and short selling risks and ways to manage investment risk are contained in the Investment Options Menu, which forms part of the PDS.

You should read all the important information about the investment risks and diversification in the Investment Options Menu, which forms part of the PDS, before making an investment decision. The material relating to investments may change between the time you read the PDS and the day you sign the application form.

#### Role of your financial adviser

Your financial adviser may play a large role in implementing your financial plan and can assist you to meet your financial needs. We have therefore designed an online platform service to enable your financial adviser to monitor the progress of your portfolio and make transactions on your behalf if you nominate this.

Your financial adviser will automatically be given transaction authority unless you choose to opt out of this option by completing the Adviser Transaction Authority section in the application form.

By granting your financial adviser transaction authority, you authorise the named adviser, and their authorised delegates, access to the details of your account(s) to perform the following activities using our services on your behalf:

- make an additional investment, set up or modify a regular investment plan, switch investment options and nominate the investment option from which account based fees (including adviser service fees) will be deducted
- · cancel an adviser service fee
- modify personal and account details, excluding bank account details
- modify investment selection and frequency, including auto-rebalancing and elections in relation to managed accounts
- · withdraw an investment to your pre-nominated bank account
- make super and pension withdrawals, excluding transfers and rollovers, to your pre-nominated bank account
- transact on FirstRate products, including managing maturity instructions.

If your circumstances change and this authority is no longer consistent with your needs, you have the ability to revoke your authorisation.

AIL can, at any time, remove an adviser or refuse to record or deal with an adviser nominated on your account.

As part of normal business practice, advice businesses may be sold, a new adviser may take over a book of clients, or an adviser may transfer from one dealer group to another. Where this occurs a new adviser may be nominated on your account or the dealer group attached to your account may change without your direction.

Where your account is transferred to a new dealer group or adviser they (and their delegates) will be authorised to access information regarding your account. If the adviser nominated on your account changes, any adviser transaction authority you previously authorised will transfer to your new adviser.

Your annual statement will contain details of the adviser nominated on your account.

# Additional disclosure required for hedge funds and other complex options

Hedge funds and funds with certain hedge fund characteristics can pose more complex risks for investors than traditional managed investment schemes. This can arise due to their diverse investment strategies, in many cases involving the use of leverage, and complex and offshore structures.

The Australian Securities and Investments Commission (ASIC) has identified some characteristics that distinguish hedge funds from other managed investment schemes in its Regulatory Guide 240, such as the use of leverage, derivatives and short selling, charging performance fees, or funds that have complex investment strategies or structures. Where an option exhibits two or more of the characteristics defined, ASIC requires responsible entities to provide additional reporting and disclosure. Whilst these ASIC requirements only apply to managed investment schemes, not super or pension options, we will still provide

this additional reporting and disclosure for the following superannuation investment options:

'
Option name
Antipodes Global
Aspect Absolute Return
Aspect Diversified Futures
Brandywine Global Income Optimiser
First Sentier Target Return Income
CFS Alternatives
Perpetual Share-Plus Long-Short
Platinum Asia
Platinum International
PM Capital Enhanced Yield
PM Capital Global Companies
Sage Capital Equity Plus

For each option identified, we will report against the following benchmarks as required by ASIC:

- valuation of assets: information about whether assets which are not exchange-traded are valued by an independent administrator or an independent valuation service provider, and
- · periodic reporting.

Where we can't provide all the components of the periodic reporting benchmark, we will explain why we can't and the types of information which will be provided instead, so that you can monitor the performance of your investment.

In addition, for each option identified, we will provide the following information in the Reference Guide – Complex Funds, available at cfs.com.au/complex. This information will be updated from time to time, in accordance with our legal obligations.

Disclosure principle	Description
Investment strategy	Details of the option's investment strategy, including the type of strategy, how it works and how risks are managed.
Investment manager	Information about the people responsible for managing the option's investments.
Fund structure	An explanation of the investment structures involved.
Valuation, location and custody of assets	Disclosure about the types of assets held, where they are located, how they are valued and the custodial arrangements.
Liquidity	The option's ability to realise its assets in a timely manner and the risks of illiquid classes of assets.
Leverage	Outlines the maximum level of leverage (where applicable) of the option.
Derivatives	The purpose and types of derivatives used by the appointed investment manager and the associated risks.
Short selling	How short selling (where applicable) may be used as part of the investment strategy and the associated risks and costs of short selling.
Withdrawals	Circumstances in which AIL allows withdrawals. A full explanation of how your withdrawal will be processed can be found in the Reference Guide for the product you are investing in, which is available on cfs.com.au

This disclosure principle information is available on our website at cfs.com.au/complex

#### **5** Fees and other costs

#### **DID YOU KNOW?**

Small differences in both investment performance and fees and costs can have a substantial impact on your long-term returns.

For example, total annual fees and costs of 2% of your account balance rather than 1% could reduce your final return by up to 20% over a 30-year period (for example, reduce it from \$100,000 to \$80,000).

You should consider whether features such as superior investment performance or the provision of better member services justify higher fees and costs.

You or your employer, as applicable, may be able to negotiate to pay lower fees.<sup>1</sup> Ask the fund or your financial adviser.

#### TO FIND OUT MORE

If you would like to find out more, or see the impact of the fees based on your own circumstances, the **Australian Securities and Investments Commission (ASIC)** MoneySmart website (www.moneysmart.gov.au) has a superannuation calculator to help you check out different fee options.

This section shows fees and other costs that you may be charged. These fees and other costs may be deducted from your money, from the returns on your investment or from the assets of the superannuation entity as a whole. Other fees, such as activity fees, advice fees for personal advice and insurance fees, may also be charged, but these will depend on the nature of the activity, advice or insurance chosen by you. Entry fees and exit fees cannot be charged. Taxes, insurance fees and other costs relating to insurance are set out in another part of this document. You should read all the information about fees and other costs because it is important to understand their impact on your investment.

The fees and other costs for each investment option offered by the superannuation entity are set out in the 'Additional explanation of fees and costs' section.

<sup>1</sup> Please note: Although we are required by law to include this wording, individual members of FirstChoice Wholesale Personal Super and Pension and their employers (if applicable) are not able to negotiate any administration fees.

Type of fee or cost	Amount <sup>2</sup>		How and when paid
Ongoing annual fees an			
Administration fees and costs <sup>1</sup>	FirstRate Saver³ and FirstRate Saver Non-Auto-rebalancing From The current fee is set out at cfs.com.au/first FirstRate Term Deposit 0.000	% p.a. % p.a. ich may	The administration fees and costs are reflected in the daily unit price and are deducted from the assets of the relevant option on a monthly basis.  The portfolio rebate is calculated monthly based on the value of your total portfolio and is credited to your account half-yearly in the form of additional units.  Please refer to 'Portfolio rebate' for details on the portfolio rebates.
Investment fees and costs <sup>1, 6, 8</sup>	Options with performance fees 0.41% to 4.6	33% p.a. (estimated) nd costs and	The investment fees and costs are reflected in the daily unit price and is generally deducted from the assets of the investment option on a monthly basis. Performance fees may also be payable on some options. See pages 18 to 31 for details of options with performance fees.
Transaction costs <sup>1, 6</sup>	0% to 0.49% p.a. (estimated) depending on the option.  Refer to pages 36 to 49 for the transaction costs that applies to each option.		These costs are deducted from the underlying assets of the option and are reflected in the daily unit price for that option. Depending on the cost, they may be deducted daily, monthly or at some other time.
Member activity related	l fees and costs		
Buy/sell spread	0% to 0.50% of the transaction, depending Refer to pages 18 to 31 for the buy/sell spre option. These spreads may change without r to reflect changing market conditions. Pleas 'Product Update' section of our website at cupdates for any changes to buy/sell spreads	eads for each notice to you, e refer to the fs.com.au/product-	This fee is payable each time you add to, withdraw from or switch to/from an option.
Switching fee <sup>4</sup>	Nil		N/A
Other fees and costs <sup>7</sup>	Insurance fee For details of insurance costs, refer to the Fir Personal Super Insurance booklet. The cost premium and an insurance administration fe the net effect of GST and any related GST cre premiums (including applicable stamp duty)  Adviser service fees	includes the ee of 10% (including edits) of insurance	Deducted directly from your account in advance each month.
	As agreed between you and your adviser. Please refer to page 50 for further details.		A fee for advice and advice services negotiated with your adviser and deducted directly from your account. Ongoing and fixed term adviser service fees are generally deducted from your account at the beginning of each month. One-off adviser service fees may be deducted at any time. These fees are optional and can only be deducted for advice relating to your investment in the fund.

- 1 If your account balance for a product offered by the superannuation entity is less than \$6,000 at the end of the entity's income year, certain fees and costs charged to you in relation to administration and investment are capped at 3% of the account balance. Any amount charged in excess of that cap must be refunded.
- 2 All figures disclosed include the net effect of GST and any related GST credits.
- 3 We may derive monetary or administrative benefits from CBA. Refer to 'Are there any other benefits to CFSIL?' in the Investment Options Menu.
- 4 Even though switching fees and exit fees are not charged, buy/sell spreads apply to most options (refer to 'Buy/sell spreads' for further details).
- 5 Although your investments in FirstChoice Employer Super, the First Sentier Strategic Cash and the FirstRate investment options in any of the eligible FirstChoice products count towards whether you are eligible for the portfolio rebate, no rebate is payable on amounts invested in those options. Please refer to 'Portfolio rebate' for further details.
- 6 Past costs are not a reliable indicator of future costs. Future costs may differ.
- 7 For further details about other fees and costs that may apply, including Insurance fees and Adviser Service Fees, please refer to the 'Additional explanation of fees and costs' section below.
- 8 Investment fees and costs include an amount for performance fees as set out in pages 18 to 31. The calculation basis for this amount is set out under 'Additional explanation of fees and costs'.
- 9 The fees and costs are estimates based on the costs incurred in the previous financial year.

# Example of annual fees and costs for superannuation products

This table gives an example of how the ongoing annual fees and costs for the First Sentier Diversified option for this superannuation product can affect your superannuation investment over a one-year period.

You should use this table to compare this superannuation product with other superannuation products.

EXAMPLE – First Sentier Diversified <sup>1</sup> option		BALANCE OF \$50,000
Administration fees and costs	0.20% p.a.	For every \$50,000 you have in the superannuation product, you will be charged or have deducted from your investment \$100 in administration fees and costs
PLUS Investment fees and costs <sup>2,3</sup>	0.83% p.a.	And, you will be charged or have deducted from your investment \$415 in investment fees and costs
PLUS Transaction costs <sup>2,3</sup>	0.06% p.a.	And, you will be charged or have deducted from your investment \$30 in transaction costs
EQUALS Cost of product <sup>4</sup>		If your balance was \$50,000, at the beginning of the year, then for that year you will be charged fees and costs of \$545 for the superannuation product.

These figures are inclusive of the net effect of GST and any related GST credits. This does not take into account any entitlement to portfolio rebates which may reduce the fees and costs of your investment.

Please note that this is just an example. In practice, the actual investment balance of an investor will vary daily, and the actual fees and expenses we charge are based on the value of the option, which also fluctuates daily. Buy/sell spreads also apply. Refer to 'Additional explanation of fees and costs'.

#### Cost of product for 1 year

The cost of product gives a summary calculation about how ongoing annual fees and costs can affect your superannuation investment over a one-year period for all superannuation products and investment options. It is calculated in the manner shown in the Example of annual fees and costs.

The cost of product information assumes a balance of \$50,000 at the beginning of the year. Additional fees such as a buy/sell spread may apply. Refer to the Fees and costs summary for the relevant superannuation product or investment option.

You should use this figure to help compare superannuation products and investment options.

#### FirstChoice Wholesale Personal Super

Option name	Cost of product
CFS Multi-Manager Multi-Sector	
CFS Defensive	\$470
CFS Conservative	\$535
CFS Diversified	\$545
CFS Moderate	\$565
CFS Balanced	\$580
CFS Growth	\$600
CFS High Growth	\$620
CFS Geared Growth Plus	\$1,215
CFS Multi-Manager Single-Sector	
CFS Fixed Interest	\$430
CFS Alternatives	\$1,210
CFS Australian Share	\$555
CFS Australian Small Companies	\$765
CFS Global Share	\$645
CFS Global Share – Hedged	\$725
CFS Asian Share	\$825
CFS Emerging Markets	\$780
CFS Property Securities	\$490
CFS Global Property Securities	\$675
CFS Global Infrastructure Securities	\$695
CFS Geared Australian Share	\$1,210
CFS Geared Global Share	\$1,030
CFS ETF Exposure Series	
CFS ETF Exposure Series: US Treasury Bills	\$235
CFS ETF Exposure Series: Physical Gold	\$325
CFS ETF Exposure Series: All-World ex-US Shares	\$165
CFS ETF Exposure Series: US Shares	\$145
CFS Lifestage options	
CFS Lifestage 1945–49	\$340
CFS Lifestage 1950–54	\$335
CFS Lifestage 1955–59	\$335
CFS Lifestage 1960–64	\$340
CFS Lifestage 1965–69	\$325
CFS Lifestage 1970–74	\$320
CFS Lifestage 1975–79	\$320
CFS Lifestage 1980–84	\$320
CFS Lifestage 1985–89	\$315
CFS Lifestage 1990–94	\$315
CFS Lifestage 1995–99	\$310
CFS Lifestage 2000–04	\$315
CFS Lifestage 2005–09	\$310
CFS Sustainability	
CFS Thrive+ Sustainable Growth	\$640

<sup>1</sup> This option targets a 30% allocation to income asset classes and a 70% allocation to growth asset classes.

<sup>2</sup> If your account is invested in an investment option other than First Sentier Diversified, the investment fees and costs and transaction costs may be different to those displayed in this example. Refer to 'Additional explanation of fees and costs' for more information.

<sup>3</sup> The investment fees and costs and transaction costs displayed are estimates only and are based on the the investment fees and costs and transaction costs incurred for the year ended 30 June 2023. The actual amount you'll be charged in subsequent financial years will depend on the actual fees and costs incurred by the trustee in managing the investment option. Investment fees and costs may include an amount for performance fees.

<sup>4</sup> Additional fees may apply.

Option name	Cost of product	Option name	Cost of product
CFS Enhanced Index Series	product	Single-Manager Single-Sector	product
CFS Enhanced Index Conservative	\$335	Cash and Deposits	
CFS Enhanced Index Diversified	\$350	FirstRate Saver	\$350
CFS Enhanced Index Moderate	\$360	FirstRate Saver Non-Auto-rebalancing	\$350
CFS Enhanced Index Balanced	\$370	FirstRate Term Deposits	\$0
CFS Enhanced Index Growth	\$385	Enhanced Cash	, ,
CFS Enhanced Index High Growth	\$405	CFS Enhanced Cash	\$180
CFS Index Series	Ψ100	First Sentier Strategic Cash	\$195
CFS Index Conservative	\$185	Short Duration Fixed Interest	·
CFS Index Diversified	\$185	First Sentier Global Credit Income	\$365
CFS Index Moderate	\$185	Franklin Australian Absolute Return Bond	\$410
CFS Index Balanced	\$185	Kapstream Absolute Return Income	\$470
CFS Index Growth	\$185	Macquarie Income Opportunities	\$455
CFS Index High Growth	\$185	Mutual Income	\$315
CFS Index Australian Bond	\$170	Perpetual Diversified Income	\$475
CFS Index Global Bond	\$210	PM Capital Enhanced Yield	\$505
CFS Index Australian Share	\$175	Schroder Absolute Return Income	\$460
CFS Index Global Share	\$180	Yarra Enhanced Income	\$415
CFS Index Global Share – Hedged	\$210	Diversified Fixed Interest	
CFS Index Property Securities	\$170	Affirmative Global Impact Bond	\$535
CFS Index Global Property Securities	\$175	Bentham Global Income	\$470
CFS Index Global Listed Infrastructure Securities	\$195	Brandywine Global Income Optimiser	\$495
CFS Geared Index Australian Share	\$565	Colchester Global Government Bond	\$475
CFS Geared Index Adstratian Share	\$570	First Sentier Diversified Fixed Interest	\$310
Single-Manager Multi-Sector	\$370	PIMCO Diversified Fixed Interest	\$395
Alternative Income		PIMCO Global Bond	\$400
Acadian Defensive Income	\$335	T. Rowe Price Dynamic Global Bond	\$475
First Sentier Target Return Income	\$330	UBS Diversified Fixed Income	\$400
Pendal Monthly Income Plus	\$525	Australian Fixed Interest	
Conservative	,,,,	First Sentier Australian Bond	\$245
AZ Sestante Conservative	\$410	Janus Henderson Tactical Income	\$375
Context Capital Short Term	\$440	Pendal Sustainable Australian Fixed Interest	\$370
First Sentier Conservative	\$425	PIMCO Australian Bond	\$370
Perpetual Conservative Growth	\$610	Western Asset Australian Bond	\$335
Moderate		Alternatives	
AZ Sestante Diversified	\$490	Aspect Absolute Return	\$1,030
Context Capital Medium Term	\$510	Aspect Diversified Futures	\$2,540
Evidentia Medium Term	\$445	Lower Volatility Share	
First Sentier Balanced	\$490	AB Managed Volatility Equities	\$645
Perpetual Diversified Growth	\$675	Acadian Global Managed Volatility Equity	\$460
Growth		First Sentier Equity Income	\$650
First Sentier Diversified	\$545	Merlon Australian Share Income	\$660
Pendal Sustainable Balanced	\$610	State Street Australian Equity	\$525
Perpetual Balanced Growth	\$695	Australian Share	
Diversified Real Return		Acadian Australian Equity	\$430
Perpetual Diversified Real Return	\$625	Airlie Australian Share	\$525
Schroder Real Return	\$600	Alphinity Sustainable Share	\$605
High Growth		Antares Ex-20 Australian Equities	\$605
AZ Sestante Growth	\$570	Ausbil Active Sustainable Equity	\$520
Context Capital Long Term	\$515	Ausbil Australian Active Equity	\$530
Evidentia Long Term	\$500	Bennelong Ex-20 Australian Equities	\$865
First Sentier High Growth	\$620	DNR Capital Australian Equities High Conviction	\$525
-		DNR Capital Australian Equity Income	\$525

Option name	Cost of product
Fidelity Australian Equities	\$555
First Sentier Concentrated Australian Share	\$500
First Sentier Imputation	\$515
Investors Mutual Australian Share	\$625
Lazard Select Australian Equity	\$570
Pendal Australian Share	\$525
Pendal Sustainable Australian Share	\$525
Perennial Value Australian Share	\$635
Perpetual Australian Share	\$665
Perpetual Industrial Share	\$700
Realindex Australian Share Value	\$320
Schroder Australian Equity	\$530
Solaris Core Australian Equity	\$550
T. Rowe Price Australian Equity	\$545
WaveStone Australian Share	\$555
Australian share – Small Companies	
Ausbil Australian Emerging Leaders	\$685
Celeste Australian Small Companies	\$565
Eiger Australian Small Companies	\$1,400
First Sentier Australian Small Companies	\$570
First Sentier Developing Companies	\$695
First Sentier Future Leaders	\$795
OC Premium Small Companies	\$1,125
Realindex Australian Small Companies Value	\$420
Global Share	
Acadian Sustainable Global Equity Fund	\$530
Antipodes Global	\$885
Baillie Gifford Sustainable Growth	\$510
Baillie Gifford Long Term Global Growth	\$550
Barrow Hanley Concentrated Global Share	\$625
Barrow Hanley Global Share	\$700
Epoch Global Equity Shareholder Yield	\$690
GQG Partners Global Equity	\$500
GQG Partners Global Equity - Hedged	\$515
Hyperion Global Growth Companies	\$1,705
Intermede Global Equities	\$595
Ironbark Royal London Concentrated Global Share	\$660
Ironbark Royal London Core Global Share	\$425
Magellan Global Share	\$750
Magellan Global Share – Hedged	\$755
MFS Global Equity	\$625
Nanuk New World	\$575
Pendal Global Select	\$600
Realindex Global Share Value	\$375
Realindex Global Share Value – Hedged	\$390
Stewart Investors Worldwide Leaders Sustainability	\$615
Stewart Investors Worldwide Sustainability	\$525
Talaria Global Equity	\$675
T. Rowe Price Global Equity	\$665
T. Rowe Price Global Equity – Hedged	\$680
Global share – Emerging Markets	ΨΟΟ
Fidelity Asia	\$710
Pendal Global Emerging Market Opportunities	\$800
r endat Globat Emerging Market Opportunities	Φουί

Option name	Cost of product
Platinum Asia	\$1,020
Realindex Emerging Markets Value	\$480
Stewart Investors Global Emerging Markets Leaders Sustainability	\$655
Specialist Share	
Acadian Australian Equity Long Short	\$600
Acadian Global Equity Long Short	\$720
Bell Global Emerging Companies	\$810
CFS Global Health & Biotechnology	\$620
CFS Global Small Companies	\$735
CFS Global Technology & Communications	\$685
Janus Henderson Global Natural Resources	\$825
L1 Capital Catalyst	\$720
Perpetual Share-Plus Long-Short	\$735
Platinum International	\$985
PM Capital Global Companies	\$1,625
Sage Capital Equity Plus	\$740
Australian Property and Infrastructure Securities	
First Sentier Property Securities	\$425
Ironbark Property Securities	\$450
Martin Currie Real Income	\$530
Pendal Property Investment	\$545
Global Property and Infrastructure Securities	
First Sentier Global Listed Infrastructure	\$740
First Sentier Global Property Securities	\$650
Macquarie Global Listed Real Estate	\$675
Magellan Infrastructure	\$780
Quay Global Real Estate – Unhedged	\$510
Resolution Capital Global Property Securities	\$680
Geared	
Acadian Geared Australian Equity	\$1,120
Acadian Geared Sustainable Global Equity	\$1,345
CFS Geared Share	\$1,165

#### FirstChoice Wholesale Retirement Pension

Option name	Cost of product
CFS Multi-Manager Multi-Sector	
CFS Defensive	\$470
CFS Conservative	\$540
CFS Diversified	\$550
CFS Moderate	\$570
CFS Balanced	\$580
CFS Growth	\$605
CFS High Growth	\$625
CFS Geared Growth Plus	\$1,240
CFS Multi-Manager Single-Sector	
CFS Fixed Interest	\$430
CFS Alternatives	\$1,225
CFS Australian Share	\$550
CFS Australian Small Companies	\$770
CFS Global Share	\$645
CFS Global Share – Hedged	\$730

	product	Option name	
Option name	product	Option name	product
CFS Asian Share	\$830	Moderate	
CFS Emerging Markets	\$780	AZ Sestante Diversified	\$490
CFS Property Securities	\$490	Context Capital Medium Term	\$510
CFS Global Property Securities	\$680	Evidentia Medium Term	\$445
CFS Global Infrastructure Securities	\$695	First Sentier Balanced	\$490
CFS Geared Australian Share	\$1,200	Perpetual Diversified Growth	\$680
CFS Geared Global Share	\$1,055	Growth	
CFS ETF Exposure Series		First Sentier Diversified	\$545
CFS ETF Exposure Series: US Treasury Bills	\$235	Pendal Sustainable Balanced	\$615
CFS ETF Exposure Series: Physical Gold	\$325	Perpetual Balanced Growth	\$690
CFS ETF Exposure Series: All-World ex-US Shares	\$165	Diversified Real Return	
CFS ETF Exposure Series: US Shares	\$145	Perpetual Diversified Real Return	\$625
CFS Lifestage options		Schroder Real Return	\$600
CFS Lifestage 1945-49	\$340	High Growth	
CFS Lifestage 1950-54	\$335	AZ Sestante Growth	\$570
CFS Lifestage 1955-59	\$335	Context Capital Long Term	\$515
CFS Lifestage 1960-64	\$340	Evidentia Long Term	\$500
CFS Sustainability		First Sentier High Growth	\$625
CFS Thrive+ Sustainable Growth	\$650	Single Manager Single-Sector	
CFS Enhanced Index Series		Cash And Deposits	
CFS Enhanced Index Conservative	\$335	FirstRate Saver	\$350
CFS Enhanced Index Diversified	\$350	FirstRate Saver Non-Auto-rebalancing	\$350
CFS Enhanced Index Moderate	\$360	FirstRate Term Deposits	\$0
CFS Enhanced Index Balanced	\$370	Enhanced Cash	
CFS Enhanced Index Growth	\$385	CFS Enhanced Cash	\$180
CFS Enhanced Index High Growth	\$405	First Sentier Strategic Cash	\$195
CFS Index Series		Short Duration Fixed Interest	
CFS Index Conservative	\$185	First Sentier Global Credit Income	\$365
CFS Index Diversified	\$185	Franklin Australian Absolute Return Bond	\$410
CFS Index Moderate	\$185	Kapstream Absolute Return Income	\$470
CFS Index Balanced	\$185	Macquarie Income Opportunities	\$460
CFS Index Growth	\$185	Mutual Income	\$315
CFS Index High Growth	\$185	Perpetual Diversified Income	\$475
CFS Index Australian Bond	\$170	PM Capital Enhanced Yield	\$525
CFS Index Global Bond	\$210	Schroder Absolute Return Income	\$460
CFS Index Australian Share	\$170	Yarra Enhanced Income	\$415
CFS Index Global Share	\$180	Diversified Fixed Interest	
CFS Index Global Share – Hedged	\$210	Affirmative Global Impact Bond	\$535
CFS Index Property Securities	\$170	Bentham Global Income	\$470
CFS Index Global Property Securities	\$195	Brandywine Global Income Optimiser	\$495
CFS Index Global Listed Infrastructure Securities	\$195	Colchester Global Government Bond	\$480
CFS Geared Index Australian Share	\$560	First Sentier Diversified Fixed Interest	\$310
CFS Geared Index Global Share	\$570	PIMCO Diversified Fixed Interest	\$395
Other Options		PIMCO Global Bond	\$400
Alternative Income		T. Rowe Price Dynamic Global Bond	\$475
Acadian Defensive Income	\$330	UBS Diversified Fixed Income	\$400
First Sentier Target Return Income	\$330	Australian Fixed Interest	
Pendal Monthly Income Plus	\$525	First Sentier Australian Bond	\$245
Conservative		Janus Henderson Tactical Income	\$375
AZ Sestante Conservative	\$405	Pendal Sustainable Australian Fixed Interest	\$370
Context Capital Short Term	\$440	PIMCO Australian Bond	\$370
First Sentier Conservative	\$425	Western Asset Australian Bond	\$335
Perpetual Conservative Growth	\$610		

Option name	Cost o produc
Alternatives	
Aspect Absolute Return	\$1,160
Aspect Diversified Futures	\$2,490
Lower Volatility Share	
AB Managed Volatility Equities	\$645
Acadian Global Managed Volatility Equity	\$460
First Sentier Equity Income	\$63!
Merlon Australian Share Income	\$650
State Street Australian Equity	\$520
Australian Share	
Acadian Australian Equity	\$42!
Airlie Australian Share	\$52
Alphinity Sustainable Share	\$610
Antares Ex-20 Australian Equities	\$60!
Ausbil Active Sustainable Equity	\$525
Ausbil Australian Active Equity	\$520
Bennelong Ex-20 Australian Equities	\$890
DNR Capital Australian Equities High Conviction	\$52
DNR Capital Australian Equity Income	\$52
Fidelity Australian Equities	\$54!
First Sentier Concentrated Australian Share	\$49!
First Sentier Imputation	\$500
Investors Mutual Australian Share	\$620
Lazard Select Australian Equity	\$550
Pendal Australian Share	\$52
Pendal Sustainable Australian Share	\$52
Perennial Value Australian Share	\$630
Perpetual Australian Share	\$660
Perpetual Industrial Share	\$690
Realindex Australian Share Value	\$320
Schroder Australian Equity	\$520
Solaris Core Australian Equity	\$54!
T. Rowe Price Australian Equity	\$550
WaveStone Australian Share	\$54!
Australian Share – Small Companies	
Ausbil Australian Emerging Leaders	\$760
Celeste Australian Small Companies	\$560
Eiger Australian Small Companies	\$1,61
First Sentier Australian Small Companies	\$570
First Sentier Developing Companies	\$700
First Sentier Future Leaders	\$80
OC Premium Small Companies	\$1,22
Realindex Australian Small Companies Value	\$42
Global Share	
Acadian Sustainable Global Equity	\$525
Antipodes Global	\$880
Baillie Gifford Sustainable Growth	\$510
Baillie Gifford Long Term Global Growth	\$550
Barrow Hanley Concentrated Global Share	\$62
Barrow Hanley Global Share	\$690
Epoch Global Equity Shareholder Yield	\$690
GQG Partners Global Equity	\$500

	Cost of
Option name	Cost of product
GQG Partners Global Equity – Hedged	\$515
Hyperion Global Growth Companies	\$1,190
Intermede Global Equities	\$595
Ironbark Royal London Concentrated Global Share	\$650
Ironbark Royal London Core Global Share	\$425
Magellan Global Share	\$755
Magellan Global Share - Hedged	\$760
MFS Global Equity	\$625
Nanuk New World	\$575
Pendal Global Select	\$600
Realindex Global Share Value	\$375
Realindex Global Share Value - Hedged	\$390
Stewart Investors Worldwide Leaders Sustainability	\$600
Stewart Investors Worldwide Sustainability	\$525
Talaria Global Equity	\$675
T. Rowe Price Global Equity	\$665
T. Rowe Price Global Equity – Hedged	\$680
Global Share – Emerging Markets	
Fidelity Asia	\$710
Pendal Global Emerging Market Opportunities	\$800
Platinum Asia	\$1,030
Realindex Emerging Markets Value	\$485
Stewart Investors Global Emerging Markets Leaders Sustainability	\$665
Specialist Share	
Acadian Australian Equity Long Short	\$590
Acadian Global Equity Long Short	\$720
Bell Global Emerging Companies	\$810
CFS Global Health & Biotechnology	\$615
CFS Global Small Companies	\$740
CFS Global Technology & Communications	\$685
Janus Henderson Global Natural Resources	\$810
L1 Capital Catalyst	\$720
Perpetual Share-Plus Long-Short	\$735
Platinum International	\$985
PM Capital Global Companies	\$1,580
Sage Capital Equity Plus	\$740
Australian Property and Infrastructure Securities	
First Sentier Property Securities	\$425
Ironbark Property Securities	\$450
Martin Currie Real Income	\$530
Pendal Property Investment	\$545
Global Property and Infrastructure Securities	
First Sentier Global Listed Infrastructure	\$740
First Sentier Global Property Securities	\$655
Macquarie Global Listed Real Estate	\$675
Magellan Infrastructure	\$780
Quay Global Real Estate – Unhedged	\$510
Resolution Capital Global Property Securities	\$680
Geared Acadian Coared Australian Equity	¢1 100
Acadian Geared Australian Equity	\$1,100 \$1,385
Acadian Geared Sustainable Global Equity  CFS Geared Share	\$1,385
or 5 deared strate	Ψ1,140

#### FirstChoice Wholesale Pre-Retirement Pension

	Cost of
Option name	product
CFS Multi-Manager Multi-Sector	
CFS TTR Defensive	\$470
CFS TTR Conservative	\$540
CFS TTR Diversified	\$555
CFS TTR Moderate	\$570
CFS TTR Balanced	\$590
CFS TTR Growth	\$610
CFS TTR High Growth	\$630
CFS Multi-Manager Single-Sector	
CFS TTR Fixed Interest	\$430
CFS TTR Alternatives	\$1,225
CFS TTR Australian Share	\$560
CFS TTR Australian Small Companies	\$765
CFS TTR Global Share	\$645
CFS TTR Emerging Markets	\$795
CFS TTR Property Securities	\$500
CFS TTR Global Infrastructure Securities	\$700
CFS Lifestage options	
CFS TTR Lifestage 1955-59	\$335
CFS TTR Lifestage 1960-64	\$340
CFS Sustainability	
CFS TTR Thrive+ Sustainable Growth	\$645
CFS Enhanced Index Series	
CFS TTR Enhanced Index Conservative	\$340
CFS TTR Enhanced Index Diversified	\$355
CFS TTR Enhanced Index Moderate	\$365
CFS TTR Enhanced Index Balanced	\$380
CFS TTR Enhanced Index Growth	\$390
CFS TTR Enhanced Index High Growth	\$415
CFS Index	
CFS TTR Index Conservative	\$190
CFS TTR Index Diversified	\$190
CFS TTR Index Moderate	\$185
CFS TTR Index Balanced	\$185
CFS TTR Index Growth	\$185
CFS TTR Index High Growth	\$190
CFS TTR Index Australian Bond	\$170
CFS TTR Index Global Bond	\$215
CFS TTR Index Australian Share	\$175
CFS TTR Index Global Share	\$180
CFS TTR Index Global Share – Hedged	\$210
CFS TTR Index Property Securities	\$170
CFS TTR Index Global Property Securities	\$195
CFS TTR Index Global Listed Infrastructure Securities	\$195
Other Multi Sector	
Alternative Income	
Acadian TTR Defensive Income	\$355
Pendal TTR Monthly Income Plus	\$525
•	

Option name	Cost of product
Conservative	product
AZ Sestante TTR Conservative	\$430
Context Capital TTR Short Term	\$440
First Sentier TTR Conservative	\$430
Perpetual TTR Conservative Growth	\$610
Moderate	
AZ Sestante TTR Diversified	\$495
Context Capital TTR Medium Term	\$510
Evidentia TTR Medium Term	\$445
First Sentier TTR Balanced	\$485
Perpetual TTR Diversified Growth	\$710
Growth	7. = 0
First Sentier TTR Diversified	\$555
Perpetual TTR Balanced Growth	\$715
Diversified Real Return	
Perpetual TTR Diversified Real Return	\$625
Schroder TTR Real Return	\$600
High Growth	
AZ Sestante TTR Growth	\$525
Context Capital TTR Long Term	\$515
Evidentia TTR Long Term	\$500
Single Manager Single-Sector	
Cash And Deposits	
FirstRate TTR Saver	\$350
FirstRate TTR Saver Non-Auto-rebalancing	\$350
Enhanced Cash	
First Sentier TTR Strategic Cash	\$195
Short Duration Fixed Interest	
First Sentier TTR Global Credit Income	\$365
Franklin TTR Australian Absolute Return Bond	\$410
Kapstream TTR Absolute Return Income	\$470
Macquarie TTR Income Opportunities	\$460
Mutual TTR Income	\$315
Perpetual TTR Diversified Income	\$475
PM Capital TTR Enhanced Yield	\$500
Schroder TTR Absolute Return Income	\$460
Yarra TTR Enhanced Income	\$415
Diversified Fixed Interest	
Bentham TTR Global Income	\$470
Brandywine TTR Global Income Optimiser	\$495
Colchester TTR Global Government Bond	\$480
First Sentier TTR Diversified Fixed Interest	\$310
PIMCO TTR Diversified Fixed Interest	\$395
PIMCO TTR Global Bond	\$400
T. Rowe Price TTR Dynamic Global Bond	\$475
UBS TTR Diversified Fixed Income	\$400

Option name	Cost of product
Australian Fixed Interest	
First Sentier TTR Australian Bond	\$250
Janus Henderson TTR Tactical Income	\$375
Pendal TTR Sustainable Australian Fixed Interest	\$375
PIMCO TTR Australian Bond	\$370
Western Asset TTR Australian Bond	\$335
Alternatives	
Aspect TTR Diversified Futures	\$2,450
Lower Volatility Share	
Acadian TTR Global Managed Volatility Equity	\$475
First Sentier TTR Equity Income	\$660
Merlon TTR Australian Share Income	\$680
State Street TTR Australian Equity	\$525
Australian Share	
Alphinity TTR Sustainable Share	\$625
Antares TTR Ex-20 Australian Equities	\$605
Ausbil TTR Australian Active Equity	\$525
Bennelong TTR Ex-20 Australian Equities	\$895
DNR Capital TTR Australian Equities High Conviction	\$525
Fidelity TTR Australian Equities	\$550
First Sentier TTR Concentrated Australian Share	\$515
First Sentier TTR Imputation	\$520
Investors Mutual TTR Australian Share	\$630
Lazard TTR Select Australian Equity	\$575
Pendal TTR Australian Share	\$540
Perennial Value TTR Australian Share	\$640
Perpetual TTR Australian Share	\$680
Perpetual TTR Industrial Share	\$705
Realindex TTR Australian Share Value	\$320
Schroder TTR Australian Equity	\$535
T. Rowe Price TTR Australian Equity	\$550
WaveStone TTR Australian Share	\$555
Australian Share – Small Companies	
Ausbil TTR Australian Emerging Leaders	\$695
First Sentier TTR Australian Small Companies	\$580
OC TTR Premium Small Companies	\$1,055

	Cost of
Option name	product
Global Share	4
Baillie Gifford TTR Long Term Global Growth	\$555
Barrow Hanley TTR Global Share	\$670
Epoch TTR Global Equity Shareholder Yield	\$695
GQG Partners TTR Global Equity	\$500
GQG Partners TTR Global Equity – Hedged	\$515
Intermede TTR Global Equities	\$595
Ironbark Royal London TTR Concentrated Global Share	\$655
Ironbark Royal London TTR Core Global Share	\$425
Magellan TTR Global Share	\$750
Magellan TTR Global Share – Hedged	\$755
MFS TTR Global Equity	\$625
Nanuk TTR New World	\$575
Pendal TTR Global Select	\$600
Realindex TTR Global Share Value	\$375
Realindex TTR Global Share Value – Hedged	\$390
Stewart Investors TTR Worldwide Sustainability	\$525
Talaria TTR Global Equity	\$690
T. Rowe Price TTR Global Equity	\$670
T. Rowe Price TTR Global Equity – Hedged	\$685
Global Share – Emerging Markets	
Pendal TTR Global Emerging Market Opportunities	\$815
Platinum TTR Asia	\$1,030
Specialist Share	
Bell TTR Global Emerging Companies	\$745
L1 Capital TTR Catalyst	\$720
Perpetual TTR Share-Plus Long-Short	\$735
Platinum TTR International	\$985
Sage Capital TTR Equity Plus	\$740
Australian Property and Infrastructure Securities	
Pendal TTR Property Investment	\$555
Global Property and Infrastructure Securities	
First Sentier TTR Global Listed Infrastructure	\$755
First Sentier TTR Global Property Securities	\$665
Macquarie TTR Global Listed Real Estate	\$675
Magellan TTR Infrastructure	\$785
Quay TTR Global Real Estate – Unhedged	\$510
Resolution Capital TTR Global Property Securities	\$680
Geared	
CFS TTR Geared Share	\$1,180

## Additional explanation of fees and costs

## Fees and costs – FirstChoice Wholesale Personal Super

Option name	Total administration and investment fees and costs (p.a.)	= fees and +	Investment fees and costs (p.a.) <sup>2</sup>	Performance fee (p.a.) <sup>1</sup>	Buy/sell spread (%) <sup>6</sup>
CFS Multi-Manager Multi-Sector (These investment	options are located in t	he Investment Optio	ns Menu.)		
CFS Defensive	0.94%	0.20%	0.74%		0.15
CFS Conservative	1.04% <sup>1</sup>	0.20%	0.81%	0.03%1	0.15
CFS Diversified	1.07%1	0.20%	0.84%	0.03%1	0.15
CFS Moderate	1.09%1	0.20%	0.86%	0.03%1	0.15
CFS Balanced	1.13%¹	0.20%	0.89%	0.04%1	0.15
CFS Growth	1.15%¹	0.20%	0.91%	0.04%1	0.15
CFS High Growth	1.19%	0.20%	0.99%		0.15
CFS Geared Growth Plus <sup>3</sup>			1.04%(g)/2.13%(n)		0.10-0.30
CFS Multi-Manager Single-Sector (These investment	<u> </u>				0.10
CFS Fixed Interest	0.86%	0.20%	0.66%		0.20
CFS Alternatives	2.19%¹	0.20%	1.53%	0.46%1	0.10
CFS Australian Share	1.05%	0.20%	0.85%	0.4070	0.15
CFS Australian Small Companies	1.34%	0.20%	1.14%		0.13
CFS Global Share	1.25%	0.20%	1.05%		0.20
CFS Global Share – Hedged					
<u> </u>	1.41%	0.20%	1.21%		0.10
CFS Asian Share	1.61%	0.20%	1.41%		0.20
CFS Emerging Markets	1.56%	0.20%	1.36%		0.20
CFS Property Securities	0.94%	0.20%	0.74%		0.20
CFS Global Property Securities	1.32%	0.20%	1.12%		0.10
CFS Global Infrastructure Securities	1.32%	0.20%	1.12%		0.10
CFS Geared Australian Share <sup>3</sup>	<u> </u>		0.94%(g)/2.07%(n)		0.05-0.15
CFS Geared Global Share <sup>3</sup>			1.05%(g)/1.55%(n)		0.10-0.16
CFS ETF Exposure Series (These investment option	s are located in the Inve		nu.)		
CFS ETF Exposure Series: US Treasury Bills	0.47%5	0.20%	0.27%5		0.10
CFS ETF Exposure Series: Physical Gold	0.65%5	0.20%	0.45%5		0.10
CFS ETF Exposure Series: All-World ex-US Shares	0.33%5	0.20%	0.13%5		0.10
CFS ETF Exposure Series: US Shares	0.29%5	0.20%	0.09%5		0.10
CFS Lifestage options (These investment options are	located in the Investm	ent Options Menu.)			
CFS Lifestage 1945-49	0.61%5	0.20%	0.41%5		0.10
CFS Lifestage 1950-54	0.61%5	0.20%	0.41%5		0.10
CFS Lifestage 1955-59	0.61%5	0.20%	0.41%5		0.10
CFS Lifestage 1960-64	0.62%5	0.20%	0.42% 5		0.10
CFS Lifestage 1965-69	0.61%1,5	0.20%	0.41%5	0.00%1,5	0.10
CFS Lifestage 1970-74	0.61%1,5	0.20%	0.41%5	0.00%1,5	0.10
CFS Lifestage 1975-79	0.61%1,5	0.20%	0.41%5	0.00%1,5	0.10
CFS Lifestage 1980-84	0.61%1,5	0.20%	0.41%5	0.00%1,5	0.10
CFS Lifestage 1985-89	0.61%1,5	0.20%	0.41%5	0.00%1,5	0.10
CFS Lifestage 1990-94	0.61%1,5	0.20%	0.41%5	0.00%1,5	0.10
CFS Lifestage 1995-99	0.61%1,5	0.20%	0.41%5	0.00%1,5	0.10
CFS Lifestage 2000-04	0.61%1,5	0.20%	0.40%5	0.01%1,5	0.10
CFS Lifestage 2005-09	0.62%1,5	0.20%	0.41%5	0.01%1,5	0.10
CFS Sustainability (This investment option is locate					
CFS Thrive+ Sustainable Growth	1.04% <sup>1, 5</sup>	0.20%	0.70%5	0.14% <sup>1, 5</sup>	0.10
CFS Index Series (These investment options are loc			0.7070	U.17/0	0.10
CFS Enhanced Index Conservative	0.66%	0.20%	0.46%		0.10
CFS Enhanced Index Conservative  CFS Enhanced Index Diversified	0.70%	0.20%	0.46%		
					0.10
CFS Enhanced Index Moderate	0.72%	0.20%	0.52%		0.10

Option name	Total administration and investment fees and costs (p.a.)		Investment fees and costs (p.a.) <sup>2</sup>	Performance fee (p.a.) <sup>1</sup>	Buy/sell spread (%) <sup>6</sup>
CFS Index Series (These investment options are lo	cated in the Investment	Options Menu.)			
CFS Enhanced Index Balanced	0.74%	0.20%	0.54%		0.10
CFS Enhanced Index Growth	0.77%	0.20%	0.57%		0.10
CFS Enhanced Index High Growth	0.81%	0.20%	0.61%		0.10
CFS Index Conservative	0.36%	0.20%	0.16%		0.05
CFS Index Diversified	0.37%	0.20%	0.17%		0.05
CFS Index Moderate	0.37%	0.20%	0.17%		0.10
CFS Index Balanced	0.37%	0.20%	0.17%		0.10
CFS Index Growth	0.37%	0.20%	0.17%		0.10
CFS Index High Growth	0.37%	0.20%	0.17%		0.05
CFS Index Australian Bond	0.34%	0.20%	0.14%		0.10
CFS Index Global Bond	0.42%	0.20%	0.22%		0.10
CFS Index Australian Share	0.35%	0.20%	0.15%		0.05
CFS Index Global Share	0.36%	0.20%	0.16%		0.05
CFS Index Global Share – Hedged	0.42%	0.20%	0.22%		0.05
CFS Index Global Share – Heugeu  CFS Index Property Securities	0.34%	0.20%	0.22%		0.05
, ,					
CFS Index Global Property Securities	0.39%	0.20%	0.19%		0.05
CFS Index Global Listed Infrastructure Securities	0.39%	0.20%	0.19%		0.05
CFS Geared Index Australian Share <sup>3</sup>	0.52%(g)/1.13%(n) <sup>3</sup>				0.05-0.20
CFS Geared Index Global Share <sup>3</sup>	0.54%(g)/1.14%(n) <sup>3</sup>				0.05-0.20
Single-Manager Multi-Sector (These investment opt	tions are located in the I	nvestment Options I	Menu.)		
Alternative Income					
Acadian Defensive Income	0.64%	0.20%	0.44%		0.10
First Sentier Target Return Income	0.66%1	0.20%	0.40%	0.06%1	0.15
Pendal Monthly Income Plus	1.05%	0.20%	0.85%		0.15
Conservative					
AZ Sestante Conservative	0.80%1	0.20%	0.55%	0.05%1	0.10
Context Capital Short Term	0.84% <sup>1,5</sup>	0.20%	0.64%5	0.00%1	0.10
First Sentier Conservative	0.82%	0.20%	0.62%		0.10
Perpetual Conservative Growth	1.22%	0.20%	1.02%		0.25
Moderate					
AZ Sestante Diversified	0.95%1	0.20%	0.65%	0.10%1	0.10
Context Capital Medium Term	0.99%1,5	0.20%5	0.79%5	0.00%1	0.10
Evidentia Medium Term	0.89%1,5	0.20%5	0.69%5	0.00%1	0.10
First Sentier Balanced	0.92%	0.20%	0.72%		0.15
Perpetual Diversified Growth	1.35%	0.20%	1.15%		0.25
Growth					
First Sentier Diversified	1.03%	0.20%	0.83%		0.20
Pendal Sustainable Balanced	1.20%5	0.20%	1.00%5		0.20
Perpetual Balanced Growth	1.38%	0.20%	1.18%		0.25
Diversified Real Return					
Perpetual Diversified Real Return	1.25%5	0.20%	1.05%5		0.15
Schroder Real Return	1.20%	0.20%	1.00%		0.20
High Growth					
AZ Sestante Growth	1.07%1	0.20%	0.76%	0.11%1	0.10
Context Capital Long Term	0.99%1,5	0.20%	0.79%5	0.00%1	0.10
Evidentia Long Term	0.99%1,5	0.20%	0.79%5	0.00%1	0.10
First Sentier High Growth	1.20%	0.20%	1.00%	00,0	0.15
Single Manager Single Sector (These investment o					0.13
STREET THE PROPERTY OF THE SECOND OF THE SEC	parono are tocated in the	zvestiment Options	, , , , , , , , , , , , , , , , , , ,		
Cash and Deposits			, <u> </u>		

Refer to page 22 for footnotes 1–7.

Option name	Total administration and investment fees and costs (p.a.)	Administration fees and costs (p.a.)	Investment fees and costs (p.a.) <sup>2</sup>	Performance fee (p.a.) <sup>1</sup>	Buy/sel spread (%) <sup>6</sup>
FirstRate Saver Non-Auto-rebalancing	0.35% to 0.70% <sup>5,7</sup>	0.35% to 0.70% <sup>7</sup>	0.00%5		nil
FirstRate Term Deposits	0.00%	0.00%	0.00%		nil
Enhanced Cash					
CFS Enhanced Cash	0.36%5	0.20%	0.16%5		nil
First Sentier Strategic Cash	0.39%	0.20%	0.19%		nil
Short Duration Fixed Interest					
First Sentier Global Credit Income	0.73%	0.20%	0.53%		0.15
Franklin Australian Absolute Return Bond	0.82%	0.20%	0.62%		0.10
Kapstream Absolute Return Income	0.94%	0.20%	0.74%		0.10
Macquarie Income Opportunities	0.91%	0.20%	0.71%		0.15
Mutual Income	0.63%5	0.20%	0.43%5		nil
Perpetual Diversified Income	0.95%	0.20%	0.75%		0.15
PM Capital Enhanced Yield	1.01%1	0.20%	0.55%	0.26%1	0.10
Schroder Absolute Return Income	0.92%	0.20%	0.72%	0.2070	0.20
Yarra Enhanced Income	0.80%5	0.20%	0.60%5		0.10
Diversified Fixed Interest	3.3370	3.2370	3.3373		0.10
Affirmative Global Impact Bond	1.07%	0.20%	0.87%		0.10
Bentham Global Income	0.93%5	0.20%	0.73%		0.10
Brandywine Global Income Optimiser	0.99%	0.20%	0.79%		0.36
Colchester Global Government Bond	0.95%	0.20%	0.75%		0.10
First Sentier Diversified Fixed Interest	0.62%	0.20%	0.42%		0.10
PIMCO Diversified Fixed Interest	0.79%	0.20%	0.42%		0.20
PIMCO Global Bond	0.80%	0.20%	0.60%		0.10
T. Rowe Price Dynamic Global Bond	0.65%5	0.20%	0.45%5		0.15
UBS Diversified Fixed Income  Australian Fixed Interest	0.80%	0.20%	0.60%		0.15
	0.400/	0.200/	0.200/		0.10
First Sentier Australian Bond	0.49%	0.20%	0.29%		0.10
Janus Henderson Tactical Income	0.70%5	0.20%	0.50%5		0.10
Pendal Sustainable Australian Fixed Interest	0.74%	0.20%	0.54%		0.10
PIMCO Australian Bond	0.74%	0.20%	0.54%		0.10
Western Asset Australian Bond	0.67%5	0.20%	0.47%5		0.10
Alternatives					
Aspect Absolute Return	1.75%¹	0.20%	0.90%	0.65%1	nil
Aspect Diversified Futures	4.81%1	0.20%	2.58%	2.03%1	nil
Lower Volatility Share					
AB Managed Volatility Equities	0.80%5	0.20%	0.60%5		0.10
Acadian Global Managed Volatility Equity	0.90%	0.20%	0.70%		0.05
First Sentier Equity Income	1.26%	0.20%	1.06%		0.05
Merlon Australian Share Income	1.22%	0.20%	1.02%		0.15
State Street Australian Equity	1.05%	0.20%	0.85%		0.05
Australian Share					
Acadian Australian Equity	0.85%	0.20%	0.65%		0.05
Airlie Australian Share	1.05%5	0.20%	0.85%5		0.10
Alphinity Sustainable Share	1.19%	0.20%	0.99%		0.10
Antares Ex-20 Australian Equities	1.10%5	0.20%	0.90%5		0.15
Ausbil Active Sustainable Equity	1.04%	0.20%	0.84%		0.10
Ausbil Australian Active Equity	1.06%	0.20%	0.86%		0.15
Bennelong Ex-20 Australian Equities	1.69% <sup>1</sup>	0.20%	0.94%	0.55%1	0.20
DNR Capital Australian Equities High Conviction	<b>1.05</b> % <sup>5</sup>	0.20%	0.85%5		0.20
DNR Capital Australian Equity Income	1.05%5	0.20%	0.85%5		0.20
Fidelity Australian Equities	1.11%	0.20%	0.91%		0.10

Option name	Total administration and investment fees and costs (p.a.)	Administration fees and costs (p.a.)	Investment fees + and costs (p.a.) <sup>2</sup>	Performance fee (p.a.) <sup>1</sup>	Buy/sell spread (%) <sup>6</sup>
First Sentier Concentrated Australian Share	0.99%	0.20%	0.79%		0.10
First Sentier Imputation	1.00%	0.20%	0.80%		0.15
Investors Mutual Australian Share	1.25%	0.20%	1.05%		0.20
Lazard Select Australian Equity	1.07%	0.20%	0.87%		0.10
Pendal Australian Share	1.05%	0.20%	0.85%		0.15
Pendal Sustainable Australian Share	1.05%	0.20%	0.85%		0.10
Perennial Value Australian Share	1.05%	0.20%	0.85%		0.20
Perpetual Australian Share	1.27%	0.20%	1.07%		0.15
Perpetual Industrial Share	1.27%	0.20%	1.07%		0.15
Realindex Australian Share Value	0.64%	0.20%	0.44%		0.05
Schroder Australian Equity	1.06%	0.20%	0.86%		0.15
Solaris Core Australian Equity	1.05%	0.20%	0.85%		0.15
T. Rowe Price Australian Equity	0.99%	0.20%	0.79%		0.10
WaveStone Australian Share	1.06%	0.20%	0.86%		0.15
Australian Share – Small Companies					
Ausbil Australian Emerging Leaders	1.14%1	0.20%	0.94%	0.00%1	0.15
Celeste Australian Small Companies	1.04%1	0.20%	0.84%	0.00%1	0.30
Eiger Australian Small Companies	2.79%1	0.20%	1.05%	1.54% <sup>1</sup>	0.20
First Sentier Australian Small Companies	1.14%	0.20%	0.94%		0.15
First Sentier Developing Companies	1.34%	0.20%	1.14%		0.20
First Sentier Future Leaders	1.34%	0.20%	1.14%		0.20
OC Premium Small Companies	2.10%1	0.20%	1.19%	$0.71\%^{1}$	0.20
Realindex Australian Small Companies Value	0.84%	0.20%	0.64%		0.05
Global Share					
Acadian Sustainable Global Equity Fund	1.01%	0.20%	0.81%		0.05
Antipodes Global	1.65%1	0.20%	1.42%	0.03%1	0.10
Baillie Gifford Sustainable Growth	1.01%	0.20%	0.81%		0.10
Baillie Gifford Long Term Global Growth	1.10%	0.20%	0.90%		0.05
Barrow Hanley Concentrated Global Share	1.25%5	0.20%	1.05%5		0.10
Barrow Hanley Global Share	1.36%	0.20%	1.16%		0.10
Epoch Global Equity Shareholder Yield	1.35%	0.20%	1.15%		0.05
GQG Partners Global Equity	1.00%5	0.20%	0.80%5		0.10
GQG Partners Global Equity – Hedged	1.03%5	0.20%	0.83%5		0.10
Hyperion Global Growth Companies	3.41%1	0.20%	0.80%	2.41% <sup>1</sup>	0.15
Intermede Global Equities	1.19%5	0.20%	0.99%5		0.10
Ironbark Royal London Concentrated Global Share	1.32%	0.20%	1.12%		0.10
Ironbark Royal London Core Global Share	0.85%5	0.20%	0.65%5		0.15
Magellan Global Share	1.50%	0.20%	1.30%		0.05
Magellan Global Share – Hedged	1.51%	0.20%	1.31%		0.05
MFS Global Equity	1.25%	0.20%	1.05%		0.05
Nanuk New World	1.15%5	0.20%	0.95%5		0.20
Pendal Global Select	1.15%5	0.20%	0.95%5		0.10
Realindex Global Share Value	0.75%	0.20%	0.55%		0.10
Realindex Global Share Value - Hedged	0.78%	0.20%	0.58%		0.10
Stewart Investors Worldwide Leaders Sustainability	1.23%	0.20%	1.03%		0.10
Stewart Investors Worldwide Sustainability	1.05%	0.20%	0.85%		0.10
Talaria Global Equity	1.35%	0.20%	1.15%		0.10
T. Rowe Price Global Equity	1.30%	0.20%	1.10%		0.20
T. Rowe Price Global Equity – Hedged	1.30%	0.20%	1.10%		0.05

Option name	Total administration and investment fees and costs (p.a.)		Investment fees and costs (p.a.) <sup>2</sup>	Performance fee (p.a.) <sup>1</sup>	Buy/sell spread (%) <sup>6</sup>
Global Share – Emerging Markets	· · · · · · · · · · · · · · · · · · ·	- Cook (piul)	- Control (press)	· · · · · · · · · · · · · · · · · · ·	(70)
Fidelity Asia	1.42%	0.20%	1.22%		0.15
Pendal Global Emerging Market Opportunities	1.60%	0.20%	1.40%		0.15
Platinum Asia	2.02%	0.20%	1.82%		0.15
Realindex Emerging Markets Value	0.90%	0.20%	0.70%		0.10
Stewart Investors Global Emerging Markets Leaders Sustainability	1.29%	0.20%	1.09%		0.15
Specialist Share					
Acadian Australian Equity Long Short	1.16%	0.20%	0.96%		0.15
Acadian Global Equity Long Short	1.31%	0.20%	1.11%		0.05
Bell Global Emerging Companies	1.62%	0.20%	1.42%		0.15
CFS Global Health & Biotechnology	1.22%	0.20%	1.02%		0.05
CFS Global Small Companies	1.36%	0.20%	1.16%		0.10
CFS Global Technology & Communications	1.27%	0.20%	1.07%		0.05
Janus Henderson Global Natural Resources	1.22%	0.20%	1.02%		0.10
L1 Capital Catalyst	1.44% <sup>1, 5</sup>	0.20%	1.24%5	$0.00\%^{1}$	0.15
Perpetual Share-Plus Long-Short	<b>1.19%</b> <sup>1, 5</sup>	0.20%	0.99%5	$0.00\%^{1}$	0.20
Platinum International	1.92%	0.20%	1.72%		0.10
PM Capital Global Companies	3.25% <sup>1</sup>	0.20%	1.05%	2.00%	0.25
Sage Capital Equity Plus	1.10%1,5	0.20%	0.90%5	0.00%1,5	0.20
Australian Property and Infrastructure Securities					
First Sentier Property Securities	0.85%	0.20%	0.65%		0.10
Ironbark Property Securities	0.85%	0.20%	0.65%		0.05
Martin Currie Real Income	1.04%	0.20%	0.84%		0.10
Pendal Property Investment	1.09%	0.20%	0.89%		0.15
Global Property and Infrastructure Securities					
First Sentier Global Listed Infrastructure	1.47%	0.20%	1.27%		0.10
First Sentier Global Property Securities	1.28%	0.20%	1.08%		0.10
Macquarie Global Listed Real Estate	1.35%	0.20%	1.15%		0.15
Magellan Infrastructure	1.56% <sup>1</sup>	0.20%	1.16%	$0.20\%^{1}$	0.10
Quay Global Real Estate – Unhedged	1.02% <sup>1, 5</sup>	0.20%	0.82%5	0.00%1,5	0.15
Resolution Capital Global Property Securities	1.36%	0.20%	1.16%		0.10
Geared					
Acadian Geared Australian Equity <sup>3</sup>	0.98%(g)/2.17%(n)	0.09%(g)/0.20%(n)	0.89%(g)/1.97%(n)		0.05-0.204
Acadian Geared Sustainable Global Equity <sup>3</sup>	1.24%(g)/2.63%(n)	0.09%(g)/0.20%(n)	1.15%(g)/2.43%(n)		0.05-0.154
CFS Geared Share <sup>3</sup>	1.06%(g)/2.32%(n)	0.09%(g)/0.20%(n)	0.97%(g)/2.12%(n)		0.20-0.504

These figures are inclusive of the net effect of GST and any related GST credits.

- 1 Refer to pages 33 to 34 for more details on the different types of performance fees, how they have been calculated and how they have been estimated in the assessment of fees and costs. This estimate is generally based on the average of the performance fees charged in the five previous financial years to 30 June 2023. As past performance is not a reliable indicator of future performance, the performance fee charged in the future may differ.
- 2 The fees and costs are estimates based on the costs incurred in the previous financial year. This excludes any performance fee which is shown separately in the next column.
- 3 The figures shown above for the geared share options express the investment and Total administration and investment fees and costs as a percentage of both the gross (g) and net (n) assets. Gross assets include assets acquired from borrowings and net assets exclude assets acquired from borrowings. The net fees reflect the level of gearing as a percentage at 30 June 2023. Your investment returns will reduce by the net Total administration and investment fees and costs. The net investment fees and costs will vary in line with the gearing level of the option. Borrowings include any exposure to borrowings from an option investing directly or indirectly into another managed investment scheme that borrows.
- 4 Buy/sell spreads depend on the specific gearing level of the option.
- 5 These options have not been in existence for 12 months (as at 30 June 2023). For these options, these are estimated figures. For any options with performance fees, we assume no outperformance.
- 6 These spreads may change without notice to you to reflect changing market conditions. Please refer to the 'Product Update' section of our website at www.cfs.com.au/product-updates for any changes to buy/sell spreads.
- 7. This fee range will be effective from 15 January 2024. Current fee range is 0.35% to 0.50%.

#### Fees and costs – FirstChoice Wholesale Retirement Pension

Option name	Total administration and investment fees and costs (p.a.)	= fees and +	Investment fees and costs (p.a.) <sup>2</sup>	Performance fee (p.a.) <sup>1</sup>	Buy/sell spread (%) <sup>6</sup>
CFS Multi-Manager Multi-Sector (These investment of	ptions are located in th	e Investment Optio	ns Menu.)		
CFS Defensive	0.94%	0.20%	0.74%		0.15
CFS Conservative	1.04%1	0.20%	0.81%	0.03%1	0.15
CFS Diversified	1.07% <sup>1</sup>	0.20%	0.84%	0.03%1	0.15
CFS Moderate	1.09%1	0.20%	0.86%	0.03%1	0.15
CFS Balanced	1.13%¹	0.20%	0.89%	0.04%1	0.15
CFS Growth	1.15%¹	0.20%	0.91%	0.04%1	0.15
CFS High Growth	1.19%	0.20%	0.99%		0.15
CFS Geared Growth Plus <sup>3</sup>		0.10%(g)/0.20%(n)	1.04%(g)/2.16%(n)		0.10-0.30
CFS Multi-Manager Single-Sector (These investment		•			
CFS Fixed Interest	0.86%	0.20%	0.66%		0.20
CFS Alternatives	2.21%¹	0.20%	1.54%	0.47%1	0.10
CFS Australian Share	1.04%	0.20%	0.84%	<b>01.17.70</b>	0.15
CFS Australian Small Companies	1.34%	0.20%	1.14%		0.20
CFS Global Share	1.25%	0.20%	1.05%		0.10
CFS Global Share – Hedged	1.42%	0.20%	1.22%		0.10
CFS Asian Share	1.61%	0.20%	1.41%		0.20
CFS Emerging Markets	1.56%	0.20%	1.36%		0.20
CFS Property Securities	0.94%	0.20%	0.74%		0.20
CFS Global Property Securities	1.32%	0.20%	1.12%		0.20
CFS Global Infrastructure Securities	1.32%	0.20%	1.12%		0.10
CFS Geared Australian Share <sup>3</sup>			0.94%(g)/2.04%(n)		0.05-0.15
CFS Geared Global Share <sup>3</sup>			1.06%(g)/1.57%(n)		0.10-0.16
CFS ETF Exposure Series (These investment options		•			0.10-0.10
CFS ETF Exposure Series (Triese investment options  CFS ETF Exposure Series: US Treasury Bills	0.47% <sup>5</sup>	0.20%	0.27% <sup>5</sup>		0.10
,					
CFS ETF Exposure Series: Physical Gold	0.65%5	0.20%	0.45%5		0.10
CFS ETF Exposure Series: All-World ex-US Shares CFS ETF Exposure Series: US Shares	0.33% <sup>5</sup>	0.20%	0.13% <sup>5</sup> 0.09% <sup>5</sup>		0.10
<u>'</u>			0.09%		0.10
CFS Lifestage options (These investment options are			0.440/5		0.40
CFS Lifestage 1945-49	0.61%5	0.20%	0.41%5		0.10
CFS Lifestage 1950-54	0.61%5	0.20%	0.41%5		0.10
CFS Lifestage 1955-59	0.61%5	0.20%	0.41%5		0.10
CFS Lifestage 1960-64	0.62%5	0.20%	0.42%5		0.10
CFS Sustainability (This investment option is located			0.700/5		
CFS Thrive+ Sustainable Growth	1.04% <sup>1, 5</sup>	0.20%	0.70%5	0.14% <sup>1, 5</sup>	0.10
CFS Enhanced Index Series (These investment optio					
CFS Enhanced Index Conservative	0.66%	0.20%	0.46%		0.10
CFS Enhanced Index Diversified	0.70%	0.20%	0.50%		0.10
CFS Enhanced Index Moderate	0.72%	0.20%	0.52%		0.10
CFS Enhanced Index Balanced	0.74%	0.20%	0.54%		0.10
CFS Enhanced Index Growth	0.77%	0.20%	0.57%		0.10
CFS Enhanced Index High Growth	0.81%	0.20%	0.61%		0.10
CFS Index Series (These investment options are locat					
CFS Index Conservative	0.36%	0.20%	0.16%		0.05
CFS Index Diversified	0.37%	0.20%	0.17%		0.05
CFS Index Moderate	0.37%	0.20%	0.17%		0.10
CFS Index Balanced	0.37%	0.20%	0.17%		0.10
CFS Index Growth	0.37%	0.20%	0.17%		0.10
CFS Index High Growth	0.37%	0.20%	0.17%		0.05
CFS Index Australian Bond	0.34%	0.20%	0.14%		0.10

Refer to page 27 for footnotes 1–7.

Option name	Total administration and investment fees and costs (p.a.)	Administration  fees and costs (p.a.)	Investment fees and costs (p.a.) <sup>2</sup>	+ Performance fee (p.a.) <sup>1</sup>	Buy/sell spread (%) <sup>6</sup>
CFS Index Global Bond	0.42%	0.20%	0.22%	<u> </u>	0.10
CFS Index Australian Share	0.34%	0.20%	0.14%		0.05
CFS Index Global Share	0.36%	0.20%	0.16%		0.05
CFS Index Global Share – Hedged	0.42%	0.20%	0.22%		0.05
CFS Index Property Securities	0.34%	0.20%	0.14%		0.05
CFS Index Global Property Securities	0.39%	0.20%	0.19%		0.05
CFS Index Global Listed Infrastructure Securities	0.39%	0.20%	0.19%		0.05
CFS Geared Index Australian Share <sup>3</sup>	0.52%(g)/1.12%(n) <sup>5</sup>		0.43%(g)/0.92%(n)	)5	0.05-0.20
CFS Geared Index Global Share <sup>3</sup>	0.54%(g)/1.14%(n) <sup>5</sup>				0.05-0.20
Other Options (These investment options are located					
Alternative Income	ш ор.				
Acadian Defensive Income	0.64%	0.20%	0.44%		0.10
First Sentier Target Return Income	0.66%1	0.20%	0.40%	0.06%1	0.15
Pendal Monthly Income Plus	1.05%	0.20%	0.85%	0.0070	0.15
Conservative	1.0070	0.2070	0.0070		0.10
AZ Sestante Conservative	0.80%1	0.20%	0.55%	$0.05\%^{1}$	0.10
Context Capital Short Term	0.84% <sup>1, 5</sup>	0.20%	0.64%5	0.00%1	0.10
First Sentier Conservative	0.82%	0.20%	0.62%	0.0070	0.10
Perpetual Conservative Growth	1.22%	0.20%	1.02%		0.15
Moderate	1,2270	0.2070	1.0270		0.25
AZ Sestante Diversified	0.96%1	0.20%	0.65%	$0.11\%^{1}$	0.10
	0.99%1,5	0.20%	0.79%	0.00%1	0.10
Context Capital Medium Term					
Evidentia Medium Term	0.89% <sup>1, 5</sup>	0.20%	0.69%5	0.00%1	0.10
First Sentier Balanced	0.92%	0.20%	0.72%		0.15
Perpetual Diversified Growth	1.36%	0.20%	1.16%		0.25
Growth	4.000/	0.000/	0.000/		0.00
First Sentier Diversified	1.03%	0.20%	0.83%		0.20
Pendal Sustainable Balanced	1.20%	0.20%	1.00%		0.20
Perpetual Balanced Growth	1.38%	0.20%	1.18%		0.25
Diversified Real Return					
Perpetual Diversified Real Return	1.25%	0.20%	1.05%		0.15
Schroder Real Return	1.20%	0.20%	1.00%		0.20
High Growth					
AZ Sestante Growth	1.07%1	0.20%	0.76%	0.11%1	0.10
Context Capital Long Term	0.99%1,5	0.20%	0.79%5	0.00%1	0.10
Evidentia Long Term	0.99% <sup>1, 5</sup>	0.20%	0.79%5	0.00%1	0.10
First Sentier High Growth	1.20%	0.20%	1.00%		0.15
Single Manager Single-Sector (These investment op	tions are located in the I	nvestment Options	Menu.)		
Cash and Deposits					
FirstRate Saver	0.35% to 0.70% <sup>7</sup>	0.35% to 0.70% <sup>7</sup>	0.00%		nil
FirstRate Saver Non-Auto-rebalancing	0.35% to 0.70% <sup>7</sup>	0.35% to 0.70% <sup>7</sup>	0.00%		nil
FirstRate Term Deposits	0.00%	0.00%	0.00%		nil
Enhanced Cash					
CFS Enhanced Cash	0.36%5	0.20%	0.16%5		nil
First Sentier Strategic Cash	0.39%	0.20%	0.19%		nil
Short Duration Fixed Interest					
First Sentier Global Credit Income	0.73%	0.20%	0.53%		0.15
Franklin Australian Absolute Return Bond	0.82%	0.20%	0.62%		0.10
Kapstream Absolute Return Income	0.94%	0.20%	0.74%		0.10
Macquarie Income Opportunities	0.92%	0.20%	0.72%		0.15
Mutual Income	0.63%5	0.20%	0.43%5		nil

Option name	Total administration and investment fees and costs (p.a.)	Administration fees and + costs (p.a.)	Investment fees and costs (p.a.) <sup>2</sup>	+ Performance fee (p.a.) <sup>1</sup>	Buy/se spread (%) <sup>6</sup>
Perpetual Diversified Income	0.95%	0.20%	0.75%		0.15
PM Capital Enhanced Yield	1.05%1	0.20%	$0.55\%^{1}$	0.30%1	0.10
Schroder Absolute Return Income	0.92%	0.20%	0.72%		0.20
Yarra Enhanced Income	0.80%5	0.20%	0.60%5		0.10
Diversified Fixed Interest					
Affirmative Global Impact Bond	1.07%	0.20%	0.87%		0.10
Bentham Global Income	0.93%5	0.20%	0.73%5		0.38
Brandywine Global Income Optimiser	0.99%	0.20%	0.79%		0.15
Colchester Global Government Bond	0.96%	0.20%	0.76%		0.10
First Sentier Diversified Fixed Interest	0.62%	0.20%	0.42%		0.20
PIMCO Diversified Fixed Interest	0.79%	0.20%	0.59%		0.10
PIMCO Global Bond	0.80%	0.20%	0.60%		0.10
T. Rowe Price Dynamic Global Bond	0.65%5	0.20%	0.45%5		0.15
UBS Diversified Fixed Income	0.80%	0.20%	0.60%		0.15
Australian Fixed Interest					
First Sentier Australian Bond	0.49%	0.20%	0.29%		0.10
Janus Henderson Tactical Income	0.70%5	0.20%	0.50%5		0.10
Pendal Sustainable Australian Fixed Interest	0.74%	0.20%	0.54%		0.10
PIMCO Australian Bond	0.74%	0.20%	0.54%		0.10
Western Asset Australian Bond	0.67%5	0.20%	0.47%5		0.10
Alternatives					
Aspect Absolute Return	2.01%1	0.20%	0.90%	0.91%1	nil
Aspect Diversified Futures	4.71% <sup>1</sup>	0.20%	2.56%	1.95%¹	nil
Lower Volatility Share					
AB Managed Volatility Equities	0.80%5	0.20%	0.60%5		0.10
Acadian Global Managed Volatility Equity	0.90%	0.20%	0.70%		0.05
First Sentier Equity Income	1.24%	0.20%	1.04%		0.05
Merlon Australian Share Income	1.21%	0.20%	1.01%		0.15
State Street Australian Equity	1.04%	0.20%	0.84%		0.05
Australian Share					
Acadian Australian Equity	0.84%	0.20%	0.64%		0.05
Airlie Australian Share	1.05%5	0.20%	0.85%5		0.10
Alphinity Sustainable Share	1.19%	0.20%	0.99%		0.10
Antares Ex-20 Australian Equities	1.10% <sup>1, 5</sup>	0.20%	0.90%1,5	0.00%1	0.15
Ausbil Active Sustainable Equity	1.04%	0.20%	0.84%		0.10
Ausbil Australian Active Equity	1.04%	0.20%	0.84%		0.15
Bennelong Ex-20 Australian Equities	1.74%¹	0.20%	0.94%	0.60%1	0.20
DNR Capital Australian Equities High Conviction	1.05%5	0.20%	0.85%5	0.0070	0.20
DNR Capital Australian Equities Figure Conviction  DNR Capital Australian Equity Income	1.05%	0.20%	0.85%		0.20
Fidelity Australian Equities	1.09%	0.20%	0.85%		0.10
First Sentier Concentrated Australian Share	0.99%	0.20%	0.89%		0.10
First Sentier Concentrated Australian Share	0.99%	0.20%	0.79%		0.10
Investors Mutual Australian Share	1.24%	0.20%	1.04%		0.15
Lazard Select Australian Equity	1.24%	0.20%	0.84%		0.20
Pendal Australian Share	1.04%	0.20%	0.84%		0.10
Pendal Sustainable Australian Share	1.04%	0.20%	0.84%		0.10
Perennial Value Australian Share	1.04%	0.20%	0.84%		0.20
Perpetual Australian Share	1.27%	0.20%	1.07%		0.15
Perpetual Industrial Share	1.25%	0.20%	1.05%		0.15

Option name	Total administration and investment fees and costs (p.a.)	Administration fees and costs (p.a.)	Investment fees and costs (p.a.) <sup>2</sup>	Performance fee (p.a.) <sup>1</sup>	Buy/sel spread (%) <sup>6</sup>
Schroder Australian Equity	1.04%	0.20%	0.84%		0.15
Solaris Core Australian Equity	1.04%	0.20%	0.84%		0.15
T. Rowe Price Australian Equity	0.99%	0.20%	0.79%		0.10
WaveStone Australian Share	1.04%	0.20%	0.84%		0.15
Australian Share – Small Companies					
Ausbil Australian Emerging Leaders	1.28%1	0.20%	0.94%	0.14%1	0.15
Celeste Australian Small Companies	1.04%1	0.20%	0.84%	0.00%1	0.30
Eiger Australian Small Companies	3.23%1	0.20%	1.05%	1.98%1	0.20
First Sentier Australian Small Companies	1.14%	0.20%	0.94%		0.15
First Sentier Developing Companies	1.34%	0.20%	1.14%		0.20
First Sentier Future Leaders	1.34%	0.20%	1.14%		0.20
OC Premium Small Companies	2.30%¹	0.20%	1.19%	0.91%1	0.20
Realindex Australian Small Companies Value	0.84%	0.20%	0.64%	017270	0.05
Global Share	0.0 .70	0.2070	0.0 .70		0.00
Acadian Sustainable Global Equity	1.00%	0.20%	0.80%		0.05
Antipodes Global	1.65%	0.20%	1.42%	0.03%1	0.10
Baillie Gifford Sustainable Growth	1.01%	0.20%	0.81%	3.0370	0.10
Baillie Gifford Long Term Global Growth	1.10%	0.20%	0.90%		0.10
Barrow Hanley Concentrated Global Share	1.25%	0.20%	1.05%		0.03
Barrow Hanley Global Share	1.35%	0.20%	1.15%		0.10
•	1.35%	0.20%	1.15%		0.10
Epoch Global Equity Shareholder Yield	1.00%5	0.20%	0.80%5		
GQG Partners Global Equity					0.10
GQG Partners Global Equity – Hedged	1.03%5	0.20%	0.83%5	4.200/1	0.10
Hyperion Global Growth Companies	2.38%1	0.20%	0.80%1	1.38%1	0.15
Intermede Global Equities	1.19%5	0.20%	0.99%5		0.10
Ironbark Royal London Concentrated Global Share	1.30%5	0.20%	1.10%5		0.10
Ironbark Royal London Core Global Share	0.85%5	0.20%	0.65%5		0.15
Magellan Global Share	1.51%	0.20%	1.31%		0.05
Magellan Global Share – Hedged	1.52%	0.20%	1.32%		0.05
MFS Global Equity	1.25%	0.20%	1.05%		0.05
Nanuk New World	1.15%5	0.20%	0.95%5		0.20
Pendal Global Select	1.15%5	0.20%	0.95%5		0.10
Realindex Global Share Value	0.75%	0.20%	0.55%		0.10
Realindex Global Share Value – Hedged	0.78%	0.20%	0.58%		0.10
Stewart Investors Worldwide Leaders Sustainability	1.20%	0.20%	1.00%		0.10
Stewart Investors Worldwide Sustainability	1.05%	0.20%	0.85%		0.10
Talaria Global Equity	1.35%	0.20%	1.15%		0.20
T.Rowe Price Global Equity	1.30%	0.20%	1.10%		0.05
T. Rowe Price Global Equity – Hedged	1.30%5	0.20%	1.10%5		0.05
Global Share – Emerging Markets					
Fidelity Asia	1.42%	0.20%	1.22%		0.15
Pendal Global Emerging Market Opportunities	1.60%	0.20%	1.40%		0.15
Platinum Asia	2.03%	0.20%	1.83%		0.15
Realindex Emerging Markets Value	0.90%	0.20%	0.70%		0.10
Stewart Investors Global Emerging Markets Leaders Sustainability	1.30%	0.20%	1.10%		0.15
Specialist Share					
Acadian Australian Equity Long Short	1.14%	0.20%	0.94%		0.15
Acadian Global Equity Long Short	1.30%	0.20%	1.10%		0.05
Bell Global Emerging Companies	1.62%5	0.20%	1.42%5		0.15
CFS Global Health & Biotechnology	1.21%	0.20%	1.01%		0.05

Option name	Total administration and investment fees and costs (p.a.)		Investment fees and costs (p.a.) <sup>2</sup>	Performance fee (p.a.)¹	Buy/sell spread (%) <sup>6</sup>
CFS Global Small Companies	1.37%	0.20%	1.17%		0.10
CFS Global Technology & Communications	1.27%	0.20%	1.07%		0.05
Janus Henderson Global Natural Resources	1.20%	0.20%	1.00%		0.10
L1 Capital Catalyst	1.44% <sup>1,5</sup>	0.20%	1.24%5	0.00%1,5	0.15
Perpetual Share-Plus Long-Short	1.19% <sup>1, 5</sup>	0.20%	0.99%5	0.00%1,5	0.20
Platinum International	1.92%	0.20%	1.72%		0.10
PM Capital Global Companies	3.16%1	0.20%	1.04%	1.92%1	0.25
Sage Capital Equity Plus	1.10% <sup>1,5</sup>	0.20%	0.90%5	0.00%1,5	0.20
Australian Property and Infrastructure Securities					
First Sentier Property Securities	0.85%	0.20%	0.65%		0.10
Ironbark Property Securities	0.85%	0.20%	0.65%		0.05
Martin Currie Real Income	1.04%	0.20%	0.84%		0.10
Pendal Property Investment	1.09%	0.20%	0.89%		0.15
Global Property and Infrastructure Securities					
First Sentier Global Listed Infrastructure	1.48%	0.20%	1.28%		0.10
First Sentier Global Property Securities	1.29%	0.20%	1.09%		0.10
Macquarie Global Listed Real Estate	1.35%	0.20%	1.15%		0.15
Magellan Infrastructure	1.56% <sup>1</sup>	0.20%	1.16%	$0.20\%^{1}$	0.10
Quay Global Real Estate – Unhedged	1.02%1,5	0.20%	0.82%5	0.00%1,5	0.15
Resolution Capital Global Property Securities	1.36%5	0.20%	1.16%5		0.10
Geared					
Acadian Geared Australian Equity <sup>3</sup>	0.98%(g)/2.13%(n)	0.09%(g)/0.20%(n)	0.89%(g)/1.93%(n)		0.05-0.204
Acadian Geared Sustainable Global Equity <sup>3</sup>	1.24%(g)/2.68%(n)	0.09%(g)/0.20%(n)	1.15%(g)/2.48%(n)		0.05-0.154
CFS Geared Share <sup>3</sup>	1.06%(g)/2.28%(n)	0.09%(g)/0.20%(n)	0.97%(g)/2.08%(n)		0.20-0.504

These figures are inclusive of the net effect of GST and any related GST credits.

- 1 Refer to pages 33 to 34 for more details on the different types of performance fees, how they have been calculated and how they have been estimated in the assessment of fees and costs. This estimate is generally based on the average of the performance fees charged in the five previous financial years to 30 June 2023. As past performance is not a reliable indicator of future performance, the performance fee charged in the future may differ.
- 2 The fees and costs are estimates based on the costs incurred in the previous financial year. This excludes any performance fee which is shown separately in the next column.
- 3 The figures shown above for the geared share options express the investment and Total administration and investment fees and costs as a percentage of both the gross (g) and net (n) assets. Gross assets include assets acquired from borrowings and net assets exclude assets acquired from borrowings. The net fees reflect the level of gearing as a percentage at 30 June 2023. Your investment returns will reduce by the net Total administration and investment fees and costs. The net investment fees and costs will vary in line with the gearing level of the option. Borrowings include any exposure to borrowings from an option investing directly or indirectly into another managed investment scheme that borrows.
- 4 Buy/sell spreads depend on the specific gearing level of the option.
- 5 These options have not been in existence for 12 months (as at 30 June 2023). For these options, these are estimated figures. For any options with performance fees, we assume no outperformance.
- 6 These spreads may change without notice to you to reflect changing market conditions. Please refer to the 'Product Update' section of our website at www.cfs.com.au/product-updates for any changes to buy/sell spreads.
- 7. This fee range will be effective from 15 January 2024. Current fee range is 0.35% to 0.50%.

#### Fees and costs – FirstChoice Wholesale Pre-Retirement Pension

Option name	Total administration and investment fees and costs (p.a.)	Administration fees and description costs (p.a.)		+ Performance fee (p.a.) <sup>1</sup>	Buy/sel spread (%) <sup>5</sup>		
CFS Multi-Manager Multi-Sector (These investment o	ptions are located in th	ne Investment Op	tions Menu.)				
CFS TTR Defensive	0.94%	0.20%	0.74%		0.15		
CFS TTR Conservative	1.04%1	0.20%	0.81%	0.03%1	0.15		
CFS TTR Diversified	1.07%1	0.20%	0.84%	0.03%1	0.15		
CFS TTR Moderate	1.09%1	0.20%	0.86%	0.03%1	0.15		
CFS TTR Balanced	1.13%1	0.20%	0.89%	0.04%1	0.15		
CFS TTR Growth	1.15%1	0.20%	0.91%	0.04%1	0.15		
CFS TTR High Growth	1.19%	0.20%	0.99%		0.15		
CFS Multi-Manager Single-Sector (These investment options are located in the Investment Options Menu.)							
CFS TTR Fixed Interest	0.86%	0.20%	0.66%		0.20		
CFS TTR Alternatives	2.21%1	0.20%	1.54%	0.47%1	0.10		
CFS TTR Australian Share	1.05%	0.20%	0.85%		0.15		
CFS TTR Australian Small Companies	1.34%	0.20%	1.14%		0.20		
CFS TTR Global Share	1.25%	0.20%	1.05%		0.10		
CFS TTR Emerging Markets	1.56%	0.20%	1.36%		0.20		
CFS TTR Property Securities	0.94%	0.20%	0.74%		0.20		
CFS TTR Global Infrastructure Securities	1.32%	0.20%	1.12%		0.10		
CFS Lifestage options (These investment options are	located in the Investm	ent Options Menu	ı.)				
CFS TTR Lifestage 1955-59	0.61%6	0.20%	0.41%6		0.10		
CFS TTR Lifestage 1960-64	0.62%6	0.20%	0.42%6		0.10		
CFS Sustainability (This investment option is located	d in the Investment Op	tions Menu.)					
CFS TTR Thrive+ Sustainable Growth	1.03%1,6	0.20%	0.69%6	0.14%1,6	0.10		
CFS Enhanced Index Series (These investment option	ns are located in the In	vestment Options	Menu.)				
CFS TTR Enhanced Index Conservative	0.66%	0.20%	0.46%		0.10		
CFS TTR Enhanced Index Diversified	0.70%	0.20%	0.50%		0.10		
CFS TTR Enhanced Index Moderate	0.72%	0.20%	0.52%		0.10		
CFS TTR Enhanced Index Balanced	0.74%	0.20%	0.54%		0.10		
CFS TTR Enhanced Index Growth	0.77%	0.20%	0.57%		0.10		
CFS TTR Enhanced Index High Growth	0.81%	0.20%	0.61%		0.10		
CFS Index Series (These investment options are loca	ted in the Investment (	Options Menu.)					
CFS TTR Index Conservative	0.36%	0.20%	0.16%		0.05		
CFS TTR Index Diversified	0.37%	0.20%	0.17%		0.05		
CFS TTR Index Moderate	0.37%	0.20%	0.17%		0.10		
CFS TTR Index Balanced	0.37%	0.20%	0.17%		0.10		
CFS TTR Index Growth	0.37%	0.20%	0.17%		0.10		
CFS TTR Index High Growth	0.37%	0.20%	0.17%		0.05		
CFS TTR Index Australian Bond	0.34%	0.20%	0.14%		0.10		
CFS TTR Index Global Bond	0.43%	0.20%	0.23%		0.10		
CFS TTR Index Australian Share	0.35%	0.20%	0.15%		0.05		
CFS TTR Index Global Share	0.36%	0.20%	0.16%		0.05		
CFS TTR Index Global Share – Hedged	0.42%	0.20%	0.22%		0.05		
CFS TTR Index Property Securities	0.34%	0.20%	0.14%		0.05		
CFS TTR Index Global Property Securities	0.39%	0.20%	0.19%		0.05		
CFS TTR Index Global Listed Infrastructure Securities	0.39%	0.20%	0.19%		0.05		
Other Multi-Sector (These investment options are lo							
Alternative Income							
Acadian TTR Defensive Income	0.65%	0.20%	0.45%		0.10		
Pendal TTR Monthly Income Plus	1.05%	0.20%	0.85%		0.15		

Option name	Total administration and investment fees and costs (p.a.)	Administration fees and costs (p.a.)	Investment fees and costs (p.a.) <sup>2</sup>	+ Performance fee (p.a.) <sup>1</sup>	Buy/se spread (%) <sup>5</sup>
Conservative		The state of the s			
AZ Sestante TTR Conservative	0.75% <sup>1</sup>	0.20%	0.55%	0.00%1	0.10
Context Capital TTR Short Term	0.84%1,6	0.20%	0.64%6	0.00%1	0.10
First Sentier TTR Conservative	0.82%	0.20%	0.62%		0.10
Perpetual TTR Conservative Growth	1.22%	0.20%	1.02%		0.25
Moderate					
AZ Sestante TTR Diversified	0.95%1	0.20%	0.65%	0.10%1	0.10
Context Capital TTR Medium Term	0.99%1,6	0.20%	0.79%6	0.00%1	0.10
Evidentia TTR Medium Term	0.89%1,6	0.20%	0.69%6	0.00%1	0.10
First Sentier TTR Balanced	0.92%	0.20%	0.72%		0.15
Perpetual TTR Diversified Growth	1.34%	0.20%	1.14%		0.25
Growth					
First Sentier TTR Diversified	1.03%	0.20%	0.83%		0.20
Perpetual TTR Balanced Growth	1.38%	0.20%	1.18%		0.25
Diversified Real Return					
Perpetual TTR Diversified Real Return	1.25%	0.20%	1.05%		0.15
Schroder TTR Real Return	1.20%	0.20%	1.00%		0.20
High Growth					
AZ Sestante TTR Growth	0.97%1,6	0.20%	0.77%6	$0.00\%^{1}$	0.10
Context Capital TTR Long Term	0.99%1,6	0.20%	0.79%6	$0.00\%^{1}$	0.10
Evidentia TTR Long Term	0.99%1,6	0.20%	0.79%6	0.00%1	0.10
Single Manager Single Sector (These investment	options are located in the	Investment Option	s Menu.)		
Cash and Deposits					
FirstRate TTR Saver	0.35% to 0.70% <sup>7</sup>	0.35% to 0.70% <sup>7</sup>	0.00%		nil
FirstRate TTR Saver Non-Auto-rebalancing	0.35% to 0.70% <sup>6,7</sup>	$0.35\%$ to $0.70\%^{6,7}$	0.00%6		nil
Enhanced Cash					
First Sentier TTR Strategic Cash	0.39%	0.20%	0.19%		nil
Short Duration Fixed Interest					
First Sentier TTR Global Credit Income	0.73%	0.20%	0.53%		0.15
Franklin TTR Australian Absolute Return Bond	0.82%	0.20%	0.62%		0.10
Kapstream TTR Absolute Return Income	0.94%	0.20%	0.74%		0.10
Macquarie TTR Income Opportunities	0.92%	0.20%	0.72%		0.15
Mutual TTR Income	0.63%6	0.20%	0.43%6		nil
Perpetual TTR Diversified Income	0.95%	0.20%	0.75%		0.15
PM Capital TTR Enhanced Yield	1.00%1	0.20%	0.55%	0.25%1	0.10
Schroder TTR Absolute Return Income	0.92%	0.20%	0.72%		0.20
Yarra TTR Enhanced Income	0.80%6	0.20%	0.60%6		0.10
Diversified Fixed Interest					
Bentham TTR Global Income	0.93%6	0.20%	0.73%6		0.38
Brandywine TTR Global Income Optimiser	0.99%	0.20%	0.79%		0.15
Colchester TTR Global Government Bond	0.96%	0.20%	0.76%		0.10
First Sentier TTR Diversified Fixed Interest	0.62%	0.20%	0.42%		0.20
PIMCO TTR Diversified Fixed Interest	0.79%	0.20%	0.59%		0.10
PIMCO TTR Global Bond	0.80%	0.20%	0.60%		0.10
T. Rowe Price TTR Dynamic Global Bond	0.65%6	0.20%	0.45%6		0.15
UBS TTR Diversified Fixed Income	0.80%	0.20%	0.60%		0.15

Option name	Total administration and investment fees and costs (p.a.)	Administration fees and + costs (p.a.)	Investment fees and costs (p.a.) <sup>2</sup>	+ Performance fee (p.a.) <sup>1</sup>	Buy/sell spread (%) <sup>5</sup>
Australian Fixed Interest					
First Sentier TTR Australian Bond	0.50%	0.20%	0.30%		0.10
Janus Henderson TTR Tactical Income	0.70%6	0.20%	0.50%6		0.10
Pendal TTR Sustainable Australian Fixed Interest	0.75%6	0.20%	0.55%6		0.10
PIMCO TTR Australian Bond	0.74%	0.20%	0.54%		0.10
Western Asset TTR Australian Bond	0.67%6	0.20%	0.47%6		0.10
Alternatives					
Aspect TTR Diversified Futures	4.64%1	0.20%	2.58%	1.86% <sup>1</sup>	nil
Lower Volatility Share					
Acadian TTR Global Managed Volatility Equity	0.91%	0.20%	0.71%		0.05
First Sentier TTR Equity Income	1.27%	0.20%	1.07%		0.05
Merlon TTR Australian Share Income	1.24%	0.20%	1.04%		0.15
State Street TTR Australian Equity	1.05%	0.20%	0.85%		0.05
Australian Share					
Alphinity TTR Sustainable Share	1.20%	0.20%	1.00%		0.10
Antares TTR Ex-20 Australian Equities	1.10%1,6	0.20%	0.90%	$0.00\%^{1}$	0.15
Ausbil TTR Australian Active Equity	1.05%	0.20%	0.85%	2.2270	0.15
Bennelong TTR Ex-20 Australian Equities	1.70%¹	0.20%	0.94%	0.56%1	0.20
DNR Capital TTR Australian Equities High Conviction	1.05%	0.20%	0.85%6	0.0070	0.20
Fidelity TTR Australian Equities	1.10%	0.20%	0.90%		0.10
First Sentier TTR Concentrated Australian Share	1.00%	0.20%	0.80%		0.10
First Sentier TTR Imputation	1.00%	0.20%	0.80%		0.10
· · · · · · · · · · · · · · · · · · ·					0.15
Investors Mutual TTR Australian Share	1.26%	0.20%	1.06%		
Lazard TTR Select Australian Equity	1.07%	0.20%	0.87%		0.10
Pendal TTR Australian Share	1.05%	0.20%	0.85%		0.15
Perennial Value TTR Australian Share	1.05%	0.20%	0.85%		0.20
Perpetual TTR Australian Share	1.28%	0.20%	1.08%		0.15
Perpetual TTR Industrial Share	1.26%	0.20%	1.06%		0.15
Realindex TTR Australian Share Value	0.64%	0.20%	0.44%		0.05
Schroder TTR Australian Equity	1.06%	0.20%	0.86%		0.15
T. Rowe Price TTR Australian Equity	0.99%	0.20%	0.79%		0.10
WaveStone TTR Australian Share	1.05%	0.20%	0.85%		0.15
Australian Share – Small Companies					
Ausbil TTR Australian Emerging Leaders	1.14%1	0.20%	0.94%	$0.00\%^{1}$	0.15
First Sentier TTR Australian Small Companies	1.15%	0.20%	0.95%		0.15
OC TTR Premium Small Companies	1.93% <sup>1</sup>	0.20%	1.19%	0.54%1	0.20
Global Share					
Baillie Gifford TTR Long Term Global Growth	1.10%	0.20%	0.90%		0.05
Barrow Hanley TTR Global Share	1.34%6	0.20%	1.14%6		0.10
Epoch TTR Global Equity Shareholder Yield	1.35%	0.20%	1.15%		0.05
GQG Partners TTR Global Equity	1.00%6	0.20%	0.80%6		0.10
GQG Partners TTR Global Equity – Hedged	1.03%6	0.20%	0.83%6		0.10
Intermede TTR Global Equities	1.19%6	0.20%	0.99%6		0.10
Ironbark Royal London TTR Concentrated Global Share	1.31%	0.20%	1.11%		0.10
Ironbark Royal London TTR Core Global Share	0.85%6	0.20%	0.65%6		0.15
Magellan TTR Global Share	1.50%1	0.20%	1.30%		0.05
Magellan TTR Global Share – Hedged	1.51% <sup>1</sup>	0.20%	1.31%		0.05
MFS TTR Global Equity	1.25%	0.20%	1.05%		0.05
Nanuk TTR New World	1.15%6	0.20%	0.95%6		0.20
Pendal TTR Global Select	1.15%6	0.20%	0.95%6		0.10

Option name	Total administration and investment fees and costs (p.a.)	Administration fees and costs (p.a.)	Investment fees and costs (p.a.) <sup>2</sup>	Performance fee (p.a.)¹	Buy/sell spread (%) <sup>5</sup>
Realindex TTR Global Share Value	0.75%	0.20%	0.55%		0.10
Realindex TTR Global Share Value – Hedged	0.78%	0.20%	0.58%		0.10
Stewart Investors TTR Worldwide Sustainability	1.05%	0.20%	0.85%		0.10
Talaria TTR Global Equity	1.35%	0.20%	1.15%		0.20
T. Rowe Price TTR Global Equity	1.30%	0.20%	1.10%		0.05
T. Rowe Price TTR Global Equity – Hedged	1.30%	0.20%	1.10%		0.05
Global Share – Emerging Markets					
Pendal TTR Global Emerging Market Opportunities	1.61%	0.20%	1.41%		0.15
Platinum TTR Asia	2.03%	0.20%	1.83%		0.15
Specialist Share					
Bell TTR Global Emerging Companies	1.44%6	0.20%	1.24%6		0.15
L1 Capital TTR Catalyst	1.44%1,6	0.20%	1.24%6	$0.00\%^{1}$	0.15
Perpetual TTR Share-Plus Long-Short	1.19%1,6	0.20%	0.99%6	0.00%1	0.20
Platinum TTR International	1.92%	0.20%	1.72%		0.10
Sage Capital TTR Equity Plus	1.10%1,6	0.20%	0.90%6	0.00%1,6	0.20
Australian Property and Infrastructure Securities					
Pendal TTR Property Investment	1.09%	0.20%	0.89%		0.15
Global Property and Infrastructure Securities					
First Sentier TTR Global Listed Infrastructure	1.48%	0.20%	1.28%		0.10
First Sentier TTR Global Property Securities	1.29%	0.20%	1.09%		0.10
Macquarie TTR Global Listed Real Estate	1.35%	0.20%	1.15%		0.15
Magellan TTR Infrastructure	1.57% <sup>1</sup>	0.20%	1.16%	$0.21\%^{1}$	0.10
Quay TTR Global Real Estate – Unhedged	1.02%1,6	0.20%	0.82%6	0.00%1,6	0.15
Resolution Capital TTR Global Property Securities	1.36%	0.20%	1.16%		0.10
Geared					
CFS TTR Geared Share <sup>3</sup>	1.06%(g)/2.29%(n)	0.09%(g)/0.20%(n)	0.97%(g)/2.09%(n)		0.20-0.504

These figures are inclusive of the net effect of GST and any related GST credits.

- 1 Refer to pages 33 to 34 for more details on the different types of performance fees, how they have been calculated and how they have been estimated in the assessment of fees and costs. This estimate is generally based on the average of the performance fees charged in the five previous financial years to 30 June 2023. As past performance is not a reliable indicator of future performance, the performance fee charged in the future may differ.
- 2 The fees and costs are estimates based on the costs incurred in the previous financial year. This excludes any performance fee which is shown separately in the next column.
- 3 The figures shown above for the geared share options express the Investment fees and costs and Total administration and investment fees and costs as a percentage of both the gross (g) and net (n) assets. Gross assets include assets acquired from borrowings and net assets exclude assets acquired from borrowings. The net fees reflect the level of gearing as a percentage at 30 June 2023. Your investment returns will reduce by the net Total administration and investment fees and costs. The net Investment fees and costs will vary in line with the gearing level of the option. Borrowings include any exposure to borrowings from an option investing directly or indirectly into another managed investment scheme that borrows.
- 4 Buy/sell spreads depend on the specific gearing level of the option.
- 5 These spreads may change without notice to you to reflect changing market conditions. Please refer to the 'Product Update' section of our website at www.cfs.com.au/product-updates for any changes to buy/sell spreads.
- 6 These options have not been in existence for 12 months (as at 30 June 2023). For these options, these are estimated figures. For any options with performance fees, we assume no outperformance.

7. This fee range will be effective from 15 January 2024. Current fee range is 0.35% to 0.50%.

#### **Defined fees**

Type of fee	Description	Does this fee apply?
Activity fees	<ul> <li>A fee is an activity fee if:</li> <li>a the fee relates to costs incurred by the trustee of the superannuation entity that are directly related to an activity of the trustee: <ol> <li>that is engaged in at the request, or with the consent, of a member; or</li> <li>that relates to a member and is required by law; and</li> <li>those costs are not otherwise charged as administration fees and costs, investment fees and costs, transaction costs, a buy/sell spread, a switching fee, an advice fee or an insurance fee.</li> </ol> </li> </ul>	N/A
	Administration fees and costs are fees and costs that relate to the administration or operation of the superannuation entity and includes costs incurred by the trustee of the entity that:  a relate to the administration or operation of the entity; and  b are not otherwise charged as investment fees and costs, a buy/sell spread, a switching fee, an activity fee, an advice fee or an insurance fee.	Yes – refer to pages 18 to 31 for details
Advice fees	<ul> <li>A fee is an advice fee if:</li> <li>a the fee relates directly to costs incurred by the trustee of the superannuation entity because of the provision of financial product advice to a member by: <ol> <li>a trustee of the entity; or</li> <li>another person acting as an employee of, or under an arrangement with, the trustee of the entity; and</li> <li>those costs are not otherwise charged as administration fees and costs, investment fees and costs, a switching fee, an activity fee or an insurance fee.</li> </ol> </li> </ul>	N/A
Buy/sell spreads¹	A buy/sell spread is a fee to recover costs incurred by the trustee of the superannuation entity in relation to the sale and purchase of assets of the entity.	Yes – refer to pages 18 to 31 for details
Exit fees	An exit fee is a fee, other than a buy/sell spread, that relates to the disposal of all or part of a member's interests in a superannuation entity.	N/A
Insurance fee	<ul> <li>A fee is an insurance fee if:</li> <li>a the fee relates directly to either or both of the following:</li> <li>(i) insurance premiums paid by the trustee of a superannuation entity in relation to a member or members of the entity;</li> <li>(ii) costs incurred by the trustee of a superannuation entity in relation to the provision of insurance for a member or members of the entity; and</li> <li>b the fee does not relate to any part of a premium paid or cost incurred in relation to a life policy or a contract of insurance that relates to a benefit to the member that is based on the performance of an investment rather than the realisation of a risk; and</li> <li>c the premiums and costs to which the fee relates are not otherwise charged as an administration fee, an investment fee, a switching fee, an activity fee or an advice fee.</li> </ul>	Yes – refer to page 52 for details
Investment fees and costs	Investment fees and costs are fees and costs that relates to the investment of the assets of a superannuation entity and includes:  a fees in payment for the exercise of care and expertise in the investment of those assets (including performance fees), and  b costs incurred by the trustee of the entity that:  (i) relate to the investment of assets of the entity; and  (ii) are not otherwise charged as administration fees and costs, a buy/sell spread, a switching fee, an activity fee, an advice fee or an insurance fee.	Yes – refer to pages 18 to 31 for details
Switching fees	A switching fee for superannuation products other than a MySuper product, is a fee to recover the costs of switching all or part of a member's interest in a superannuation entity from one investment option or product in the entity to another.	N/A
Transaction costs	Transaction costs are costs associated with the sale and purchase of assets of the superannuation entity other than costs that are recovered by the superannuation entity charging buy/sell spreads.	Yes – refer to pages 36 to 49 for details

#### Low account balances

If your account balance is below \$6,000 at the end of the financial year or at the time you exit the fund, you will not pay more than 3% of your account balance in administration fees and costs, investment fees and costs and transaction costs for the financial year. We will assess whether you have paid more than 3% in the relevant fees and costs at 30 June each year, or at your date of exit if you leave the fund before this date, and any excess will be refunded to you.

#### Managed account fees

When you invest in a FirstChoice Managed Account, you do not pay any additional fees or costs. Fees and costs will be deducted from the investment options that form part of your nominated FirstChoice Managed Account. Therefore, the total fees and costs you pay will reflect the fees and costs of the investment options and any changes to them that form your FirstChoice Managed Account.

Refer to the tables in the 'Additional explanation of fees and costs' section for the fees and costs of each option.

The composition of investment options that form your FirstChoice Managed Account may change over time as the portfolio is reviewed on your behalf. If this occurs, the underlying investments will change along with fees and costs that you pay. Refer to the Reference Guide – FirstChoice Managed Accounts for details on when and how the portfolio may be reviewed.

<sup>1</sup> Buy/sell spreads apply to most options (refer to 'Buy/sell spreads' for further details).

#### Performance fees

Performance fees are payable from some investment options if the investment returns of the option, or a portion of the option's investments, exceed specified targets. The tables in the 'Additional explanation of fees and costs' section show which options are subject to performance fees.

Performance fees increase the investment fees and costs for the relevant option. Performance fees are reflected in the daily unit price and are paid monthly at the relevant rate (inclusive of the net effect of GST and any related GST credits).

The fee is calculated as a percentage rate of the relevant investment return outperformance. The outperformance is the percentage return above the relevant benchmark.

Sometimes the calculation of the performance fee will result in a negative dollar amount (negative performance fee). This negative performance fee is offset against any entitlement to future performance fees. We do not have to reimburse the option for negative performance. In extreme circumstances (e.g. if the net outflow from the option is more than 10% in one month), the negative performance fee which is offset may be reduced pro rata with the percentage of net outflow. However, if there is a change to the option, such as a change of investment manager or investment strategy, the performance fee for the new option may be based on the rates prescribed in the tables above and will not take into account any negative performance fee for the previous option.

It is also possible for the investment manager to exceed the relevant benchmark (and therefore be entitled to a performance fee) even where an option has had negative performance over a period, as that option may have performed better relative to the benchmark.

For periods of high outperformance, the performance fee may be substantial. We recommend you discuss this with your financial adviser to understand the impact of the performance fee.

Please note: There is no standard that is applied to how performance fees are calculated. You should carefully compare the different performance fee types in the tables below, noting which benchmark they aim to outperform and whether performance fees are calculated before or after administration and investment fees and costs are charged.

Performance fees disclosed in this PDS are estimates only. The actual amounts paid may be greater or less than the amounts disclosed.

### Performance fee before administration and investment fees and costs

Option	Benchmark	Base investment and administration fee (p.a.) <sup>1</sup>	Performance fee rate <sup>2</sup>
	Composite		
Emerging Leaders <sup>3</sup>	benchmark	1.13%	15%

- 1 This fee excludes indirect costs and the amounts included under 'Other operating expenses and abnormal costs'.
- 2 This rate is inclusive of the net effect of GST and any related GST credits.
- 3 The composite benchmark consists of a weighting of 70% to the S&P/ASX Midcap 50 Accumulation Index and 30% to the S&P/ASX Small Ordinaries Accumulation Index.

### Performance fee after administration and investment fees and costs

Option	Benchmark	Base investment and administration fee (p.a.) <sup>4</sup>	Performance fee rate <sup>5</sup>
_		iee (p.a.)	lee late
Antares Ex-20 Australian Equities <sup>6</sup>	S&P/ASX 300 ex S&P/ASX 20 Index	1.08%	15%
Antipodes Global	MSCI All Country World Index	1.48%	15%
Aspect Absolute Return	RBA cash rate	0.83%	10%
Aspect Diversified Futures	RBA cash rate	1.43%	20%
Bennelong ex-20 Australian Equities <sup>6</sup>	S&P/ASX 300 Accumulation Index (minus S&P/ ASX 20 Index)	1.13%	15%
Celeste Australian Small Companies	S&P/ASX Small Ordinaries Accumulation Index	1.03%	20%
Eiger Australian Small Companies	S&P/ASX Small Ordinaries Accumulation Index	1.23%	20%
First Sentier Target Return Income <sup>7</sup>	RBA cash rate plus 0.5%	0.53%	10%
Hyperion Global Growth Companies	MSCI World Index	0.98%	20%
L1 Capital Catalyst	S&P/ASX 200 Accumulation Index	1.42%	20.5%
Magellan Infrastructure	S&P Global Infrastructure Index (Hedged)	1.33%	10%
OC Premium Small Companies	S&P/ASX Small Ordinaries Accumulation Index	1.38%	20%
Perpetual Share- Plus Long-Short	S&P/ASX 300 Accumulation Index plus 2%	1.15%	13.98%
PM Capital Enhanced Yield	RBA cash rate	0.73%	25%
PM Capital Global Companies	RBA cash rate plus 4.5%	1.23%	20%
Quay Real Estate – Unhedged	FTSE/EPRA NAREIT Developed Index Net TR AUD	1.00%	15.375%
Sage Capital Equity Plus	S&P/ASX200 Accumulation Index	1.08%	20.5%

- 4 This fee excludes indirect costs and the amounts included under 'Other operating expenses and abnormal costs'.
- 5 This rate is inclusive of the net effect of GST and any related GST credits.
- 6 The performance fee is calculated based on the amount by which the investment return of the option (after administration and investment fees and costs) is greater than the return generated by the S&P/ASX 300 Accumulation Index excluding that part of the return that is generated by the constituents that are also members of the S&P/ASX 20 Index.
- 7 The return on the option includes total income, inclusive of overseas withholding tax deducted at source and grossed up by the amounts of Australian franking credits.

#### Performance fees - alternative investments

The following performance fees are paid on the returns achieved from assets managed under a particular mandate, not the option as a whole; in this case, our alternatives mandate. Alternative investments typically include investments in futures, forwards and options and are not limited to investments in shares, bonds, cash and/or property.

CFS Conservative, CFS Diversified, CFS Moderate, CFS Balanced and CFS Growth may have an exposure to alternative investments by investing in multiple underlying funds that hold these investments. Their respective allocations are shown in the Investment Options Menu.

CFS Alternatives also has exposure to alternative investments by investing in multiple underlying funds that hold these investments that, together, comprise the investment option. Each of the underlying funds that hold the alternative investments may pay a performance fee to the alternative investment managers of up to 27.50% for performance above a benchmark of either 0%¹ or a benchmark such as the RBA cash rate.

The effect of any performance fee paid is reflected in the return of the allocation that each option makes to alternative investments.

### Example – performance fees for multi-manager, multi-sector options

Assuming all alternative investment managers achieve 2% performance above their relevant benchmark, CFS Balanced (which has a 7% allocation to alternative investments) could effectively incur 0.039% in performance fees (2%  $\times$  7%  $\times$  27.50%), which would reduce the performance of the CFS Balanced option by this amount.

#### CFS Thrive+ Sustainable Growth, AZ Sestante, Context Capital, Evidentia and CFS Lifestage options

These options each have exposures to multiple underlying funds that, together, comprise the assets of the CFS Thrive+ Sustainable Growth, AZ Sestante, Context Capital, Evidentia and CFS Lifestage options. These underlying funds may pay a performance fee to the underlying investment manager of up to 30% for absolute performance or performance above a benchmark, such as the S&P/ASX 300 Accumulation Index or the RBA cash rate. Such performance fees may be calculated before or after the deduction of management fees depending on the underlying fund. The effect of any performance fees paid by the underlying fund is reflected in the return of the allocation that the options make to each underlying fund, and this will result in a reduction of the investment performance for the options. The allocation to underlying investment funds with or without performance fees may change at any time without notice to investors. Although performance fees may be paid to the underlying investment managers, no performance fees are paid to CFS, AZ Sestante, Context Capital or Evidentia.

#### Example – performance fees for AZ Sestante Diversified

This example assumes that the AZ Sestante Diversified option includes a 15% allocation to three underlying investment funds that each have a performance fee. Each of the underlying investment funds has a 5% allocation and achieves the following outcomes:

- Investment manager 1: 3% return and applies a 20% performance fee on absolute return (3% × 5% × 20%).
- Investment manager 2: 3% return above RBA cash rate and applies a 20% performance fee (3% × 5% × 20%).
- Investment manager 3: 2% return above S&P/ASX 300 Accumulation Index and applies a 30% performance fee (2% × 5% × 30%).

The overall investment performance of the AZ Sestante Diversified option would effectively be reduced by 0.09% due to performance fees  $(3\% \times 5\% \times 20\%) + (3\% \times 5\% \times 20\%) + (2\% \times 5\% \times 30\%)$ .

#### Example – performance fees for CFS Thrive+ Sustainable Growth

This example assumes that CFS Thrive+ Sustainable Growth includes a 28% allocation to an underlying investment fund that has a performance fee. The underlying investment fund achieves a 2% return above the MSCI World (ex Australia) Index and applies a 20% performance fee.

The overall investment performance of CFS Thrive+ Sustainable Growth would effectively be reduced by 0.11% due to performance fees  $(2\% \times 20\% \times 28\%)$ .

#### Gross and net fees for geared options

Geared options borrow money to acquire additional assets on behalf of investors. We apply the fees against the total (gross) assets of the option.

We also disclose what this cost is equivalent to as a percentage of the assets excluding the value of assets acquired with the borrowing. These are the net fees.

The net fees will vary in line with changes in the level of borrowing (gearing). The net total administration and investment fees and costs (p.a.) represents the effective cost to investors.

Example – assume a geared option has gross administration and investment fees and costs of 1.00% and current gearing level of 55%.

Calculation	Amount
Total investor assets 45% of total assets	\$50,000,000
Assets from borrowing 55% of total assets	\$62,000,000
Total value of assets	\$112,000,000
Gross administration and investment fees and costs \$112,000,000 $\times1.0\%$	\$1,120,000
Net administration and investment fees and costs $$1,120,000 \div $50,000,000$	2.24%

<sup>1</sup> The performance fee is calculated on the dollar value of positive performance (less carried forward negative performance) generated on the trading accounts only (this may include futures, forwards and/or options). Please note: Earnings generated on cash allocations held outside the trading accounts are excluded from attracting a performance fee. Also, the performance fee is calculated before the deduction of the option's administration and investment fees and costs.

#### Increases or alterations to the fees

We may vary the fees set out in the 'Additional explanation of fees and costs' section at any time at our absolute discretion, without your consent, within the limits prescribed in the trust deed. If the variation is an increase in a fee or charge, we will give you at least 30 days prior written notice.

The trust deed provides for the following maximum fees to be paid to the trustee (fees are inclusive of the net effect of GST and any related GST credits):

- a maximum management fee of 3% (referred to in this PDS as administration and investment fees and costs)
- insurance administration fee of 10% of premium (for members entering the fund after 16 April 2004)
- a maximum switching fee of 5% of the value of the investment switched
- (for options with performance fees) a maximum performance fee rate of 25%
- a maximum transaction fee of \$50 (CPI-adjusted from 1 March 1994):
  - · for each switch in excess of four per year
  - for each change in the frequency or amount of pension payments (other than those effective as from 1 July in any year)
  - for any other matter to which the trustee must attend in relation to a member, where the trustee reasonably considers a transaction fee is justified.

Please note: The maximums are provided for information and are not the current fees charged (except for the insurance administration fee and, for the PM Capital Enhanced Yield investment option, the maximum performance fee rate). The current fees are shown in the 'Additional explanation of fees and costs' section.

The law and the trust deed allow us to charge reasonable fees for requests for information relating to family law cases and the super splitting provisions. At this time we have elected not to charge these fees; however, we reserve the right to charge them at a later date.

#### **Transaction costs**

Transaction costs are the costs of buying and selling assets directly or indirectly held by an option and may include brokerage (and other related broker costs), government taxes/duties/levies, bank charges, custodian charges on transactions and the buy/sell spread of any underlying funds.

If the amount payable to acquire an investment exceeds the price for which it would be disposed of at that time, the difference is also a transaction cost.

Transaction costs are shown net of amounts recovered by buy/sell spread charged and is an additional cost where it has not already been recovered by the buy/sell spread charged.

Transaction costs are an additional cost to you but no part of a transaction cost (including the buy/sell spread) is paid to us or an investment manager. Transaction costs are usually paid for from the assets directly or indirectly held by an option at the time of the transaction.

#### Buy/sell spreads

For most options, there is a difference between the unit price used to issue and redeem units and the value of the option's assets. This difference is due to what is called the buy/sell spread. When you (or any person you have authorised) invest, switch or withdraw all or part of your investment in these options, we use the buy/sell spread to pay for the transaction costs incurred as a result of the transaction. We use the buy/sell spread to allocate transaction costs to the investor transacting rather than other investors in the option.

An option's buy/sell spread is set to reflect the estimated transaction costs the option will incur as a result of member transactions. The buy/sell spread that applies to each option is shown in the tables in the 'Additional explanation of fees and costs' section.

**Please note:** The buy/sell spreads are not paid to us or the investment manager. They are paid to the option and can be altered at any time and may be altered without prior notice to you.

**Buy/sell spreads example:** If you make a \$50,000 investment in or withdrawal from the First Sentier Diversified option (which charges a 0.20% buy spread), you will incur a buy/ sell spread of \$100.

#### FirstRate Deposits

If you withdraw or switch from a FirstRate Term Deposit within the specified period, early withdrawal adjustments may apply. Please refer to the Reference Guide – FirstChoice Wholesale Personal Super and Pension for more details.

#### Other transaction costs

Not all transaction costs are funded from the buy/sell spread. One reason for this is that an investment option may buy or sell assets even though there have been no member transactions. Additional transaction costs may be incurred either in the investment option or in underlying funds, and these will reduce the returns of the investment option.

The 'Gross transaction costs (A)' for each investment option, for the 12 months to 30 June 2023, the 'Cost recovered (B)' and the 'Net transaction costs (C)' which reduce the returns on the investment option are set out in the tables on pages 36 to 49.

#### Transaction costs – FirstChoice Wholesale Personal Super

Oution	(A) Gross transaction	(B) Costs recovered	(C) Net transaction
Option name	costs (p.a.) <sup>3</sup>	(p.a.)	costs (p.a.) <sup>3</sup> (C=A-B)
CFS Multi-Manager Multi-Sector (These investment options are located	•		
CFS Defensive	0.05%	0.05%	0.00%
CFS Conservative	0.07%	0.04%	0.03%
CFS Diversified	0.07%	0.05%	0.02%
CFS Moderate	0.07%	0.03%	0.04%
CFS Balanced	0.07%	0.04%	0.03%
CFS Growth	0.08%	0.03%	0.05%
CFS High Growth	0.08%	0.03%	0.05%
CFS Geared Growth Plus <sup>2</sup>	0.18%	0.08%	0.10%
CFS Multi-Manager Single-Sector (These investment options are located	d in the Investment Options	Menu.)	
CFS Fixed Interest	0.05%	0.05%	0.00%
CFS Alternatives	0.28%	0.05%	0.23%
CFS Australian Share	0.10%	0.04%	0.06%
CFS Australian Small Companies	0.23%	0.04%	0.19%
CFS Global Share	0.06%	0.02%	0.04%
CFS Global Share – Hedged	0.08%	0.04%	0.04%
CFS Asian Share	0.12%	0.08%	0.04%
CFS Emerging Markets	0.11%	0.11%	0.00%
CFS Property Securities	0.09%	0.05%	0.04%
CFS Global Property Securities	0.08%	0.05%	0.03%
CFS Global Infrastructure Securities	0.11%	0.04%	0.07%
CFS Geared Australian Share <sup>2</sup>	0.26%	0.11%	0.15%
CFS Geared Global Share <sup>2</sup>	0.37%	0.06%	0.31%
CFS ETF Exposure Series (These investment options are located in the I	nvestment Options Menu.)		
CFS ETF Exposure Series: US Treasury Bills <sup>1</sup>	0.00%	0.00%	0.00%
CFS ETF Exposure Series: Physical Gold <sup>1</sup>	0.01%	0.01%	0.00%
CFS ETF Exposure Series: All-World ex-US Shares <sup>1</sup>	0.01%	0.01%	0.00%
CFS ETF Exposure Series: US Shares <sup>1</sup>	0.01%	0.01%	0.00%
CFS Lifestage options (These investment options are located in the Inve	estment Options Menu.)		
CFS Lifestage 1945-49¹	0.09%	0.02%	0.07%
CFS Lifestage 1950-54 <sup>1</sup>	0.10%	0.04%	0.06%
CFS Lifestage 1955-59 <sup>1</sup>	0.09%	0.03%	0.06%
CFS Lifestage 1960-64 <sup>1</sup>	0.08%	0.02%	0.06%
CFS Lifestage 1965-69 <sup>1</sup>	0.06%	0.02%	0.04%
CFS Lifestage 1970-74 <sup>1</sup>	0.05%	0.02%	0.03%
CFS Lifestage 1975-791	0.05%	0.02%	0.03%
CFS Lifestage 1975-79 CFS Lifestage 1980-84 <sup>1</sup>	0.05%	0.02%	0.03%
CFS Lifestage 1980-04-	0.05%	0.02%	0.03%
-	0.06%	0.03%	0.02%
CFS Lifestage 1990-94 <sup>1</sup>			
CFS Lifestage 1995-991	0.07%	0.06%	0.01%
CFS Lifestage 2000-04 <sup>1</sup>	0.11%	0.09%	0.02%

Option name	(A) Gross transaction costs (p.a.) <sup>3</sup>	(B) Costs recovered (p.a.)	(C) Net transaction costs (p.a.) <sup>3</sup> (C=A-B)
CFS Sustainability (This investment option is located in the Investment	nt Options Menu.)		
CFS Thrive+ Sustainable Growth¹	0.49%	0.25%	0.24%
CFS Enhanced Index Series (These investment options are located in t	he Investment Options Menu	ı.)	
CFS Enhanced Index Conservative	0.04%	0.03%	0.01%
CFS Enhanced Index Diversified	0.03%	0.03%	0.00%
CFS Enhanced Index Moderate	0.03%	0.03%	0.00%
CFS Enhanced Index Balanced	0.03%	0.03%	0.00%
CFS Enhanced Index Growth	0.04%	0.04%	0.00%
CFS Enhanced Index High Growth	0.04%	0.04%	0.00%
CFS Index Series (These investment options are located in the Investment options)	nent Options Menu.)		
CFS Index Conservative	0.04%	0.03%	0.01%
CFS Index Diversified	0.03%	0.03%	0.00%
CFS Index Moderate	0.05%	0.05%	0.00%
CFS Index Balanced	0.05%	0.05%	0.00%
CFS Index Growth	0.03%	0.03%	0.00%
CFS Index High Growth	0.04%	0.04%	0.00%
CFS Index Australian Bond	0.03%	0.03%	0.00%
CFS Index Global Bond	0.05%	0.05%	0.00%
CFS Index Australian Share <sup>1</sup>	0.01%	0.01%	0.00%
CFS Index Global Share <sup>1</sup>	0.01%	0.01%	0.00%
CFS Index Global Share – Hedged	0.01%	0.01%	0.00%
CFS Index Property Securities	0.01%	0.01%	0.00%
CFS Index Global Property Securities	0.02%	0.02%	0.00%
CFS Index Global Listed Infrastructure Securities	0.03%	0.03%	0.00%
CFS Geared Index Australian Share <sup>2</sup>	0.13%	0.13%	0.00%
CFS Geared Index Global Share <sup>2</sup>	0.10%	0.10%	0.00%
Single-Manager Multi-Sector (These investment options are located in	the Investment Options Mer		
Alternative Income			
Acadian Defensive Income	0.13%	0.10%	0.03%
First Sentier Target Return Income	0.03%	0.03%	0.00%
Pendal Monthly Income Plus	0.03%	0.03%	0.00%
Conservative			
AZ Sestante Conservative	0.06%	0.04%	0.02%
Context Capital Short Term <sup>1</sup>	0.07%	0.03%	0.04%
First Sentier Conservative	0.05%	0.02%	0.03%
Perpetual Conservative Growth	0.03%	0.03%	0.00%
Moderate			
AZ Sestante Diversified	0.09%	0.06%	0.03%
Context Capital Medium Term <sup>1</sup>	0.08%	0.05%	0.03%
Evidentia Medium Term <sup>1</sup>	0.05%	0.05%	0.00%
First Sentier Balanced	0.08%	0.02%	0.06%
Perpetual Diversified Growth	0.05%	0.05%	0.00%
Growth			
First Sentier Diversified	0.09%	0.03%	0.06%
Pendal Sustainable Balanced	0.07%	0.05%	0.02%
Perpetual Balanced Growth	0.08%	0.07%	0.01%
Diversified Real Return			
Perpetual Diversified Real Return <sup>1</sup>	0.16%	0.16%	0.00%

Option name	(A) Gross transaction costs (p.a.) <sup>3</sup>	(B) Costs recovered (p.a.)	(C) Net transaction costs (p.a.) <sup>3</sup> (C=A-B)
High Growth	oosis (piai)	(piai)	(p.a.) (0 // 2)
AZ Sestante Growth	0.12%	0.05%	0.07%
Context Capital Long Term <sup>1</sup>	0.08%	0.04%	0.04%
Evidentia Long Term <sup>1</sup>	0.06%	0.05%	0.01%
First Sentier High Growth	0.07%	0.03%	0.01%
Single Manager Single Sector (These investment options are I			0.0470
Cash and Deposits	tocated in the investment options in		
FirstRate Saver	0.00%	0.00%	0.00%
FirstRate Saver Non-Auto-rebalancing <sup>1</sup>	0.00%	0.00%	0.00%
FirstRate Term Deposits	0.00%	0.00%	0.00%
Enhanced Cash	0.0070	0.0070	0.0070
CFS Enhanced Cash <sup>1</sup>	0.00%	0.00%	0.00%
First Sentier Strategic Cash	0.00%	0.00%	0.00%
Short Duration Fixed Interest	0.0070	0.0070	0.0070
First Sentier Global Credit Income	0.06%	0.06%	0.00%
Franklin Australian Absolute Return Bond	0.08%	0.08%	0.00%
Kapstream Absolute Return Income	0.03%	0.13%	0.00%
	0.05%	0.05%	0.00%
Macquarie Income Opportunities  Mutual Income <sup>1</sup>			
	0.00%	0.00%	0.00%
Perpetual Diversified Income	0.04%	0.04%	0.00%
PM Capital Enhanced Yield	0.03%	0.03%	0.00%
Schroder Absolute Return Income	0.09%	0.09%	0.00%
Yarra Enhanced Income <sup>1</sup>	0.19%	0.16%	0.03%
Diversified Fixed Interest			
Affirmative Global Impact Bond	0.06%	0.06%	0.00%
Bentham Global Income	0.02%	0.01%	0.01%
Brandywine Global Income Optimiser	0.11%	0.11%	0.00%
Colchester Global Government Bond	0.09%	0.09%	0.00%
First Sentier Diversified Fixed Interest	0.06%	0.06%	0.00%
PIMCO Diversified Fixed Interest	0.16%	0.16%	0.00%
PIMCO Global Bond	0.04%	0.04%	0.00%
T. Rowe Price Dynamic Global Bond <sup>1</sup>	0.42%	0.12%	0.30%
UBS Diversified Fixed Income	0.03%	0.03%	0.00%
Australian Fixed Interest			
First Sentier Australian Bond	0.04%	0.04%	0.00%
Janus Henderson Tactical Income <sup>1</sup>	0.06%	0.01%	0.05%
Pendal Sustainable Australian Fixed Interest	0.18%	0.18%	0.00%
PIMCO Australian Bond	0.02%	0.02%	0.00%
Western Asset Australian Bond <sup>1</sup>	0.03%	0.03%	0.00%
Alternatives			
Aspect Absolute Return	0.31%	0.00%	0.31%
Aspect Diversified Futures	0.27%	0.00%	0.27%
Lower Volatility Share			
AB Managed Volatility Equities <sup>1</sup>	0.52%	0.03%	0.49%
Acadian Global Managed Volatility Equity	0.06%	0.04%	0.02%
First Sentier Equity Income	0.06%	0.02%	0.04%
Merlon Australian Share Income	0.20%	0.10%	0.10%
State Street Australian Equity	0.02%	0.02%	0.00%

Option name	(A) Gross transaction costs (p.a.) <sup>3</sup>	(B) Costs recovered (p.a.)	(C) Net transaction costs (p.a.) <sup>3</sup> (C=A-B)
Australian Share			
Acadian Australian Equity	0.04%	0.03%	0.01%
Airlie Australian Share¹	0.12%	0.12%	0.00%
Alphinity Sustainable Share	0.08%	0.06%	0.02%
Antares Ex-20 Australian Equities <sup>1</sup>	0.26%	0.15%	0.11%
Ausbil Active Sustainable Equity	0.05%	0.05%	0.00%
Ausbil Australian Active Equity	0.03%	0.03%	0.00%
Bennelong Ex-20 Australian Equities	0.15%	0.11%	0.04%
DNR Capital Australian Equities High Conviction <sup>1</sup>	0.09%	0.09%	0.00%
DNR Capital Australian Equity Income <sup>1</sup>	0.00%	0.00%	0.00%
Fidelity Australian Equities	0.01%	0.01%	0.00%
First Sentier Concentrated Australian Share	0.03%	0.02%	0.01%
First Sentier Imputation	0.08%	0.05%	0.03%
Investors Mutual Australian Share	0.05%	0.05%	0.00%
Lazard Select Australian Equity	0.11%	0.04%	0.07%
Pendal Australian Share	0.05%	0.05%	0.00%
Pendal Sustainable Australian Share	0.05%	0.05%	0.00%
Perennial Value Australian Share	0.28%	0.06%	0.22%
Perpetual Australian Share	0.13%	0.07%	0.06%
Perpetual Industrial Share	0.16%	0.03%	0.13%
Realindex Australian Share Value	0.01%	0.01%	0.00%
Schroder Australian Equity	0.04%	0.04%	0.00%
Solaris Core Australian Equity	0.12%	0.07%	0.05%
T. Rowe Price Australian Equity	0.12%	0.02%	0.10%
WaveStone Australian Share	0.10%	0.05%	0.05%
Australian Share – Small Companies	0.1070	0.0070	0.0370
Ausbil Australian Emerging Leaders	0.28%	0.05%	0.23%
Celeste Australian Small Companies	0.18%	0.09%	0.09%
Eiger Australian Small Companies <sup>1</sup>	0.37%	0.36%	0.01%
First Sentier Australian Small Companies	0.09%	0.09%	0.00%
First Sentier Developing Companies	0.12%	0.07%	0.05%
First Sentier Future Leaders	0.29%	0.04%	0.25%
OC Premium Small Companies	0.25%	0.10%	0.15%
Realindex Australian Small Companies Value	0.02%	0.10%	0.00%
Global Share	0.0270	0.0276	0.00%
Acadian Sustainable Global Equity Fund	0.07%	0.02%	0.05%
<u> </u>			
Antipodes Global	0.18%	0.06%	0.12%
Baillie Gifford Sustainable Growth	0.06%	0.05%	0.01%
Baillie Gifford Long Term Global Growth	0.02%	0.02%	0.00%
Barrow Hanley Concentrated Global Share <sup>1</sup>	0.04%	0.04%	0.00%
Barrow Hanley Global Share	0.15%	0.11%	0.04%
Epoch Global Equity Shareholder Yield	0.05%	0.02%	0.03%
GQG Partners Global Equity <sup>1</sup>	0.18%	0.18%	0.00%
GQG Partners Global Equity – Hedged¹	0.12%	0.12%	0.00%
Hyperion Global Growth Companies	0.15%	0.15%	0.00%
Intermede Global Equities <sup>1</sup>	0.03%	0.03%	0.00%
Ironbark Royal London Concentrated Global Share	0.09%	0.09%	0.00%
Ironbark Royal London Core Global Share <sup>1</sup>	0.07%	0.07%	0.00%
Magellan Global Share	0.02%	0.02%	0.00%
Magellan Global Share – Hedged	0.04%	0.04%	0.00%

	(A)	(B)	(C)
Option name	Gross transaction costs (p.a.) <sup>3</sup>	Costs recovered (p.a.)	Net transaction costs (p.a.) <sup>3</sup> (C=A-B)
MFS Global Equity	0.01%	0.01%	0.00%
Nanuk New World <sup>1</sup>	0.10%	0.10%	0.00%
Pendal Global Select	0.08%	0.03%	0.05%
Realindex Global Share Value	0.04%	0.04%	0.00%
Realindex Global Share Value – Hedged	0.03%	0.03%	0.00%
Stewart Investors Worldwide Leaders Sustainability	0.02%	0.02%	0.00%
Stewart Investors Worldwide Sustainability	0.04%	0.04%	0.00%
Talaria Global Equity	0.42%	0.42%	0.00%
T. Rowe Price Global Equity	0.06%	0.03%	0.03%
T. Rowe Price Global Equity – Hedged	0.17%	0.11%	0.06%
Global Share – Emerging Markets			
Fidelity Asia	0.27%	0.27%	0.00%
Pendal Global Emerging Market Opportunities	0.10%	0.10%	0.00%
Platinum Asia	0.08%	0.06%	0.02%
Realindex Emerging Markets Value	0.12%	0.06%	0.06%
Stewart Investors Global Emerging Markets Leaders Sustainability  Specialist Share	0.07%	0.05%	0.02%
Acadian Australian Equity Long Short	0.11%	0.07%	0.04%
Acadian Global Equity Long Short	0.11%	0.05%	0.13%
Bell Global Emerging Companies	0.15%	0.15%	0.00%
CFS Global Health & Biotechnology	0.03%	0.01%	0.02%
CFS Global Small Companies	0.13%	0.02%	0.11%
CFS Global Technology & Communications	0.13%	0.03%	0.10%
Janus Henderson Global Natural Resources	0.46%	0.03%	0.43%
L1 Capital Catalyst <sup>1</sup>	0.15%	0.15%	0.00%
Perpetual Share-Plus Long-Short <sup>1</sup>	0.45%	0.17%	0.28%
Platinum International	0.08%	0.03%	0.05%
PM Capital Global Companies	0.09%	0.09%	0.00%
Sage Capital Equity Plus <sup>1</sup>	0.76%	0.38%	0.38%
Australian Property and Infrastructure Securities			
First Sentier Property Securities	0.01%	0.01%	0.00%
Ironbark Property Securities	0.06%	0.01%	0.05%
Martin Currie Real Income	0.08%	0.06%	0.02%
Pendal Property Investment	0.08%	0.08%	0.00%
Global Property and Infrastructure Securities			
First Sentier Global Listed Infrastructure	0.06%	0.05%	0.01%
First Sentier Global Property Securities	0.07%	0.05%	0.02%
Macquarie Global Listed Real Estate	0.05%	0.05%	0.00%
Magellan Infrastructure	0.05%	0.05%	0.00%
Quay Global Real Estate – Unhedged¹	0.10%	0.10%	0.00%
Resolution Capital Global Property Securities  Geared <sup>2</sup>	0.18%	0.18%	0.00%
Acadian Geared Australian Equity	0.12%	0.05%	0.07%
Acadian Geared Australian Equity  Acadian Geared Sustainable Global Equity	0.14%	0.08%	0.06%
CFS Geared Share	0.11%	0.10%	0.01%
of 3 dealed 3ffale	U.II70	0.1070	0.0170

These figures are inclusive of the net effect of GST and any related GST credits. Please note: Past costs are not a reliable indicator of future costs. Future costs may differ.

<sup>1</sup> The figures are estimates as these options have not been in existence for 12 months (as at 30 June 2023).

<sup>2</sup> The figures shown above are based on the net assets of each of the geared options. Please note that borrowing costs include costs incurred directly or indirectly in an underlying fund.

<sup>3</sup> The costs are estimates based on the costs incurred in the previous financial year.

#### Transaction costs – FirstChoice Wholesale Retirement Pension

Option name	(A) Gross transaction costs (p.a.) <sup>3</sup>	(B) Costs recovered (p.a.)	(C) Net transaction costs (p.a.) <sup>3</sup> (C=A-B)
CFS Multi-Manager Multi-Sector (These investment options are located in	the Investment Options	Menu.)	
CFS Defensive	0.05%	0.05%	0.00%
CFS Conservative	0.08%	0.04%	0.04%
CFS Diversified	0.07%	0.04%	0.03%
CFS Moderate	0.08%	0.03%	0.05%
CFS Balanced	0.08%	0.05%	0.03%
CFS Growth	0.09%	0.03%	0.06%
CFS High Growth	0.10%	0.04%	0.06%
CFS Geared Growth Plus <sup>2</sup>	0.25%	0.13%	0.12%
CFS Multi-Manager Single-Sector (These investment options are located	in the Investment Options	Menu.)	
CFS Fixed Interest	0.09%	0.09%	0.00%
CFS Alternatives	0.30%	0.06%	0.24%
CFS Australian Share	0.11%	0.05%	0.06%
CFS Australian Small Companies	0.25%	0.05%	0.20%
CFS Global Share	0.07%	0.03%	0.04%
CFS Global Share – Hedged	0.07%	0.03%	0.04%
CFS Asian Share	0.15%	0.10%	0.05%
CFS Emerging Markets	0.13%	0.13%	0.00%
CFS Property Securities	0.09%	0.05%	0.04%
CFS Global Property Securities	0.09%	0.05%	0.04%
CFS Global Infrastructure Securities	0.12%	0.05%	0.07%
CFS Geared Australian Share <sup>2</sup>	0.22%	0.06%	0.16%
CFS Geared Global Share <sup>2</sup>	0.44%	0.10%	0.34%
CFS ETF Exposure Series (These investment options are located in the In	vestment Options Menu.)		
CFS ETF Exposure Series: US Treasury Bills <sup>1</sup>	0.00%	0.00%	0.00%
CFS ETF Exposure Series: Physical Gold¹	0.01%	0.01%	0.00%
CFS ETF Exposure Series: All-World ex-US Shares <sup>1</sup>	0.01%	0.01%	0.00%
CFS ETF Exposure Series: US Shares¹	0.01%	0.01%	0.00%
CFS Lifestage options (These investment options are located in the Inves	tment Options Menu.)		
CFS Lifestage 1945-49¹	0.09%	0.02%	0.07%
CFS Lifestage 1950-54 <sup>1</sup>	0.10%	0.04%	0.06%
CFS Lifestage 1955-59¹	0.09%	0.03%	0.06%
CFS Lifestage 1960-64¹	0.08%	0.02%	0.06%
CFS Sustainability (This investment option is located in the Investment (	Options Menu.)		
CFS Thrive+ Sustainable Growth¹	0.40%	0.14%	0.26%
CFS Enhanced Index Series (These investment options are located in the	Investment Options Men	J.)	
CFS Enhanced Index Conservative	0.04%	0.03%	0.01%
CFS Enhanced Index Diversified	0.04%	0.04%	0.00%
CFS Enhanced Index Moderate	0.04%	0.04%	0.00%
CFS Enhanced Index Balanced	0.04%	0.04%	0.00%
CFS Enhanced Index Growth	0.06%	0.06%	0.00%
CFS Enhanced Index High Growth	0.08%	0.08%	0.00%
CFS Index Series (These investment options are located in the Investmen	nt Options Menu.)		
CFS Index Conservative	0.04%	0.03%	0.01%
	0.000/	0.000/	0.000/
CFS Index Diversified	0.02%	0.02%	0.00%

Option name	(A) Gross transaction costs (p.a.) <sup>3</sup>	(B) Costs recovered (p.a.)	(C) Net transaction costs (p.a.) <sup>3</sup> (C=A-B)
CFS Index Balanced	0.04%	0.04%	0.00%
CFS Index Growth	0.04%	0.04%	0.00%
CFS Index High Growth	0.04%	0.04%	0.00%
CFS Index Australian Bond	0.02%	0.02%	0.00%
CFS Index Global Bond	0.03%	0.03%	0.00%
CFS Index Australian Share	0.01%	0.01%	0.00%
CFS Index Global Share	0.00%	0.00%	0.00%
CFS Index Global Share – Hedged	0.01%	0.01%	0.00%
CFS Index Property Securities	0.01%	0.01%	0.00%
CFS Index Global Property Securities	0.02%	0.02%	0.00%
CFS Index Global Listed Infrastructure Securities	0.02%	0.02%	0.00%
CFS Geared Index Australian Share <sup>2</sup>	0.11%	0.11%	0.00%
CFS Geared Index Adstralian Share <sup>2</sup>	0.08%	0.08%	0.00%
Other Options (These investment options are located in the Inves		0.0070	0.0070
Alternative Income	stillent Options Menu.)		
Acadian Defensive Income	0.11%	0.09%	0.02%
First Sentier Target Return Income	0.11%	0.05%	0.02%
Pendal Monthly Income Plus	0.03%	0.03%	0.00%
Conservative	0.0470	0.04%	0.00%
	0.0/0/	0.050/	0.010/
AZ Sestante Conservative	0.06%	0.05%	0.01%
Context Capital Short Term <sup>1</sup>	0.07%	0.03%	0.04%
First Sentier Conservative	0.06%	0.03%	0.03%
Perpetual Conservative Growth	0.05%	0.05%	0.00%
Moderate			2.224
AZ Sestante Diversified	0.09%	0.07%	0.02%
Context Capital Medium Term <sup>1</sup>	0.08%	0.05%	0.03%
Evidentia Medium Term <sup>1</sup>	0.05%	0.05%	0.00%
First Sentier Balanced	0.11%	0.05%	0.06%
Perpetual Diversified Growth	0.09%	0.09%	0.00%
Growth			
First Sentier Diversified	0.12%	0.06%	0.06%
Pendal Sustainable Balanced	0.08%	0.05%	0.03%
Perpetual Balanced Growth	0.11%	0.11%	0.00%
Diversified Real Return			
Perpetual Diversified Real Return	0.16%	0.16%	0.00%
Schroder Real Return	0.06%	0.06%	0.00%
High Growth			
AZ Sestante Growth	0.15%	0.08%	0.07%
Context Capital Long Term <sup>1</sup>	0.08%	0.04%	0.04%
Evidentia Long Term¹	0.06%	0.05%	0.01%
First Sentier High Growth	0.12%	0.07%	0.05%
Single Manager Single-Sector (These investment options are loca	ated in the Investment Options Me	nu.)	
Cash and Deposits			
FirstRate Saver	0.00%	0.00%	0.00%
FirstRate Saver Non-Auto-rebalancing	0.00%	0.00%	0.00%
FirstRate Term Deposits	0.00%	0.00%	0.00%
Enhanced Cash			
CFS Enhanced Cash¹	0.00%	0.00%	0.00%
First Sentier Strategic Cash	0.00%	0.00%	0.00%

Option name	(A) Gross transaction costs (p.a.) <sup>3</sup>	(B) Costs recovered (p.a.)	(C) Net transaction costs (p.a.) <sup>3</sup> (C=A-B)
Short Duration Fixed Interest		-	
First Sentier Global Credit Income	0.07%	0.07%	0.00%
Franklin Australian Absolute Return Bond <sup>1</sup>	0.12%	0.12%	0.00%
Kapstream Absolute Return Income	0.06%	0.06%	0.00%
Macquarie Income Opportunities	0.06%	0.06%	0.00%
Mutual Income <sup>1</sup>	0.00%	0.00%	0.00%
Perpetual Diversified Income	0.03%	0.03%	0.00%
PM Capital Enhanced Yield	0.04%	0.04%	0.00%
Schroder Absolute Return Income	0.10%	0.10%	0.00%
Yarra Enhanced Income <sup>1</sup>	0.19%	0.16%	0.03%
Diversified Fixed Interest	<b>3.2</b> 273	0,2070	0.007.0
Affirmative Global Impact Bond	0.07%	0.07%	0.00%
Bentham Global Income <sup>1</sup>	0.02%	0.01%	0.01%
Brandywine Global Income Optimiser	0.13%	0.13%	0.00%
Colchester Global Government Bond	0.08%	0.08%	0.00%
First Sentier Diversified Fixed Interest	0.08%	0.08%	0.00%
PIMCO Diversified Fixed Interest <sup>1</sup>	0.13%	0.13%	0.00%
PIMCO Global Bond			
	0.04%	0.04%	0.00%
T. Rowe Price Dynamic Global Bond <sup>1</sup>	0.42%	0.12%	0.30%
UBS Diversified Fixed Income	0.05%	0.05%	0.00%
Australian Fixed Interest	0.050/	0.050/	0.000/
First Sentier Australian Bond	0.05%	0.05%	0.00%
Janus Henderson Tactical Income <sup>1</sup>	0.06%	0.01%	0.05%
Pendal Sustainable Australian Fixed Interest	0.17%	0.17%	0.00%
PIMCO Australian Bond¹	0.03%	0.03%	0.00%
Western Asset Australian Bond <sup>1</sup>	0.03%	0.03%	0.00%
Alternatives			
Aspect Absolute Return	0.31%	0.00%	0.31%
Aspect Diversified Futures	0.27%	0.00%	0.27%
Lower Volatility Share			
AB Managed Volatility Equities <sup>1</sup>	0.53%	0.04%	0.49%
Acadian Global Managed Volatility Equity	0.06%	0.04%	0.02%
First Sentier Equity Income	0.06%	0.03%	0.03%
Merlon Australian Share Income	0.16%	0.07%	0.09%
State Street Australian Equity	0.03%	0.03%	0.00%
Australian Share			
Acadian Australian Equity	0.05%	0.04%	0.01%
Airlie Australian Share <sup>1</sup>	0.12%	0.12%	0.00%
Alphinity Sustainable Share	0.10%	0.07%	0.03%
Antares Ex-20 Australian Equities <sup>1</sup>	0.26%	0.15%	0.11%
Ausbil Active Sustainable Equity	0.06%	0.05%	0.01%
Ausbil Australian Active Equity	0.03%	0.03%	0.00%
Bennelong Ex-20 Australian Equities	0.16%	0.12%	0.04%
DNR Capital Australian Equities High Conviction <sup>1</sup>	0.09%	0.09%	0.00%
DNR Capital Australian Equity Income <sup>1</sup>	0.00%	0.00%	0.00%
Fidelity Australian Equities	0.02%	0.02%	0.00%
First Sentier Concentrated Australian Share	0.07%	0.07%	0.00%
First Sentier Imputation	0.09%	0.08%	0.01%
Investors Mutual Australian Share	0.06%	0.06%	0.00%
Lazard Select Australian Equity	0.11%	0.05%	0.06%
Jotoot / tabliatian Equity	J.11/0	3.0370	3.0070

Option name	(A) Gross transaction costs (p.a.) <sup>3</sup>	(B) Costs recovered (p.a.)	(C) Net transaction costs (p.a.) <sup>3</sup> (C=A-B)
Pendal Australian Share	0.05%	0.05%	0.00%
Pendal Sustainable Australian Share	0.06%	0.05%	0.01%
Perennial Value Australian Share	0.30%	0.08%	0.22%
Perpetual Australian Share	0.15%	0.10%	0.05%
Perpetual Industrial Share	0.17%	0.04%	0.13%
Realindex Australian Share Value	0.01%	0.01%	0.00%
Schroder Australian Equity	0.04%	0.04%	0.00%
Solaris Core Australian Equity	0.13%	0.08%	0.05%
T. Rowe Price Australian Equity	0.13%	0.02%	0.11%
WaveStone Australian Share	0.10%	0.05%	0.05%
Australian Share – Small Companies			
Ausbil Australian Emerging Leaders	0.29%	0.05%	0.24%
Celeste Australian Small Companies	0.22%	0.14%	0.08%
Eiger Australian Small Companies	0.29%	0.29%	0.00%
First Sentier Australian Small Companies	0.08%	0.08%	0.00%
First Sentier Developing Companies	0.15%	0.09%	0.06%
First Sentier Future Leaders	0.31%	0.04%	0.27%
OC Premium Small Companies	0.26%	0.11%	0.15%
Realindex Australian Small Companies Value	0.03%	0.02%	0.01%
Global Share			
Acadian Sustainable Global Equity	0.07%	0.02%	0.05%
Antipodes Global	0.20%	0.09%	0.11%
Baillie Gifford Sustainable Growth	0.04%	0.03%	0.01%
Baillie Gifford Long Term Global Growth	0.02%	0.02%	0.00%
Barrow Hanley Concentrated Global Share <sup>1</sup>	0.05%	0.05%	0.00%
Barrow Hanley Global Share	0.16%	0.13%	0.03%
Epoch Global Equity Shareholder Yield	0.05%	0.02%	0.03%
GQG Partners Global Equity <sup>1</sup>	0.18%	0.18%	0.00%
GQG Partners Global Equity – Hedged¹	0.12%	0.12%	0.00%
Hyperion Global Growth Companies	0.15%	0.15%	0.00%
Intermede Global Equities <sup>1</sup>	0.03%	0.03%	0.00%
Ironbark Royal London Concentrated Global Share	0.12%	0.12%	0.00%
Ironbark Royal London Core Global Share <sup>1</sup>	0.07%	0.07%	0.00%
Magellan Global Share	0.03%	0.03%	0.00%
Magellan Global Share – Hedged	0.06%	0.06%	0.00%
MFS Global Equity	0.01%	0.01%	0.00%
Nanuk New World <sup>1</sup>	0.10%	0.10%	0.00%
Pendal Global Select <sup>1</sup>	0.08%	0.03%	0.05%
Realindex Global Share Value	0.03%	0.03%	0.00%
Realindex Global Share Value – Hedged	0.03%	0.03%	0.00%
Stewart Investors Worldwide Leaders Sustainability	0.03%	0.03%	0.00%
Stewart Investors Worldwide Sustainability	0.06%	0.06%	0.00%
Talaria Global Equity	0.29%	0.29%	0.00%
T. Rowe Price Global Equity	0.06%	0.03%	0.03%
T. Rowe Price Global Equity – Hedged	0.17%	0.11%	0.06%

Global Share – Emerging Markets         C.29%         0.29%         0.00%           Pendal Global Emerging Market Opportunities         0.09%         0.09%         0.00%           Platinum Asia         0.11%         0.08%         0.03%           Platinum Asia         0.11%         0.08%         0.03%           Realindex Emerging Markets Value         0.12%         0.05%         0.03%           Stewart Investors Global Emerging Markets Leaders Sustainability         0.06%         0.03%         0.03%           Specialist Share         3.11%         0.07%         0.04%           Acadian Global Equity Long Short         0.11%         0.07%         0.04%           Acadian Global Equity Long Short         0.17%         0.03%         0.14%           Acadian Global Equity Long Short         0.17%         0.03%         0.14%           Acadian Global Eguity Long Short         0.17%         0.03%         0.14%           Acadian Global Emerging Companies         0.20%         0.20%         0.00%           CFS Global Teopology Scopanies         0.20%         0.03%         0.02%           CFS Global Teopology & Communications         0.35%         0.25%         0.10%           L1 Capital Catalyst¹         0.15%         0.05%         0.02%		(A) Gross transaction	(B) Costs recovered	(C) Net transaction
Fidelity Asia         0.29%         0.29%         0.00%           Pendal Global Emerging Market Opportunities         0.09%         0.09%         0.00%           Platinum Asia         0.11%         0.08%         0.03%           Realindex Emerging Markets Value         0.12%         0.05%         0.07%           Stewart Investors Global Emerging Markets Leaders Sustainability         0.06%         0.03%         0.03%           Stewart Investors Global Emerging Markets Leaders Sustainability         0.06%         0.03%         0.03%           Stewart Investors Global Emerging Markets Leaders Sustainability         0.06%         0.03%         0.03%           Stewart Investors Global Emerging Markets Leaders Sustainability         0.06%         0.05%         0.03%         0.04%           Acadian Global Emerging Markets Leaders Sustainability         0.11%         0.07%         0.04%         0.14%           Acadian Global Emerging Markets Leaders Sustainability         0.11%         0.03%         0.04%         0.00%           Cadian Global Emerging Markets Leaders Sustainability         0.11%         0.05%         0.03%         0.02%           CFS Global Fechnology & Commanications         0.15%         0.15%         0.10%         0.05%	Option name	costs (p.a.) <sup>3</sup>	(p.a.)	costs (p.a.) <sup>3</sup> (C=A-B)
Pendal Global Emerging Market Opportunities         0.09%         0.09%         0.00%           Platinum Asia         0.11%         0.08%         0.03%           Realindex Emerging Markets Value         0.12%         0.05%         0.07%           Stewart Investors Global Emerging Markets Leaders Sustainability         0.06%         0.03%         0.03%           Specialist Share           Acadian Australian Equity Long Short         0.11%         0.07%         0.04%           Acadian Global Eguity Long Short         0.17%         0.03%         0.14%           Bell Global Emerging Companies         0.20%         0.20%         0.00%           CFS Global Health & Biotechnology         0.05%         0.03%         0.02%           CFS Global Tendology & Communications         0.15%         0.04%         0.11%           CFS Global Tenhology & Communications         0.35%         0.25%         0.10%           2 Global Tenhology & Communications         0.35%         0.25%         0.10%           2 Global Tenhology & Communications         0.47%         0.05%         0.42%           2 L1 Capital Catalyst **         0.15%         0.15%         0.10%           2 L2 Capital Catalyst **         0.05%         0.05%         0.05% <td< td=""><td></td><td></td><td></td><td></td></td<>				
Platinum Asia	•			
Realindex Emerging Markets Value         0.12%         0.05%         0.07%           Stewart Investors Global Emerging Markets Leaders Sustainability         0.06%         0.03%         0.03%           Specialist Share           Acadian Australian Equity Long Short         0.11%         0.07%         0.04%           Acadian Global Equity Long Short         0.17%         0.03%         0.14%           Bell Global Emerging Companies         0.20%         0.20%         0.00%           CFS Global Health & Biotechnology         0.05%         0.03%         0.02%           CFS Global Technology & Communications         0.15%         0.04%         0.11%           CFS Global Technology & Communications         0.35%         0.25%         0.10%           Janus Henderson Global Natural Resources         0.47%         0.05%         0.42%           L1 Capital Catalyst*         0.15%         0.15%         0.04%           L1 Capital Share-Plus Long-Short*         0.45%         0.17%         0.28%           Perpetual Share-Plus Long-Short*         0.15%         0.15%         0.05%           PM Capital Global Companies         0.10%         0.05%         0.05%           PM Capital Equity Plus*         0.00%         0.00%         0.00%	Pendal Global Emerging Market Opportunities	0.09%	0.09%	0.00%
Stewart Investors Global Emerging Markets Leaders Sustainability         0.06%         0.03%         0.03%           Specialist Share         Acadian Australian Equity Long Short         0.11%         0.07%         0.04%           Acadian Global Equity Long Short         0.17%         0.03%         0.14%           Bell Global Emerging Companies         0.20%         0.20%         0.00%           CFS Global Health & Biotechnology         0.05%         0.03%         0.02%           CFS Global Technology & Communications         0.35%         0.25%         0.01%           CFS Global Technology & Communications         0.35%         0.25%         0.10%           CFS Global Technology & Communications         0.35%         0.25%         0.01%           CFS Global Technology & Communications         0.35%         0.25%         0.01%           CFS Global Technology & Communications         0.35%         0.25%         0.10%           L1 Capital Catalyst¹         0.15%         0.05%         0.10%           L1 Capital Catalyst¹         0.15%         0.15%         0.05%           Perpetual Share-Plus Long-Short¹         0.45%         0.17%         0.28%           PM Capital Global Companies         0.10%         0.05%         0.05%           Australia	Platinum Asia		0.08%	
Specialist Share         Acadian Australian Equity Long Short         0.11%         0.07%         0.04%           Acadian Global Equity Long Short         0.17%         0.03%         0.14%           Bell Global Emerging Companies         0.20%         0.20%         0.00%           CFS Global Health & Biotechnology         0.05%         0.03%         0.02%           CFS Global Small Companies         0.15%         0.04%         0.11%           CFS Global Technology & Communications         0.35%         0.25%         0.10%           Janus Henderson Global Natural Resources         0.47%         0.05%         0.42%           L1 Capital Catalyst¹         0.15%         0.15%         0.00%           Perpetual Share-Plus Long-Short¹         0.45%         0.17%         0.28%           Platinum International         0.10%         0.05%         0.05%           PM Capital Global Companies         0.10%         0.05%         0.05%           Sage Capital Equity Plus¹         0.76%         0.38%         0.38%           Australian Property and Infrastructure Securities         0.09%         0.02%         0.05%           Ironbark Property Securities         0.09%         0.07%         0.02%           Pendal Property Investment         0.08%	Realindex Emerging Markets Value	0.12%	0.05%	0.07%
Acadian Australian Equity Long Short         0.11%         0.07%         0.04%           Acadian Global Equity Long Short         0.17%         0.03%         0.14%           Bell Global Emerging Companies         0.20%         0.20%         0.00%           CFS Global Health & Biotechnology         0.05%         0.03%         0.02%           CFS Global Small Companies         0.15%         0.04%         0.11%           CFS Global Technology & Communications         0.35%         0.25%         0.10%           Janus Henderson Global Natural Resources         0.47%         0.05%         0.42%           L1 Capital Catalyst¹         0.15%         0.15%         0.00%           Perpetual Share-Plus Long-Short¹         0.45%         0.17%         0.28%           Platinum International         0.10%         0.05%         0.05%           Platinum International         0.10%         0.10%         0.00%           PM Capital Equity Plus¹         0.06%         0.38%         0.38%           Australian Property and Infrastructure Securities           First Sentier Property Securities         0.02%         0.02%         0.05%           Martin Currie Real Income         0.09%         0.07%         0.02%           Pendal Property Investment <td>Stewart Investors Global Emerging Markets Leaders Sustainability</td> <td>0.06%</td> <td>0.03%</td> <td>0.03%</td>	Stewart Investors Global Emerging Markets Leaders Sustainability	0.06%	0.03%	0.03%
Acadian Global Equity Long Short         0.17%         0.03%         0.14%           Bell Global Emerging Companies         0.20%         0.20%         0.00%           CFS Global Health & Biotechnology         0.05%         0.03%         0.02%           CFS Global Small Companies         0.15%         0.04%         0.11%           CFS Global Technology & Communications         0.35%         0.25%         0.10%           Janus Henderson Global Natural Resources         0.47%         0.05%         0.42%           L1 Capital Catalyst¹         0.15%         0.15%         0.00%           Perpetual Share-Plus Long-Short¹         0.45%         0.17%         0.28%           Platinum International         0.10%         0.05%         0.05%           PM Capital Global Companies         0.10%         0.10%         0.00%           Sage Capital Equity Plus¹         0.76%         0.38%         0.38%           Australian Property and Infrastructure Securities         0.02%         0.02%         0.00%           Ironbark Property Securities         0.07%         0.02%         0.05%           Martin Currie Real Income         0.09%         0.07%         0.02%           Pendal Property and Infrastructure Securities         0.06%         0.06%         0.0	Specialist Share			
Bell Global Emerging Companies         0.20%         0.20%         0.00%           CFS Global Health & Biotechnology         0.05%         0.03%         0.02%           CFS Global Small Companies         0.15%         0.04%         0.11%           CFS Global Technology & Communications         0.35%         0.25%         0.10%           Danus Henderson Global Natural Resources         0.47%         0.05%         0.42%           L1 Capital Catalyst¹         0.15%         0.15%         0.00%           Perpetual Share-Plus Long-Short¹         0.45%         0.17%         0.28%           Platinum International         0.10%         0.05%         0.05%           PM Capital Global Companies         0.10%         0.10%         0.00%           Sage Capital Equity Plus¹         0.76%         0.38%         0.38%           Australian Property and Infrastructure Securities         0.02%         0.02%         0.00%           Ironbark Property Securities         0.07%         0.02%         0.05%           Martin Currie Real Income         0.09%         0.07%         0.02%           Pendal Property Investment         0.08%         0.08%         0.00%           Global Property and Infrastructure Securities         0.06%         0.06%         0.00% <td>Acadian Australian Equity Long Short</td> <td>0.11%</td> <td>0.07%</td> <td>0.04%</td>	Acadian Australian Equity Long Short	0.11%	0.07%	0.04%
CFS Global Health & Biotechnology         0.05%         0.03%         0.02%           CFS Global Small Companies         0.15%         0.04%         0.11%           CFS Global Technology & Communications         0.35%         0.25%         0.10%           Janus Henderson Global Natural Resources         0.47%         0.05%         0.42%           L1 Capital Catalyst¹         0.15%         0.15%         0.00%           Perpetual Share-Plus Long-Short¹         0.45%         0.17%         0.28%           Platinum International         0.10%         0.05%         0.05%           PM Capital Global Companies         0.10%         0.10%         0.05%           Sage Capital Equity Plus¹         0.76%         0.38%         0.38%           Australian Property and Infrastructure Securities         0.02%         0.02%         0.00%           Ironbark Property Securities         0.09%         0.02%         0.05%           Martin Currie Real Income         0.09%         0.07%         0.02%           Pendal Property Investment         0.08%         0.08%         0.00%           Global Property and Infrastructure Securities         0.06%         0.06%         0.00%           First Sentier Global Listed Infrastructure         0.06%         0.06%         <	Acadian Global Equity Long Short	0.17%	0.03%	0.14%
CFS Global Small Companies         0.15%         0.04%         0.11%           CFS Global Technology & Communications         0.35%         0.25%         0.10%           Janus Henderson Global Natural Resources         0.47%         0.05%         0.42%           L1 Capital Catalyst¹         0.15%         0.15%         0.00%           Perpetual Share-Plus Long-Short¹         0.45%         0.17%         0.28%           Platinum International         0.10%         0.05%         0.05%           PM Capital Global Companies         0.10%         0.10%         0.00%           Sage Capital Equity Plus¹         0.76%         0.38%         0.38%           Australian Property and Infrastructure Securities         0.02%         0.02%         0.00%           Ironbark Property Securities         0.07%         0.02%         0.05%           Martin Currie Real Income         0.09%         0.07%         0.02%           Pendal Property Investment         0.08%         0.08%         0.00%           Global Property and Infrastructure Securities         0.06%         0.06%         0.00%           First Sentier Global Listed Infrastructure         0.06%         0.06%         0.00%           First Sentier Global Property Securities         0.08%         0.06%	Bell Global Emerging Companies	0.20%	0.20%	0.00%
CFS Global Technology & Communications         0.35%         0.25%         0.10%           Janus Henderson Global Natural Resources         0.47%         0.05%         0.42%           L1 Capital Catalyst¹         0.15%         0.15%         0.00%           Perpetual Share-Plus Long-Short¹         0.45%         0.17%         0.28%           Platinum International         0.10%         0.05%         0.05%           PM Capital Global Companies         0.10%         0.10%         0.00%           Sage Capital Equity Plus¹         0.76%         0.38%         0.38%           Australian Property and Infrastructure Securities         0.02%         0.02%         0.00%           First Sentier Property Securities         0.07%         0.02%         0.05%           Martin Currie Real Income         0.09%         0.07%         0.02%           Pendal Property Investment         0.08%         0.08%         0.00%           Global Property and Infrastructure Securities         0.06%         0.06%         0.00%           First Sentier Global Listed Infrastructure         0.06%         0.06%         0.00%           First Sentier Global Property Securities         0.08%         0.06%         0.02%           Macquarie Global Listed Real Estate         0.05% <td< td=""><td>CFS Global Health &amp; Biotechnology</td><td>0.05%</td><td>0.03%</td><td>0.02%</td></td<>	CFS Global Health & Biotechnology	0.05%	0.03%	0.02%
Janus Henderson Global Natural Resources         0.47%         0.05%         0.42%           L1 Capital Catalyst¹         0.15%         0.15%         0.00%           Perpetual Share-Plus Long-Short¹         0.45%         0.17%         0.28%           Platinum International         0.10%         0.05%         0.05%           PM Capital Global Companies         0.10%         0.10%         0.00%           Sage Capital Equity Plus¹         0.76%         0.38%         0.38%           Australian Property and Infrastructure Securities         0.02%         0.02%         0.00%           Ironbark Property Securities         0.07%         0.02%         0.05%           Martin Currie Real Income         0.09%         0.07%         0.02%           Pendal Property Investment         0.08%         0.08%         0.00%           Global Property and Infrastructure Securities         0.06%         0.06%         0.00%           First Sentier Global Listed Infrastructure         0.06%         0.06%         0.00%           First Sentier Global Listed Real Estate         0.05%         0.05%         0.00%	CFS Global Small Companies	0.15%	0.04%	0.11%
L1 Capital Catalyst¹         0.15%         0.15%         0.00%           Perpetual Share-Plus Long-Short¹         0.45%         0.17%         0.28%           Platinum International         0.10%         0.05%         0.05%           PM Capital Global Companies         0.10%         0.10%         0.00%           Sage Capital Equity Plus¹         0.76%         0.38%         0.38%           Australian Property and Infrastructure Securities         0.02%         0.02%         0.00%           Ironbark Property Securities         0.07%         0.02%         0.05%           Martin Currie Real Income         0.09%         0.07%         0.02%           Pendal Property Investment         0.08%         0.08%         0.00%           Global Property and Infrastructure Securities         5         0.06%         0.06%         0.00%           First Sentier Global Listed Infrastructure         0.08%         0.06%         0.00%         0.02%           First Sentier Global Property Securities         0.08%         0.06%         0.00%         0.02%           Macquarie Global Listed Real Estate         0.05%         0.05%         0.00%         0.00%	CFS Global Technology & Communications	0.35%	0.25%	0.10%
Perpetual Share-Plus Long-Short¹         0.45%         0.17%         0.28%           Platinum International         0.10%         0.05%         0.05%           PM Capital Global Companies         0.10%         0.10%         0.00%           Sage Capital Equity Plus¹         0.76%         0.38%         0.38%           Australian Property and Infrastructure Securities         0.02%         0.02%         0.00%           Ironbark Property Securities         0.07%         0.02%         0.05%           Martin Currie Real Income         0.09%         0.07%         0.02%           Pendal Property Investment         0.08%         0.08%         0.00%           Global Property and Infrastructure Securities         5         0.06%         0.00%           First Sentier Global Listed Infrastructure         0.06%         0.06%         0.00%           First Sentier Global Property Securities         0.08%         0.06%         0.02%           Macquarie Global Listed Real Estate         0.05%         0.05%         0.00%	Janus Henderson Global Natural Resources	0.47%	0.05%	0.42%
Platinum International         0.10%         0.05%         0.05%           PM Capital Global Companies         0.10%         0.10%         0.00%           Sage Capital Equity Plus¹         0.76%         0.38%         0.38%           Australian Property and Infrastructure Securities         0.02%         0.02%         0.00%           Ironbark Property Securities         0.07%         0.02%         0.05%           Martin Currie Real Income         0.09%         0.07%         0.02%           Pendal Property Investment         0.08%         0.08%         0.00%           Global Property and Infrastructure Securities         0.06%         0.06%         0.00%           First Sentier Global Listed Infrastructure         0.06%         0.06%         0.02%           First Sentier Global Property Securities         0.08%         0.06%         0.02%           Macquarie Global Listed Real Estate         0.05%         0.05%         0.00%	L1 Capital Catalyst <sup>1</sup>	0.15%	0.15%	0.00%
PM Capital Global Companies         0.10%         0.10%         0.00%           Sage Capital Equity Plus¹         0.76%         0.38%         0.38%           Australian Property and Infrastructure Securities         0.02%         0.02%         0.00%           First Sentier Property Securities         0.07%         0.02%         0.05%           Martin Currie Real Income         0.09%         0.07%         0.02%           Pendal Property Investment         0.08%         0.08%         0.00%           Global Property and Infrastructure Securities         0.06%         0.06%         0.00%           First Sentier Global Listed Infrastructure         0.08%         0.06%         0.00%           First Sentier Global Property Securities         0.08%         0.06%         0.02%           Macquarie Global Listed Real Estate         0.05%         0.05%         0.00%	Perpetual Share-Plus Long-Short <sup>1</sup>	0.45%	0.17%	0.28%
Sage Capital Equity Plus¹         0.76%         0.38%         0.38%           Australian Property and Infrastructure Securities         0.02%         0.02%         0.00%           First Sentier Property Securities         0.07%         0.02%         0.05%           Ironbark Property Securities         0.07%         0.02%         0.05%           Martin Currie Real Income         0.09%         0.07%         0.02%           Pendal Property Investment         0.08%         0.08%         0.00%           Global Property and Infrastructure Securities         0.06%         0.06%         0.00%           First Sentier Global Listed Infrastructure         0.08%         0.06%         0.02%           Macquarie Global Property Securities         0.08%         0.05%         0.00%	Platinum International	0.10%	0.05%	0.05%
Australian Property and Infrastructure Securities           First Sentier Property Securities         0.02%         0.02%         0.00%           Ironbark Property Securities         0.07%         0.02%         0.05%           Martin Currie Real Income         0.09%         0.07%         0.02%           Pendal Property Investment         0.08%         0.08%         0.00%           Global Property and Infrastructure Securities         0.06%         0.06%         0.00%           First Sentier Global Listed Infrastructure         0.08%         0.06%         0.02%           Macquarie Global Property Securities         0.08%         0.06%         0.02%           Macquarie Global Listed Real Estate         0.05%         0.05%         0.00%	PM Capital Global Companies	0.10%	0.10%	0.00%
First Sentier Property Securities         0.02%         0.02%         0.00%           Ironbark Property Securities         0.07%         0.02%         0.05%           Martin Currie Real Income         0.09%         0.07%         0.02%           Pendal Property Investment         0.08%         0.08%         0.00%           Global Property and Infrastructure Securities         5         0.06%         0.06%         0.00%           First Sentier Global Listed Infrastructure         0.08%         0.06%         0.02%           Macquarie Global Listed Real Estate         0.05%         0.05%         0.00%	Sage Capital Equity Plus <sup>1</sup>	0.76%	0.38%	0.38%
Ironbark Property Securities         0.07%         0.02%         0.05%           Martin Currie Real Income         0.09%         0.07%         0.02%           Pendal Property Investment         0.08%         0.08%         0.00%           Global Property and Infrastructure Securities         0.06%         0.06%         0.00%           First Sentier Global Listed Infrastructure         0.08%         0.06%         0.02%           Macquarie Global Property Securities         0.08%         0.06%         0.02%           Macquarie Global Listed Real Estate         0.05%         0.05%         0.00%	Australian Property and Infrastructure Securities			
Martin Currie Real Income         0.09%         0.07%         0.02%           Pendal Property Investment         0.08%         0.08%         0.00%           Global Property and Infrastructure Securities         V         V           First Sentier Global Listed Infrastructure         0.06%         0.06%         0.00%           First Sentier Global Property Securities         0.08%         0.06%         0.02%           Macquarie Global Listed Real Estate         0.05%         0.05%         0.00%	First Sentier Property Securities	0.02%	0.02%	0.00%
Pendal Property Investment0.08%0.08%0.00%Global Property and Infrastructure SecuritiesFirst Sentier Global Listed Infrastructure0.06%0.06%0.00%First Sentier Global Property Securities0.08%0.06%0.02%Macquarie Global Listed Real Estate0.05%0.05%0.00%	Ironbark Property Securities	0.07%	0.02%	0.05%
Global Property and Infrastructure Securities  First Sentier Global Listed Infrastructure  0.06%  0.06%  0.06%  0.06%  0.02%  Macquarie Global Listed Real Estate  0.05%  0.05%  0.00%	Martin Currie Real Income	0.09%	0.07%	0.02%
First Sentier Global Listed Infrastructure 0.06% 0.06% 0.00%  First Sentier Global Property Securities 0.08% 0.06% 0.02%  Macquarie Global Listed Real Estate 0.05% 0.05% 0.00%	Pendal Property Investment	0.08%	0.08%	0.00%
First Sentier Global Property Securities 0.08% 0.06% 0.02% Macquarie Global Listed Real Estate 0.05% 0.05% 0.00%	Global Property and Infrastructure Securities			
Macquarie Global Listed Real Estate 0.05% 0.05% 0.00%	First Sentier Global Listed Infrastructure	0.06%	0.06%	0.00%
	First Sentier Global Property Securities	0.08%	0.06%	0.02%
	Macquarie Global Listed Real Estate	0.05%	0.05%	0.00%
Magellan Infrastructure 0.05% 0.05% 0.00%	Magellan Infrastructure	0.05%	0.05%	0.00%
Quay Global Real Estate – Unhedged¹ 0.10% 0.10% 0.00%		0.10%	0.10%	0.00%
Resolution Capital Global Property Securities 0.19% 0.19% 0.00%		0.19%	0.19%	0.00%
Geared <sup>2</sup>	Geared <sup>2</sup>			
Acadian Geared Australian Equity 0.11% 0.04% 0.07%	Acadian Geared Australian Equity	0.11%	0.04%	0.07%
Acadian Geared Sustainable Global Equity 0.18% 0.09% 0.09%		0.18%	0.09%	0.09%
CFS Geared Share 0.20% 0.20% 0.00%	CFS Geared Share	0.20%	0.20%	0.00%

These figures are inclusive of the net effect of GST and any related GST credits. Please note: Past costs are not a reliable indicator of future costs. Future costs may differ.

<sup>1</sup> The figures are estimates as these options have not been in existence for 12 months (as at 30 June 2023).

<sup>2</sup> The figures shown above are based on the net assets of each of the geared options. Please note that borrowing costs include costs incurred directly or indirectly in an underlying fund.

<sup>3</sup> The costs are estimates based on the costs incurred in the previous financial year.

#### Transaction costs – FirstChoice Wholesale Pre-Retirement Pension

	(A) Gross transaction	(B) Costs recovered	(C) Net transaction
Option name	costs (p.a.) <sup>3</sup>	(p.a.)	costs (p.a.) <sup>3</sup> (C=A-B)
CFS Multi-Manager Multi-Sector (These investment options are located	in the Investment Options I	Menu.)	
CFS TTR Defensive	0.12%	0.12%	0.00%
CFS TTR Conservative	0.10%	0.06%	0.04%
CFS TTR Diversified	0.12%	0.08%	0.04%
CFS TTR Moderate	0.12%	0.07%	0.05%
CFS TTR Balanced	0.14%	0.09%	0.05%
CFS TTR Growth	0.13%	0.06%	0.07%
CFS TTR High Growth	0.15%	0.08%	0.07%
CFS Multi-Manager Single-Sector (These investment options are located	d in the Investment Options	Menu.)	
CFS TTR Fixed Interest	0.11%	0.11%	0.00%
CFS TTR Alternatives	0.30%	0.06%	0.24%
CFS TTR Australian Share	0.13%	0.06%	0.07%
CFS TTR Australian Small Companies	0.33%	0.14%	0.19%
CFS TTR Global Share	0.08%	0.04%	0.04%
CFS TTR Emerging Markets	0.14%	0.11%	0.03%
CFS TTR Property Securities	0.18%	0.12%	0.06%
CFS TTR Global Infrastructure Securities	0.25%	0.17%	0.08%
CFS Lifestage options (These investment options are located in the Inve	estment Options Menu.)		
CFS TTR Lifestage 1955-59¹	0.09%	0.03%	0.06%
CFS TTR Lifestage 1960-64¹	0.08%	0.02%	0.06%
CFS Sustainability (This investment option is located in the Investment	t Options Menu.)		
CFS TTR Thrive+ Sustainable Growth¹	0.40%	0.14%	0.26%
CFS Enhanced Index Series (These investment options are located in the	e Investment Options Menu	ı.)	
CFS TTR Enhanced Index Conservative	0.06%	0.04%	0.02%
CFS TTR Enhanced Index Diversified	0.06%	0.05%	0.01%
CFS TTR Enhanced Index Moderate	0.05%	0.04%	0.01%
CFS TTR Enhanced Index Balanced	0.07%	0.05%	0.02%
CFS TTR Enhanced Index Growth	0.07%	0.06%	0.01%
CFS TTR Enhanced Index High Growth	0.10%	0.08%	0.02%
CFS Index Series (These investment options are located in the Investme	ent Options Menu.)		
CFS TTR Index Conservative	0.09%	0.07%	0.02%
CFS TTR Index Diversified	0.08%	0.07%	0.01%
CFS TTR Index Moderate	0.14%	0.14%	0.00%
CFS TTR Index Balanced	0.11%	0.11%	0.00%
CFS TTR Index Growth	0.10%	0.10%	0.00%
CFS TTR Index High Growth	0.09%	0.08%	0.01%
CFS TTR Index Australian Bond	0.11%	0.11%	0.00%
CFS TTR Index Global Bond	0.13%	0.13%	0.00%
CFS TTR Index Australian Share	0.01%	0.01%	0.00%
CFS TTR Index Global Share	0.02%	0.02%	0.00%
CFS TTR Index Global Share – Hedged	0.02%	0.02%	0.00%
CFS TTR Index Property Securities	0.02%	0.02%	0.00%
CFS TTR Index Floperty Securities	0.06%	0.02%	0.00%
of a trivial and a condition of the conditions	0.0070	0.0070	0.0070

Option name	(A) Gross transaction costs (p.a.) <sup>3</sup>	(B) Costs recovered (p.a.)	(C) Net transaction costs (p.a.) <sup>3</sup> (C=A-B)
Other Multi-Sector (These investment options are located in t	he Investment Options Menu.)		
Alternative Income	·		
Acadian TTR Defensive Income	0.17%	0.11%	0.06%
Pendal TTR Monthly Income Plus	0.08%	0.08%	0.00%
Conservative			
AZ Sestante TTR Conservative	0.19%	0.08%	0.11%
Context Capital TTR Short Term <sup>1</sup>	0.07%	0.03%	0.04%
First Sentier TTR Conservative	0.11%	0.07%	0.04%
Perpetual TTR Conservative Growth	0.30%	0.30%	0.00%
Moderate			
AZ Sestante TTR Diversified	0.08%	0.04%	0.04%
Context Capital TTR Medium Term <sup>1</sup>	0.08%	0.05%	0.03%
Evidentia TTR Medium Term <sup>1</sup>	0.05%	0.05%	0.00%
First Sentier TTR Balanced	0.59%	0.54%	0.05%
Perpetual TTR Diversified Growth	0.23%	0.15%	0.08%
Growth			
First Sentier TTR Diversified	0.22%	0.14%	0.08%
Perpetual TTR Balanced Growth	0.66%	0.61%	0.05%
Diversified Real Return			
Perpetual TTR Diversified Real Return	0.16%	0.16%	0.00%
Schroder TTR Real Return	0.10%	0.10%	0.00%
High Growth	0.1070	0.2070	0.0070
AZ Sestante TTR Growth <sup>1</sup>	0.21%	0.13%	0.08%
Context Capital TTR Long Term <sup>1</sup>	0.08%	0.04%	0.04%
Evidentia TTR Long Term <sup>1</sup>	0.06%	0.05%	0.01%
Single Manager Single-Sector (These investment options are lo			0.0170
Cash and Deposits	scated in the investment options me	114.)	
FirstRate TTR Saver	0.00%	0.00%	0.00%
FirstRate TTR Saver Non-Auto-rebalancing <sup>1</sup>	0.00%	0.00%	0.00%
Enhanced Cash	0.0070	0.0070	0.0070
First Sentier TTR Strategic Cash	0.00%	0.00%	0.00%
Short Duration Fixed Interest	0.0070	0.0070	0.0070
First Sentier TTR Global Credit Income	0.29%	0.29%	0.00%
Franklin TTR Australian Absolute Return Bond	0.14%	0.14%	0.00%
Kapstream TTR Absolute Return Income	0.14%	0.14%	0.00%
Macquarie TTR Income Opportunities	0.06%	0.06%	0.00%
Mutual TTR Income <sup>1</sup>	0.00%	0.06%	0.00%
Perpetual TTR Diversified Income	0.07%	0.07%	0.00%
PM Capital TTR Enhanced Yield	0.08%	0.08%	0.00%
Schroder TTR Absolute Return Income	0.13%	0.13%	0.00%
Yarra TTR Enhanced Income <sup>1</sup> Diversified Fixed Interest	0.19%	0.16%	0.03%
	0.000/	0.0407	0.0404
Bentham TTR Global Income <sup>1</sup>	0.02%	0.01%	0.01%
Brandywine TTR Global Income Optimiser	0.28%	0.28%	0.00%
Colchester TTR Global Government Bond	0.10%	0.10%	0.00%
First Sentier TTR Diversified Fixed Interest	0.52%	0.52%	0.00%
PIMCO TTR Diversified Fixed Interest	0.16%	0.16%	0.00%
PIMCO TTR Global Bond	0.07%	0.07%	0.00%
T. Rowe Price TTR Dynamic Global Bond <sup>1</sup>	0.42%	0.12%	0.30%
UBS TTR Diversified Fixed Income	0.07%	0.07%	0.00%

Option name	(A) Gross transaction costs (p.a.) <sup>3</sup>	(B) Costs recovered (p.a.)	(C) Net transaction costs (p.a.) <sup>3</sup> (C=A-B)
Australian Fixed Interest	<u> </u>		·
First Sentier TTR Australian Bond	0.14%	0.14%	0.00%
Janus Henderson TTR Tactical Income <sup>1</sup>	0.06%	0.01%	0.05%
Pendal TTR Sustainable Australian Fixed Interest	0.05%	0.05%	0.00%
PIMCO TTR Australian Bond	0.04%	0.04%	0.00%
Western Asset TTR Australian Bond <sup>1</sup>	0.03%	0.03%	0.00%
Alternatives			
Aspect TTR Diversified Futures	0.26%	0.00%	0.26%
Lower Volatility Share			
Acadian TTR Global Managed Volatility Equity	0.10%	0.06%	0.04%
First Sentier TTR Equity Income	0.09%	0.04%	0.05%
Merlon TTR Australian Share Income	0.22%	0.10%	0.12%
State Street TTR Australian Equity	0.08%	0.08%	0.00%
Australian Share			
Alphinity TTR Sustainable Share	0.17%	0.12%	0.05%
Antares TTR Ex-20 Australian Equities <sup>1</sup>	0.26%	0.15%	0.11%
Ausbil TTR Australian Active Equity	0.19%	0.19%	0.00%
Bennelong TTR Ex-20 Australian Equities	0.20%	0.11%	0.09%
DNR Capital TTR Australian Equities High Conviction <sup>1</sup>	0.09%	0.09%	0.00%
Fidelity TTR Australian Equities	0.03%	0.03%	0.00%
First Sentier TTR Concentrated Australian Share	0.15%	0.12%	0.03%
First Sentier TTR Imputation	0.40%	0.36%	0.04%
Investors Mutual TTR Australian Share	0.09%	0.09%	0.04%
	0.16%	0.08%	0.08%
Lazard TTR Select Australian Equity  Pendal TTR Australian Share	0.26%	0.08%	0.08%
Perennial Value TTR Australian Share	0.69%	0.46%	0.23%
		0.46%	
Perpetual TTR Australian Share	0.26%		0.08%
Perpetual TTR Industrial Share	0.42%	0.27%	0.15%
Realindex TTR Australian Share Value	0.02%	0.02%	0.00%
Schroder TTR Australian Equity	0.08%	0.07%	0.01%
T. Rowe Price TTR Australian Equity	0.16%	0.05%	0.11%
WaveStone TTR Australian Share	0.13%	0.07%	0.06%
Australian Share – Small Companies			/
Ausbil TTR Australian Emerging Leaders	0.34%	0.09%	0.25%
First Sentier TTR Australian Small Companies	0.27%	0.26%	0.01%
OC TTR Premium Small Companies	0.31%	0.13%	0.18%
Global Share			
Baillie Gifford TTR Long Term Global Growth	0.09%	0.08%	0.01%
Barrow Hanley TTR Global Share <sup>1</sup>	0.12%	0.12%	0.00%
Epoch TTR Global Equity Shareholder Yield	0.07%	0.03%	0.04%
GQG Partners TTR Global Equity <sup>1</sup>	0.18%	0.18%	0.00%
GQG Partners TTR Global Equity – Hedged¹	0.12%	0.12%	0.00%
Intermede TTR Global Equities <sup>1</sup>	0.03%	0.03%	0.00%
Ironbark Royal London TTR Concentrated Global Share <sup>1</sup>	0.27%	0.27%	0.00%
Ironbark Royal London TTR Core Global Share <sup>1</sup>	0.07%	0.07%	0.00%
Magellan TTR Global Share	0.03%	0.03%	0.00%
Magellan TTR Global Share – Hedged	0.04%	0.04%	0.00%
MFS TTR Global Equity	0.02%	0.02%	0.00%
Nanuk TTR New World <sup>1</sup>	0.10%	0.10%	0.00%

Option name	(A) Gross transaction costs (p.a.) <sup>3</sup>	(B) Costs recovered (p.a.)	(C) Net transaction costs (p.a.) <sup>3</sup> (C=A-B)
Pendal TTR Global Select <sup>1</sup>	0.08%	0.03%	0.05%
Realindex TTR Global Share Value	0.06%	0.06%	0.00%
Realindex TTR Global Share Value – Hedged	0.19%	0.19%	0.00%
Stewart Investors TTR Worldwide Sustainability	0.07%	0.07%	0.00%
Talaria TTR Global Equity	0.66%	0.63%	0.03%
T. Rowe Price TTR Global Equity	0.07%	0.03%	0.04%
T. Rowe Price TTR Global Equity – Hedged	0.18%	0.11%	0.07%
Global Share – Emerging Markets			
Pendal TTR Global Emerging Market Opportunities	0.28%	0.26%	0.02%
Platinum TTR Asia	0.16%	0.13%	0.03%
Specialist Share			
Bell TTR Global Emerging Companies <sup>1</sup>	0.13%	0.08%	0.05%
L1 Capital TTR Catalyst¹	0.15%	0.15%	0.00%
Perpetual TTR Share-Plus Long-Short <sup>1</sup>	0.45%	0.17%	0.28%
Platinum TTR International	0.10%	0.05%	0.05%
Sage Capital TTR Equity Plus <sup>1</sup>	0.76%	0.38%	0.38%
Australian Property and Infrastructure Securities			
Pendal TTR Property Investment	0.11%	0.09%	0.02%
Global Property and Infrastructure Securities			
First Sentier TTR Global Listed Infrastructure	0.08%	0.05%	0.03%
First Sentier TTR Global Property Securities	0.16%	0.12%	0.04%
Macquarie TTR Global Listed Real Estate	0.08%	0.08%	0.00%
Magellan TTR Infrastructure	0.08%	0.08%	0.00%
Quay TTR Global Real Estate – Unhedged¹	0.10%	0.10%	0.00%
Resolution Capital TTR Global Property Securities	0.15%	0.15%	0.00%
Geared <sup>2</sup>			
CFS TTR Geared Share	0.21%	0.14%	0.07%

These figures are inclusive of the net effect of GST and any related GST credits. Please note: Past costs are not a reliable indicator of future costs. Future costs may differ.

<sup>1</sup> The figures are estimates as these options have not been in existence for 12 months (as at 30 June 2023).

<sup>2</sup> The figures shown above are based on the net assets of each of the geared options. Please note that borrowing costs include costs incurred directly or indirectly in an underlying fund.

<sup>3</sup> The costs are estimates based on the costs incurred in the previous financial year.

#### Other operating expenses and abnormal costs

The trust deed allows for the ongoing operating costs, charges and expenses (such as registry, audit, regulatory, production of the offer documents and taxation advice) and other administration and management costs, charges and expenses that relate to the trust, to be paid directly from the trust. Alternatively, the trustee is entitled to recover these costs from the trust. However, we pay such amounts ourselves. The trust deed does not place any limit on the amount of these costs that can be paid from the trust.

Abnormal costs such as the costs of investor meetings, changes to the trust deed, recovery and realisation of assets and defending legal proceedings are paid from the FirstChoice Trust. These costs are incurred fairly infrequently.

#### What is paid to your adviser?

The adviser recommending this product may receive from us certain non-monetary benefits allowed under law ('soft dollar'). Under our obligations pursuant to the *Corporations Act 2001* and the Financial Services Council Code of Practice, we keep a record of soft dollar payments which we are entitled to make to dealer groups or advisers.

Dealer groups and other licensees who have an arrangement with us may receive remuneration from us to the extent that it is permitted under law. This includes remuneration for services provided to us in relation to FirstChoice Managed Accounts which will be negotiated directly with individual dealer groups or licensees. Any remuneration will be paid out of the fees we derive from you that are indicated in the tables in the 'Additional explanation of fees and costs' section in a given year. If these amounts are paid, they are paid by us from our revenue and are not an extra amount paid from the fund, nor are they a further amount you pay. Please see the Financial Services Guide for further information on related party remuneration.

#### Adviser service fee

You can arrange for the cost of advice services provided by your adviser, which relates to your investment in the fund, to be deducted from your account by setting up an adviser service fee (ASF). An ASF can be deducted monthly as an ongoing or fixed term arrangement, or as a one-off arrangement.

Where an ASF is deducted from your superannuation or pension account it must be:

- consented to by you in writing and provided to us
- for advice and services provided only to you
- for advice relating to your superannuation or pension account, from which the fee is being deducted
- a reasonable amount for the advice and services provided to you.

Your adviser must provide you with a detailed summary of the fees you've agreed to pay, including the amount which relates to your superannuation account. No amount of the ASF may relate to advice about an insurance product held outside of superannuation, a non-superannuation investment such as an investment property, or other superannuation accounts. AIL has complete discretion to decline a request to pay adviser service fees, including in order to comply with its obligations under any applicable laws. An ASF deduction which does not relate to advice concerning your superannuation account in the fund may be considered to be an illegal early release of superannuation and tax penalties may apply.

In the event where the rights of your adviser and/or their licensee have been assigned or novated to another person or entity, the agreed fees and payments of these fees, may transfer to that person or entity. Where your superannuation account balance is transferred due to a Successor Fund Transfer/Intra-Fund Transfer (trustee does not change), the agreed fees may transfer to the new account.

You can generally choose the investment option from which your ASF is deducted. Where you do not nominate an investment option or the investment option you nominate has insufficient funds to pay the fee, we will generally deduct the fee from the most conservative investment option you hold at the time the fee is deducted. ASFs are typically deducted within the first five business days of the following month.

#### One-off adviser service fee

A one-off adviser service fee is charged as a set dollar amount. You can choose to have this one-off fee deducted proportionately from all investment options in which you're invested or from one specified investment option. Where the fee is deducted from all your investment options, it will be based the investment weighting of your account as at the day the fee is deducted.

#### Ongoing or fixed term adviser service fees

An ongoing or fixed term adviser service fee, which is deducted monthly, can be charged as:

- a percentage of your account value, and/or
- a set dollar amount.

You can't arrange for both an ongoing and a fixed term fee to be deducted at the same time. Where the fee is charged as a percentage of your account balance, the fee deduction will occur at the beginning of each month and will generally be calculated based on the number of days in the previous month that the fee was applied to your account. If you request for a specific dollar amount to be deducted each month, that amount will thereafter be deducted at the beginning of each month until the fee arrangement ends or is terminated. Pro-rata fee calculations are not applied to fixed dollar fee arrangements. No deduction will occur after the arrangement ends or is terminated, except where the arrangement ends on the last day of the month.

In the event where your adviser changes the ongoing or fixed term adviser service fee arrangement from a percentage of your account balance to a fixed dollar amount or vice versa, this will affect the amount of adviser service fee you pay for that month. However the total adviser service fees for the duration of the fixed dollar fee arrangement with your adviser remain the same.

The below table outlines the calculation of adviser service fees in the month where there is a change of adviser service fee arrangement.

### Example – Balance of \$50,000 and new ASF request received on 15 June 2023

ASF changed from fixed dollar amount to percentage of account balance  Existing ASF \$30 per month 1% of the account balance p.a.  New ASF 1% of the account balance p.a.  Total ASF deducted for the month of June 2023  Note: no deduction will occur if the arrangement ends or is terminated, except where the arrangement ends of the last day of the month.  PLUS  \$20.83 for the percentage based fees deducted for the 15 days from 1–15 June 2023.  PLUS  \$30 for the fixed dollar amount fee for the month of June.  Note: no deduction will occur if the arrangement ends on the last day of the month.  PLUS  \$22.22 for the percentage based fees deducted for the 16 days from 15–30 June 2023.  Total: \$22.22  Total: \$50.83	_			
New ASF  1% of the account balance p.a.  Total ASF deducted for the month of June.  Note: no deduction will occur if the arrangement ends or is terminated, except where the arrangement ends of the month.  PLUS  \$20.83 for the percentage based fees deducted for the 15 days from 1–15 June 2023.  PLUS  \$30 for the fixed dollar amount fee for the month of June.  Note: no deduction will occur if the arrangement ends on the last day of the month.  PLUS  \$22.22 for the percentage based fees deducted for the 16 days from 15–30 June 2023.			fixed dollar amount to percentage of	percentage of account balance to fixed
balance p.a.  Total ASF deducted for the month of June 2023  Note: no deduction will occur if the arrangement ends or is terminated, except where the arrangement ends of the month.  PLUS  \$20.83 for the percentage based fees deducted for the 15 days from 1–15 June 2023.  PLUS  \$30 for the fixed dollar amount fee for the month of June.  Note: no deduction will occur if the arrangement ends or is terminated, except where the arrangement ends or is terminated, except where the arrangement ends or is terminated, except where the arrangement ends on the last day of the month.		Existing ASF	\$30 per month	
deducted for the month of June 2023  Note: no deduction will occur if the arrangement ends or is terminated, except where the arrangement ends of the last day of the month.  PLUS  \$22.22 for the percentage based fees deducted for the 15 days from 1–15 June 2023.  PLUS  \$30 for the fixed dollar amount fee for the month of June.  Note: no deduction will occur if the arrangement ends or is terminated, except where the arrangement ends or is terminated, except where the arrangement ends or the last day of the month.		New ASF		\$30 per month
,		deducted for the month of	amount fee for the month of June.  Note: no deduction will occur if the arrangement ends or is terminated, except where the arrangement ends on the last day of the month.  PLUS  \$22.22 for the percentage based fees deducted for the 16 days from 15–30	the 15 days from 1–15 June 2023.  PLUS  \$30 for the fixed dollar amount fee for the month of June.  Note: no deduction will occur if the arrangement ends or is terminated, except where the arrangement ends on the
			Total: \$22.22	Total: \$50.83

Please note: This example is for illustration purposes only and assumes the daily account balance does not change. In practice, the actual percentage based fees are calculated daily and will vary based on the account balance which also fluctuates daily.

An ongoing or fixed term adviser service fee may only be deducted from one investment option and it must be the same investment option from which other account based fees and costs, such as insurance premiums, are deducted.

Where you agree to pay an ongoing or fixed term adviser service fee this will continue to be deducted from your account until:

- the term of the arrangement ends and, if an ongoing fee arrangement, you do not renew the arrangement, or
- you, or your adviser, ask us to stop the fee arrangement.

We recommend speaking to your adviser before making changes to the ASF as this may affect the advice and services they provide to you.

Any ongoing or fixed term adviser service fee will be paid to the current adviser listed on your account. You can change your adviser or renegotiate your adviser service fee with your adviser at any time by providing a new written consent.

### Your written consent to deduct the fees from your account

To set-up an adviser service fee on your account, we must be provided with a completed adviser service fee form. This form requires you to consent to the amount of the adviser service fee that is to be deducted from your account and to which adviser the fee is to be paid (through their dealer group).

The form also outlines the frequency, time and amount of any fees, a reasonable estimate of the fees you will pay in the next 12 months if it is not a set dollar fee and, for fixed term and one-off fees, the services to be provided by your adviser. In addition to the form provided to us, details of the adviser service fee must also be disclosed to you by your adviser in a Statement of Advice or other related advice documentation, such as a Record of Advice.

Where you do not consent to an ASF, your adviser can't arrange for it to be deducted from your account. Your consent for an ongoing adviser service fee must be renewed annually through your adviser. The fee arrangement will terminate on the 'end date' you and your adviser provide to us on an adviser service fee form, if you do not provide prior consent to renew the fee.

Please note: Paying an adviser service fee from a FirstRate Term Deposit will be treated as an early withdrawal and this will reduce your interest rate, or the amount you receive may be subject to an adjustment (reduction), depending on the investment term you choose. Please refer to the Reference Guide – FirstChoice Wholesale Personal Super and Pension for further details. The trustee may at its discretion limit, reduce or refuse to deduct an adviser service fee or refuse to record or deal with your adviser at any time.

The trustee sets guidelines for the amount of adviser service fees deemed reasonable to be released from your superannuation account based on your account balance. Where your fees are outside of these set guidelines they will be reduced or removed. We will notify you and your adviser if this occurs. You and your adviser may discuss an alternative means for payment.

You should discuss the services your adviser will provide to you as a result of the fees you pay. If you have any queries in relation to the advice or services received your adviser is best placed to assist you with these.

If you want to know how much you are paying in fees to your adviser, you can visit FirstNet to view your transaction history, alternatively you can contact us or your adviser directly.

#### Portfolio rebate

You may be entitled to a portfolio rebate of part of the administration and investment fees and costs on your investment options depending on the size of your portfolio invested in eligible FirstChoice products. Eligible FirstChoice products included in the calculation of your portfolio rebate are:

- FirstChoice Wholesale Investments,
- FirstChoice Wholesale Personal Super,
- FirstChoice Wholesale Pension,
- FirstChoice Investments, and
- FirstChoice Employer Super.

Portfolio rebates are calculated and paid net of income tax.

Portfolio rebates are calculated monthly using your account balances¹ and the rebate rate that applied on the last day of the month. Portfolio rebates will be credited to your account in the form of additional units six-monthly in September and March while your account remains open. If you close your account, your redemption will only include a rebate up to the most recently completed calculation prior to the final redemption.

Unless you nominate a particular option, the portfolio rebates will be paid to your options as outlined on page A2 (FirstChoice Wholesale Personal Super) and A2 (FirstChoice Wholesale Pension) in the application forms.

Although your investments in FirstChoice Employer Super, the First Sentier Strategic Cash, CFS Enhanced Cash and the FirstRate investment options in any of the eligible FirstChoice products count towards whether you are eligible for the portfolio rebate, no rebate is payable on amounts invested in those options.

1 In calculating your portfolio rebate, your account balance is determined using the gross unit price of each option.

FirstChoice accounts that are individually owned and held under the same Member ID (OIN) are automatically counted towards your portfolio rebate.

You can also nominate investments held in joint names or as trustee for a trust or superannuation fund to be included in your portfolio rebate – however this linking process does not occur automatically for these account types. If you hold more than one Member ID (OIN), or own a non-individual account, please contact us to ensure you are receiving the correct level of rebate. Each account can only be linked to one Member ID (OIN) for portfolio rebate purposes. We do not allow linking of nominee company accounts.

If you have more than one eligible FirstChoice product, all your investments will be aggregated for the purposes of calculating the portfolio rebate, and the rebate will be paid to each eligible product in proportion to your total portfolio.

The following table details the level of portfolio rebate you may be entitled to:

Value of eligible FirstChoice products	
and investment options	Portfolio rebate (p.a.)
\$0-\$100,000	Nil
next \$400,000	0.05%
next \$500,000	0.10%
over \$1,000,000	0.20%

**Please note:** First Sentier Strategic Cash, CFS Enhanced Cash, FirstRate investment options and FirstChoice Employer Super are counted first in each tier amount.

**Example calculation:** A FirstChoice Wholesale Personal Super member has the following investments:

•	FirstRate Saver (Saver option)	\$100,000
•	First Sentier Strategic Cash (Cash option)	\$100,000
•	CFS Balanced	\$1,800,000
•	TOTAL PORTFOLIO	\$2,000,000

Portfolio balance	Rate	Portfolio rebate
First \$100,000 (Cash/Saver options counted first)	\$100,000 × 0.00%	\$0
Next \$400,000 (Cash/Saver option – \$100,000 remaining × 0.00% plus \$300,000 × 0.05%)	\$300,000 × 0.05%	\$150
Next \$500,000	\$500,000 × 0.10%	\$500
Over \$1,000,000	\$1,000,000 × 0.20%	\$2,000
TOTAL		\$2,650

**Please note:** This is just an example. In practice, any actual portfolio rebate will depend on the options you are invested in and your investment balance.

We may change the portfolio rebate level or eligibility criteria at any time. If you require any clarification, please refer to cfs.com.au, contact Investor Services on 13 13 36 or speak to your financial adviser.

Avanteos Investments Limited ABN 20 096 259 979 AFSL 245531 is the issuer of each of the eligible FirstChoice super and pension products. Colonial First State Investments Limited ABN 98 002 348 352, AFSL 232468 is the issuer of each of the eligible FirstChoice investments products. You should consider the PDS for the relevant FirstChoice product (which is available by contacting us on 13 13 36) and consider talking to a financial adviser before making an investment decision in relation to the product.

#### Client fee rebate

We may choose to offer a rebate of the monthly Administration fee in respect of members of certain advisers. If you are eligible for a rebate, it will be credited to your accounts monthly and referred to as a 'Client fee rebate' in the annual statement and on FirstNet. If you leave your adviser, your rebate may cease. If you close or rollover your account prior to the date of the rebate calculation and payment, your withdrawal benefit will not include any rebate.

If we choose to reduce or cease to apply a Client fee rebate, we will provide you with at least 30 days' notice prior to the change. Other changes to the fee rebate may occur without any prior notice.

### Insurance costs (FirstChoice Wholesale Personal Super only)

#### Insurance premiums

The cost of insurance premiums depends on the amount of cover you choose and your personal circumstances, including your gender, health, occupation, age and smoking status.

The insurance premium is deducted monthly in advance from one of your options. You or your adviser must specify the option from which the insurance premium is deducted on the insurance application form.

**Please note:** Choosing FirstRate Term Deposits investment options for premium deductions will be an 'early withdrawal' and reduce the interest you receive. Please refer to the Reference Guide – FirstChoice Wholesale Personal Super and Pension.

#### Insurance administration fee

An insurance administration fee of up to 10.0% (including the net effect of GST and any related GST credits) of Death, Death and Total and Permanent Disablement and Salary Continuance premiums is charged for administering your insurance arrangements.

This administration fee is included in the standard premium rates and is not an additional fee charged to your account.

For more information on insurance, please refer to section 7 'Insurance in FirstChoice Wholesale Personal Super' and the FirstChoice Wholesale Personal Super Insurance booklet.

#### **Taxation**

Please refer to section 6 'Taxation' for further details.

#### **Expenses**

Where any expenses of an option other than outlined below are tax deductible, the benefit is already reflected in the daily unit price for the option.

#### Tax deductibility of fees

The fees quoted in this PDS are shown before any allowance for tax payable.

Under current tax legislation, the fund may be able to claim a tax deduction (currently at the rate of 15%) on fees payable in the fund, including administration fees and costs. This deduction is passed on to the members of the fund at the time the fees are levied (through the unit price for administration and investment fees and costs). As a result, the actual fees charged are net of the tax deduction and cannot be claimed in your personal tax return (where applicable).

#### Tax deductibility of insurance premiums

Similarly, the insurance premiums quoted in the PDS are shown before any allowance for tax payable.

Under current tax legislation, the fund is able to claim a tax deduction in respect of all or part of the insurance premiums paid through your account.

This deduction is passed on to the members of the fund, at the time each monthly premium is deducted from your account. As a result, the actual insurance premium charged against your account reflects the benefit of the tax deduction and cannot be claimed in your personal tax return.

#### **6** Taxation

Super is taxed in three stages: when it comes into the fund (super contributions), when it is in the fund (investment earnings) and when it leaves the fund (super benefits). There are many rules surrounding these taxes and a variety of factors which may impact the amount of tax you pay.

#### Tax on super contributions

Tax is deducted from certain contributions made to your account. The trustee pays the tax directly to the Australian Taxation Office (ATO). Compulsory employer contributions (e.g. Super Guarantee), salary sacrifice contributions, and personal contributions for which you claim a tax deduction, made to your account are generally subject to 15% tax unless you exceed your concessional contributions cap.

Personal contributions that you make from your post-tax salary are classified as non-concessional contributions. You do not pay tax on these contributions as long as they are below your non-concessional contributions cap and you have not claimed a tax deduction for them.

Please refer to the Reference Guide – FirstChoice Wholesale Personal Super and Pension for further information about the taxation of super contributions and contributions caps.

**Warning:** If you exceed the contributions caps, you may also be liable for tax of up to the top marginal tax rate (plus applicable levies), depending on your circumstances and the types of contributions.

#### Warning: Your Tax File Number (TFN)

Under super law (Superannuation Industry (Supervision) Act 1993), we can collect, use and disclose your TFN. If you provide your TFN, it will be treated confidentially. We may disclose your TFN to another superannuation provider when your benefits are being transferred, unless you request us in writing that your TFN not be disclosed to any other superannuation provider.

If you give us your TFN you are giving us consent to use it for legal purposes, including:

- calculating the tax on any benefits you're entitled to
- providing information, including your TFN, to the Commissioner of Taxation.

#### What are the advantages of providing it?

You don't have to give us your TFN – it's not required by law and it is not an offence to decline to give us your TFN. But giving us your TFN has the following advantages:

- we will be able to accept all permitted types of contributions to your account(s)
- other than the tax that may ordinarily apply, you will not pay more tax than you need to – this affects both contributions to your super and benefit payments when you start drawing down your super benefits
- it will make it much easier to find different super accounts in your name so that you receive all your super benefits when you retire.

#### When will we be checking and updating your TFN?

Under current legislation, we are required to check whether you have supplied us with a valid TFN whenever we roll over or transfer your account balance. We may do this more often, to ensure that we have the most current and valid data for you. Where you don't provide us with a valid TFN, we may update our records with a valid TFN provided by the ATO. In such an event, we will not inform you of this update. If we receive a TFN from the ATO, you will be taken to have provided your TFN.

If you don't provide your TFN and you roll over your balance from another fund, the trustee of the other fund may provide your TFN. If so, we will update our records accordingly.

**Please note:** The legal purposes may change in the future following legislative change and the consequences of not providing your TFN may also change.

#### Tax on investment earnings in accumulation

Income which is earned in the fund (investment earnings) is taxed at a maximum rate of 15%<sup>1</sup>. The effective rate of tax varies from fund to fund, depending on the level of tax deductions in the fund plus any tax offsets available. This may actually result in the tax being lower than 15%.

Taxation costs are reflected in the unit price of each option, except for the FirstRate options. The FirstRate options have a fixed unit price, and the interest rate credited will be net of super earnings tax of 15%.

#### Tax on super benefits

The amount of tax you pay on your super benefits depends on the type of super benefit, your age and whether you choose to receive your benefits as a lump sum or a pension. The amount of tax will also depend on the tax components that make up your super benefit.

In most cases, all super benefits, both lump sum and pension from **taxed** super funds such as this fund, are not subject to tax if you're age 60 or over (excluding certain death benefit payments). If you access your super before age 60, you may have to pay tax on all or part of your benefit.

There may be tax advantages in rolling your super into a pension, rather than taking it as a lump sum.

#### How pensions are taxed

If you hold an account based pension, the fund does not pay tax on investment earnings on assets supporting your pension, whereas earnings on assets supporting a pre-retirement pension are taxed at a maximum of 15%.<sup>2</sup>

On commencement of your pension, your account balance will be proportioned between your:

- · taxable component, and
- tax-free component.

For further information on your tax components, please call Investor Services on 13 13 36.

The taxation components of each pension payment amount will be in the same proportion as your account balance on the commencement of your pension. You should talk to your financial adviser about what this means for you given your individual objectives, financial situation and needs.

No tax is payable:

- on your whole pension payment amount if you are age 60 or over
- on the tax-free component of your pension payment amount, or
- on your whole pension payment amount if you are receiving a pension because you are an eligible pension dependant of a member who died age 60 or over.

If you are under age 60, tax may be withheld from the taxable component of your pension payment amount:

 calculated on current income tax rates (taking into account whether you can claim the tax-free threshold and various tax offsets)<sup>3</sup>

- if you have reached your preservation age (your preservation age will be between ages 55 and 60, depending on your date of birth) or are permanently disabled or are an eligible pension dependant of a member who died under age 60, you are entitled to a 15% pension tax offset on the tax withheld
- at the highest marginal tax rate (plus applicable levies), if you have not quoted your TFN and do not have a TFN exemption.

If tax is withheld from your pension payment amounts, we will give you a Payment Summary annually that you must include in your personal income tax return.

**Please note:** Irregular pension payments and lump sum payments taken outside of your scheduled pension payments may be taxed differently.

You should talk with your financial adviser about how a pension may be appropriate for your individual objectives, financial situation and needs.

#### Capital gains tax

#### Accumulation and pre-retirement pension

A net capital gain realised upon the sale of assets is also included in the fund's assessable income for tax purposes. For assets held for more than 12 months, only 2/3 of the net capital gain is assessable. Tax costs due to realised capital gains are reflected in the unit price of your investment option.

A provision is also made for future estimated tax liabilities associated with unrealised capital gains and losses on assets held by the fund and is also reflected in the unit price of your investment option. When withdrawing from an investment option or switching, capital gains tax is not separately deducted from your account. This is because an estimate of future tax on unrealised capital gains has already been factored in.

#### Retirement phase pension

The fund does not pay tax on retirement phase pension investment earnings – this includes where your preretirement pension has become a retirement phase income stream (for example where you have retired and notified us, or reached age 65). Account based pensions are also retirement phase pensions.

You should talk with your financial adviser about how super or a pension may be appropriate for your individual objectives, financial situation and needs.

You should read the important information (incorporated by reference) about how super and pensions are taxed before making a decision. Please refer to the Reference Guide – FirstChoice Wholesale Personal Super and Pension, available online at cfs.com.au/fcwps or by calling 13 13 36. The material relating to tax may change between the time you read this PDS and the day you sign the application form.

<sup>1</sup> The Government has proposed applying an additional 15% tax to super earnings corresponding to total super balances above \$3 million from the 2025–26 year. While draft legislation has been released for consultation, at the time of writing this proposal is not yet law.

<sup>2</sup> Once you reach age 65, or notify us that you satisfy another eligible condition of release (retirement, terminal medical condition or permanent incapacity), future earnings on investments used to fund your pension are tax free.

<sup>3</sup> If you would like us to adjust the amount withheld from payments made to you, or need to advise us of changes to information you have previously provided, you must complete a 'Withholding declaration and upward variation agreement' form, available from www.ato.gov.au

### 7 Insurance in FirstChoice Wholesale Personal Super

Insurance is a very important part of your financial planning, as it provides you and your family with financial security should something unexpected happen to you. Linking insurance to your super can potentially be both cost and tax-effective.

Insurance cover is provided through group policies issued to the trustee.

#### Types of insurance cover

FirstChoice Wholesale Personal Super offers a range of insurance cover options to suit your individual needs. These options are:

- · Death only cover
- Death and Total and Permanent Disablement (TPD) cover
- Salary Continuance Insurance (SCI) cover.

Insurance cover can be increased or reduced to meet your changing needs. It is therefore important that you regularly review your insurance arrangements. We recommend that you speak to your financial adviser before applying for insurance cover.

#### When does your cover commence?

Your application for insurance cover will need to be assessed by AIA Australia (the insurer). Your insurance cover will commence when:

- the insurer has accepted your application for insurance, and
- you have a sufficient account balance in FirstChoice Wholesale Personal Super to cover the monthly insurance premiums.

You will be notified in writing of AIA Australia's assessment of your application and, if it is accepted, the date that your insurance cover or increase in cover commences.

#### How much does your insurance cover cost?

Insurance premiums are the cost that you pay for insurance cover. Insurance premiums vary according to your age, gender, occupation and type of cover. Insurance premiums may also be affected by your health, whether or not you smoke and any sporting or recreational activities in which you may participate.

Premiums are calculated based on your age next birthday, the type of insurance cover that you hold and the applicable premium rate. To work out how much your premium is likely to cost, please refer to the FirstChoice Wholesale Personal Super Insurance booklet for more detailed information or call us for a premium estimate on 13 13 36.

Premiums are paid each month in advance and are deducted from your account on or around the 15th of each month.

You can cancel your insurance at any time but if you subsequently decide you would like to reinstate your insurance, you may be required to provide medical evidence.

If you wish to apply for insurance cover, you must complete the insurance application form and personal statement which is provided in the FirstChoice Wholesale Personal Super Insurance booklet.

Important information (incorporated by reference) regarding the insurance benefits available to you is outlined in the FirstChoice Wholesale Personal Super Insurance booklet, which is available online at cfs.com.au/firstchoiceinsurance. Alternatively, your adviser can provide you with this booklet or you can call Investor Services on 13 13 36 and a copy will be provided to you free of charge. You should read this information carefully in order to decide whether the insurance offered is appropriate for your circumstances.

### 8 How to open an account, cooling-off period, financial advice and complaints

You should read all parts of the PDS. You can contact Investor Services on 13 13 36 or email us at contactus@cfs.com.au if you would like a paper copy to be sent to you free of charge or for further information regarding the product. You should assess whether the product is appropriate for you and speak to your financial adviser before making a decision to invest in the product.

If you decide to invest in the product, you should always check that you are completing an application accompanying the most up-to-date version of the PDS.

By completing the application, you agree to the content of the PDS available at the date you first become an investor in FirstChoice Wholesale Personal Super or FirstChoice Wholesale Pension. Thereafter, we will notify you of changes to the information in the PDS in accordance with our legal obligations. The trustee of the funds is not bound to accept an application.

#### Complete the forms

Complete the application included with or accompanied by the PDS (either paper or online) and send or submit it to us in accordance with the instructions. If you complete the paper application, please refer to the application form checklist to help you determine which forms to complete.

Units in FirstChoice Wholesale cannot be issued to you unless you use the paper or online application (and complete all steps detailed in the checklist if paper application is used).

If we cannot issue the product immediately after receiving your application and application monies (for whatever reason), these monies will be deposited in a trust account. Any interest on these monies will be retained by us. This does not apply if a SuperFirst Transfer Facility (see page 4) is used.

#### Documents available on the website

Information regarding trustee and executive remuneration and other documents we are required to provide under super legislation (such as a copy of the trust deed) are available online.

You can find all this information at cfs.com.au/about-us/corporate-governance/trustee-and-fund-documents

#### FirstChoice Wholesale Personal Super only

Product dashboards (when required) will also be available online at cfs.com.au

#### Is there a cooling-off period?

A 14-day 'cooling-off period' will apply to your initial investment in the funds in certain circumstances. Scheduled pension payments for FirstChoice Wholesale Pension accounts will not be made during this time. If, during the 14-day cooling-off period, you decide that FirstChoice Wholesale Personal Super, FirstChoice Wholesale Pension or the SuperFirst Transfer Facility does not meet your needs, then contact your financial adviser and advise us in writing.

Amounts that are, or become 'preserved' or 'restricted non-preserved' cannot be refunded directly to you if you take advantage of the 14-day cooling-off period (unless you satisfy a condition of release). We will roll over or transfer these amounts to the super fund, Retirement Savings Account (RSA) or Approved Deposit Fund (ADF) you nominate. However, the amount will still be reported to the ATO.

The 14 days start when your transaction confirmation is received by you or five days after your units are issued, whichever is earlier.

We will refund your investment, reduced or increased for market movements. We will also deduct any tax or duty incurred and an amount for reasonable transaction and administration costs we incur in relation to your investment in the fund, including determining your application. As a result, the amount returned to you may be less than your original investment.

Please note that the cooling-off period will lapse if you transact on your account within the 14 days.

Under normal circumstances we will return your investment within seven working days of you notifying us (and, where relevant, once we have established your identity). For more information, please call Investor Services on 13 13 36.

#### Financial advice

We understand that the world of superannuation can be confusing. That is why we have selected Otivo\* to provide you with access to 'limited advice' which includes advice on a range of important topics, like:

- understanding the most suitable investment option(s) within the fund
- advising on what contributions you can make and how to make additional contributions
- determining what insurance is available to you in the fund and what cover may be suitable for you

Limited advice is available from Otivo by calling our contact centre on 13 13 36. All aspects of limited advice may not be available as at the date of this PDS. Provision of Otivo advice will require your consent before deduction of a small fee from your superannuation account enabling you to access a range of Otivo limited advice topics for a period of 12 months. Full terms and conditions for the Otivo limited advice service are available at cfs.otivo.com. Otivo is not a related party of CFSIL or AIL.

Please note that the advice provided by Otivo is limited advice, which may or may not be sufficient for your needs. Full personal advice is more comprehensive and capable of taking into account more complex needs. If you believe your needs are more complex, but don't already have an adviser, you can locate an adviser on the CFS 'find an adviser' tool on our website. Alternatively, there is a full list of advisers in Australia on the ASIC MoneySmart website. If you engage with a financial adviser and receive personal advice, you may be able to deduct the cost of the advice from your superannuation account.

\* Otivo Pty Ltd (ABN 47 602 457 732 AFSL 485665)

#### What to do if you have a complaint

We recognise that even in the best run organisations things can go wrong. If you have a complaint, please tell us so we can work with you to try and fix the problem. We aim to resolve complaints promptly and we will do all we can to resolve the situation for you.

In resolving your complaint, we will:

- acknowledge your complaint and make sure we understand the issues
- · record your complaint and investigate the matters raised
- do everything we can to fix any problems
- · keep you informed of our progress
- give you our name, a reference number and contact details so that you can follow up at any time and
- provide a written resolution letter (for complaints not resolved within 5 business days), which explains our investigation, decision and reasons for our decision.

We will make every effort to resolve your query as quickly as possible, but no later than 45 days, unless your complaint relates to a death benefit distribution, in which case no later than 90 days.

Occasionally, there may be delays in responding to your complaint, due to the complexity of the resolution or due to circumstances outside of our control. If this occurs we will let you know about the delay, the reason for the delay and your options, including your right to complain to the external dispute body.

To lodge a complaint, you can contact us by:

Phone	13 13 36 Monday to Friday – for our contact centre operating hours, please refer to cfs.com.au/about-us/contact-us
Email	membercare@cfs.com.au
Website	Submit a feedback form (cfs.com.au/feedback)
Mail	CFS Complaints Resolution GPO Box 3956 Sydney NSW 2001

#### **External dispute resolution**

If at any time you are not satisfied with the handling of your complaint or the resolution we have provided, you can lodge a complaint with the Australian Financial Complaints Authority (AFCA). AFCA provides fair and independent financial services complaint resolution that is free to consumers. You can contact AFCA by:

Website: www.afca.org.au Email: info@afca.org.au Phone: 1800 931 678 (free call)

Mail: Australian Financial Complaints Authority

GPO Box 3

Melbourne VIC 3001

Time limits may apply to complain to AFCA so you should act promptly or otherwise consult the AFCA website to find out if or when the time limit relevant to your circumstances expires.

#### Managing conflicts of interest

CBA holds an interest in CFS through its significant minority interest in HoldCo.

All related party transactions are conducted on arm's length terms. Accordingly, AIL believes that related parties are receiving reasonable remuneration. Any conflict of interest or potential conflict of interest is managed in accordance with CFS's Conflicts Management Policy. AIL is the trustee of superannuation funds and makes its investment decisions in accordance with its systems and processes separately from other CFS entities and CBA. The available investments may include securities or other financial products issued by other CFS entities or CBA. As a result, their activities may have an effect on the investments. Other CFS entities may have investments in CFS and may derive associated benefits/ returns on those investments.

AIL makes no representation as to the future performance of any underlying investments held in the superannuation funds, including those issued by other CFS entities or CBA. AIL, other CFS entities, members of CBA and their directors and employees may hold, buy or sell shares or other financial products included in the options in the superannuation funds. They may have business relationships (including joint ventures) with related parties or any of the entities included in the superannuation funds. In addition, they may from time to time advise AIL in relation to activities unconnected with the superannuation funds. Such relationships and advisory roles may include acting as general financial adviser in respect of, without limitation, corporate advice, financing, funds management, property and other services. The directors and employees of AIL, other CFS entities and members of CBA may hold directorships in the companies included in the superannuation funds. Any confidential information they receive as a result of the business relationships, advisory roles and directorships discussed above will not be made available to AIL.



#### FirstChoice Wholesale Personal Super



## Scan the QR code with your mobile device for an interactive PDF of the FirstChoice Wholesale Personal Super application form

Units in FirstChoice Wholesale Personal Super will only be issued on receipt of the completed application form and any documents required to be attached, issued together with the PDS dated 18 November 2023. You should read all parts of the current PDS before applying. Refer to the Application form checklist for instructions on how to complete this form.

### FirstChoice Wholesale Pension



# Scan the QR code with your mobile device for an interactive PDF of the FirstChoice Wholesale Pension application form

A FirstChoice Wholesale Pension account will only be established on receipt of a completed application form and any documents required to be attached, issued together with the PDS dated 18 November 2023. You should read all parts of the current PDS before applying. Refer to the Application form checklist for instructions on how to complete this form.



## Personal Super

**Application Forms** 



# **Application form checklist**

## Send your completed application form to:

Colonial First State, Reply Paid 27, Sydney NSW 2001 or via the secure online system (e-Post) with FirstNet Investor and FirstNet Adviser

### Which forms should you complete?

How can you	Application Form (page A3)	Non-lapsing Death Benefit Nomination (page C1)	Consolidate my super (page D1)
Make a super contribution	•		
Transfer/Roll over super funds from another institution	•		•
Nominate who receives your benefit on death	•	•	

### FirstChoice Wholesale Personal Super application form

To ensure that we are able to	process your application quickly and efficiently, please check that you have completed the following step
Step 1 – Part A	Your details - Complete sections 1-4
Account details	Nominate to open a new account or link to an existing account.
Investor details	Provide your full name, date of birth and <b>Tax File Number</b> (refer to the PDS for further details).
Contact details	Provide your contact details, including residential address.
Online services	You are automatically provided with access to online services. Do not cross the box if you want online access.
Step 2 – Part B	Your investment – Complete sections 5–7
Contribution/Rollover details	Provide details of your contribution and/or rollover. If you are making a personal contribution and intend to claim a <b>personal tax deduction</b> , you must provide us with a completed notice of intent to claim or vary a deduction for personal super contributions form, available in the forms library at cfs.com.au/forms or from the ATO.
	You must have already notified the trustee of your super fund and received an acknowledgement from the truste before applying for a pension. You will not be able to lodge this request once you have commenced a pension.
	<b>Note:</b> If you are making a <b>Downsizer contribution</b> , you will need to provide us with a Downsizer contribution into super form (available from the ATO). You must give your signed and dated election form to us either with the contribution or before it is made. It is not valid if the contribution is already made.
	<b>Note:</b> If you are making a <b>CGT</b> contribution, you will need to provide us with a CGT cap election form (available fron the ATO) either with the contribution or before it is made. If you don't provide us with the form, we must treat the contribution as a non-concessional contribution and it will count towards your non-concessional contributions cap.
	<b>Note:</b> If you are making a <b>personal injury payment</b> , you will need to provide us with a contribution for personal injury election form (available from the ATO) either with the contribution or before it is made. If you don't provide us with this form, we must treat the contribution as a non-concessional contribution.
	<b>Note:</b> If you are making a <b>re-contribution of COVID-19 early release of superannuation amounts</b> , you will need to provide us with a Notice of re-contribution of COVID-19 early release amounts form (available from the ATO) either with the contribution or before it is made. If you don't provide us with this form, we must treat the contribution as a non-concessional contribution.
	We can receive Downsizer contributions, CGT contributions, personal injury contributions, and re-contributions or COVID-19 early release superannuation amounts in the form of a direct debit deduction from your bank account We can't accept these payments via Electronically Funded Transfers or BPAY.
	Due to regulatory changes, we can only receive SMSF rollovers via the SuperStream electronic payment system. Please contact your SMSF Administrator or SMSF messaging provider to facilitate your rollover.
	Please contact Investor Services on 13 13 36 or speak with your adviser if you require further information.
Payment details <sup>1</sup>	Indicate your method of payment. If investing by direct debit, please complete your bank details.
Investment allocation	Complete your investment allocation details including:
	the option(s) you wish to invest in
	<ul> <li>the percentage to be attributed to each option for initial investments</li> </ul>
	• the percentage to be attributed to each option for your regular investment plan (if applicable).
	Note: If no investment option is selected, your investment will be delayed.

Step 3 – Parts C and D	Other information and declaration – Complete sections 8–12
Auto-rebalancing facility	This facility allows you to rebalance the percentage amounts across each of your investment options, back in line with your preferred investment strategy. Please refer to the Reference Guide – FirstChoice Wholesale Personal Super and Pension for further details of this facility.
Adviser service fee	You only need to complete this section if you have agreed with your financial adviser to have an ongoing and/or one-off adviser service fee deducted from your investment.
Portfolio rebate	Select the investment option to which any portfolio rebate that may be applicable is to be credited. Refer to the PDS to see if you are eligible and for further details on the portfolio rebate.
Declaration and signature	Sign the declaration. If you are signing under an authority provided under a legally binding authority, such as a Power of Attorney or a Guardianship, please see below.

<sup>1</sup> We require a separate direct debit request to be completed in all cases where the bank account details do not exactly match the investor details on this account. In this case, you will need to obtain a separate direct debit request form, available from cfs.com.au/forms.

You or your adviser may also like to complete the 'Identification and Verification Form' on page B1 so that we can establish your identity (for the purposes of Anti-Money Laundering and Counter-Terrorism Financing laws) and assist us in processing any future withdrawal request efficiently.

**Note:** If you are signing under an authority provided under a legally binding authority, such as a Power of Attorney or a Guardianship, please comply with the following:

- · Attach a certified copy of the document.
- Each page of the document must be certified by a Justice of the Peace, Notary Public or Solicitor.
- Should the document NOT contain a sample of the authority holder's signature, please also supply a certified copy of the identification documents for the authority holder, containing a sample of their signature, e.g. Driver's Licence, Passport, etc.
- The authority holder will also need to complete a 'Power of Attorney (POA) & Guardianship Order' form (to enable us to establish the identity of the authority holder) which can be obtained from our forms library at cfs.com.au or by phoning Investor Services on 13 13 36.

# Default order for deduction of fees and portfolio rebates

**Note:** Where amounts are to be deducted from or credited to your investment; for example, insurance premiums, adviser service fees or portfolio rebates, and no option or an invalid option has been nominated by you, a default order exists. Generally, the default order draws from or credits to your more conservative option, as determined by us. Special rules may apply where you hold FirstRate Term Deposit options. Please call Investor Services on 13 13 36 should you require further information.

## Direct Debit Request Service Agreement

This is your Direct Debit Service Agreement with Colonial First State Investments Limited, User ID 011802 & 619909, ABN 98 002 348 352 (the Debit User). It explains what your obligations are when undertaking a Direct Debit arrangement with us. It also details what our obligations are to you as your Direct Debit provider. Please keep this agreement for future reference. It forms part of the terms and conditions of your Direct Debit Request (DDR) and should be read in conjunction with your DDR authorisation.

#### Our commitment to you

- We will send you regular transaction statements in addition to the initial confirmation of your drawings.
- Where the due date for a drawing falls on a non-business day, we will draw the amount on the next business day. If you are unsure about which day your account has or will be debited you should ask your financial institution.
- We may vary any details of this agreement or a Direct Debit Request at any time by giving you at least fourteen (14) days written notice sent to the preferred email or address you have given us. If you are unhappy with any changes we make, you may cancel your direct debit arrangement without fee or charge by providing us with written notice as outlined under the heading 'Your rights'.
- We may terminate your direct debit arrangement if drawings are returned unpaid, or if debit is unsuccessful three times in any 12-month period.
- We may disclose your direct debit and related account details at the request of your financial institution in connection with a claim made for an alleged incorrect or wrongful debit, or to the extent specifically required by law. Otherwise, we will keep all information provided by you, and details of your nominated account at the financial institution, private and confidential.
- We will investigate and deal promptly with any queries, claims or complaints regarding debits, providing a response within 21 business days.

#### Your commitment to us

- It is your responsibility to check with your financial institution
  whether direct debiting is available from your account as direct
  debiting is not available through BECS on all accounts offered
  by financial institutions.
- It is your responsibility to ensure that the authorisation on the direct debit request is identical to the account signing instruction held by the financial institution of the nominated account.

- It is your responsibility to ensure at all times that sufficient funds are available in the nominated account to meet a drawing on the due date for payment.
- It is your responsibility to advise us if the account nominated by you to receive the drawings is altered, transferred or closed.
- It is your responsibility to arrange with us a suitable alternative payment method if the drawing arrangements are stopped either by you or by the nominated financial institution.
- It is your responsibility to meet any charges resulting from the use of the direct debit system. This may include fees charged by us as a result of drawings returned unpaid, such fees being equal to actual costs we incur.

#### Your rights

- You may request to defer or alter the agreed drawing schedule by giving written notice to us or by calling Investor Services on 13 13 36. Such notice should be received by us at least five business days prior to the due date for the next drawing.
- You may cancel the direct debit arrangement at any time by giving written notice to us or by calling Investor Services on 13 13 36. Such notice should be received by us at least five business days prior to the due date for the next drawing. Your nominated financial institution may also accept a request to cancel your direct debit arrangement with us.
- All transaction disputes, queries and claims should be raised directly with us. We will provide a verbal or written response within 21 business days from the date of the notice. If the claim/dispute is successful, we will reimburse you by way of cheque or electronic credit to your nominated account. Alternatively you can contact your financial institution for assistance.

Please phone Investor Services on 13 13 36 with any enquiries or send an email to contactus@cfs.com.au.

## FirstChoice Wholesale Personal Super Application Form



**SAVE FORM** 

PRINT FORM

15 June 2024

Units in FirstChoice Wholesale Personal Super will only be issued on receipt of the completed application form and any documents required to be attached, issued together with the PDS dated 18 November 2023 and the Supplementary PDSs dated 16 March 2024 and 15 June 2024. You should read all parts of the current PDS before applying. Refer to the Application form checklist for instructions on how to complete this form. Please phone Investor Services on 13 13 36 with any enquiries.

Complete this form using BLACK INK and print well within the boxes in CAPITAL LETTERS. Mark appropriate answer boxes with a cross |X|. Start at the left of each answer space and leave a gap between words.

Fields marked with an asterisk (\*) must be completed for the purposes of anti-money laundering laws.

The Target Market Determinations (TMD) for our financial products can be found at cfs.com.au/tmd and include a description of who the financial product is appropriate for.

PART A – YOUR DETAILS
1 ACCOUNT DETAILS
This is a new account  This is a new account to be linked to my account number  This is an additional investment into my account number
2 INVESTOR DETAILS  Title Gender  Mr Mrs Miss Ms Other Male Female  Full given name(s)*
Surname*
You are not obliged to disclose your Tax File Number (TFN), but there may be tax consequences. Refer to the PDS for information on the implications of not providing your TFN.  TFN  If you have (an) existing FirstChoice superannuation and/or pension account(s) with Avanteos Investments Limited (AIL), it is possible that you may have already provided us with your TFN. We are authorised under the Superannuation Industry (Supervision) Act (Cth) to collect your TFN for this application. We may also use your TFN to administer other superannuation and/or pension accounts you hold with us in the future. Where we use your TFN in this way, we will only use it for legal purposes, such as to calculate tax on your benefits, provide information to the Commissioner of Taxation or search for your other super accounts.  Yes, use my existing TFN information for this application  No, do not use my existing TFN information for this application
Date of birth*  (dd/mm/yyyy)
Are you a permanent resident of Australia?*  Yes No Cocupation* (If retired, state RETIRED)  Your main country of residence, if not Australia*
Occupation (in retired, State NETINED)

Go to cfs.com.au/occupationandindustry for a list of occupations

	NTACT DETAIL												
Austral Unit	ian residentia	I address (I <sub>Street</sub>	PO Box is N	NOT acce	ptable) <sup>&gt;</sup>	K							
number		number		name		7							
Suburb						State		Postco	de		Country	AUSTF	RALIA
Postal	address (if diff	erent to ab	ove)										
Unit number		Street number		PO Box			Street name						
						]							
Suburb		*	Morle	nhana n	unah a r	State		Postco		hor	Country		
Mobile	phone number	7	VVOIK	phone n	umber			nome p	none num	iber			
	. l. l												
Email a	address*												
Note: V	Ve require you	mobile nu	mber and e	email add	ress to	help a	dministe	er your acco	ount as ou	utlined k	oelow.		
We wi	ill use your co	ntact detai	ls in the fo	llowing v	vay:								
	viding your em				-	e conse	enting to	o receive in	nportant i	informat	tion abo	out your a	ccount
1	ing statements				_								
1	, SMS, mobile oducts and se		or other el	ectronic	means.	You are	e aiso c	onsenting	to receive	market	ing cor	nmunicatio	ons about
Please	e note, you are	able to cha	ange your c	communic	cations	prefere	nces at	any time v	ia your se	ecure or	nline log	gin or by ca	alling us
	13 36. Howev			•		_							
1	ontact details to the CFS Priva			-						your ac	count.	For more i	nformation
10101		40, 10, 1	VIII 017 10 GVC			00.00 0	0.0.00	maa, piira	٠,٠				
<b>4</b> ON	LINE SERVICE	S											
	e note that you												
provid	ed under the to	erms and c	onditions p	rovided i	n the Re	eferenc	e Guide	e – FirstCho	oice Whole	esale Pe	ersonal	Super an	d Pension.
Cross (	X) this box if y	ou <b>do not</b> w	vish to have	e online a	access t	o your	investm	nent.					

### 5 CONTRIBUTION/ROLLOVER DETAILS

Please indicate below the amount of your contribution and/or rollover. If you have multiple contributions and/or rollovers and wish to invest in a FirstRate Term Deposit and only open one term deposit, cross (X) the box on page A15. We will then hold funds in FirstRate Saver until all application monies are received.

	Investment or contribution amount	Regular investment plan (Minimum \$100 per month)		
(a) Personal contribution	\$	\$		
If you intend to claim a tax deduction for your p intent to claim or vary a deduction for personal aged 67 to 74 at the time of the contribution, y claim a tax deduction for a personal contribution	super contributions' form, available on cf ou must also meet the ATO's work test or	s.com.au or from the ATO. If you are		
(b) Employer contribution	\$	\$		
(c) Salary sacrifice	\$	\$		
(d) Spouse contribution	\$	\$		
(e) Rollover	\$			
If (e) is selected, provide the following informatio your funds. If you would like us to initiate this rol				
Name of previous institution		Approximate amount		
		\$		
		\$		
		\$		
		\$		
		\$		
		\$		
		\$		
		\$		
		\$		
		\$		
		\$		
(0.007 1.11 - 11		\$		
<ul><li>(f) CGT contribution</li><li>Please provide a 'Capital gains tax cap election' f</li></ul>	orm at the time you make the contribution			
	•	\$		
(g) Personal injury payment  Please provide a 'Contribution for personal injury	election' form at the time you make the c	•		
(h) Downsizer contribution		\$		
You must have reached age 55 to make a downs form at the time you make the contribution (available)		izer contribution into superannuation'		
(i) Re-contribution of COVID-19 early release supe	erannuation amounts	\$		
Please provide a 'Notice of re-contribution of COV (available from the ATO).		time you make the contribution		
TOTAL INVESTMENT	\$	\$		

<b>6</b> PAYMENT DETAILS	
How will this investment	be made? NOTE: Cash is not accepted. We can only accept funds in Australian dollars.
WOULD YOU LIKE US T	O DIRECT DEBIT THE FUNDS FROM YOUR BANK ACCOUNT?
Direct debit (One-off	Complete your bank account details below so we can deduct the funds from your nominated account. Please ensure cleared funds are available.
investment)	Earliest date funds are to be direct debited (dd/mm/yyyy) (leave blank if we can direct debit when your application is processed)
Direct debit (Regular investment plan)	Complete your bank account details below so we can deduct the funds from your nominated account. Also complete <b>section 7</b> .
held in a different name( your bank account detail 232468 (CFSIL) to use	bank account that is held in the name on this application. If you wish to nominate a bank account that is s), please complete a separate 'Direct Debit Request' form, available from our forms library. By providing is in this section, you authorise Colonial First State Investments Limited ABN 98 002 348 352 AFSL these details for all future transaction requests that you nominate. Refer to the 'Direct Debit Request e Application form checklist.
Provide your account deta Name of Australian finance	ails below if you have requested us to debit or credit your bank account.
Branch name	
Branch number (BSB)	Account number
Name of account holder	
OR WOULD YOU LIKE T	O TRANSFER THE FUNDS TO YOUR FIRSTCHOICE ACCOUNT?
Electronic funds transfer (EFT)	Go to cfs.com.au/paymentoptions for details on how to make an EFT payment to your account
Врау	Go to cfs.com.au/paymentoptions or www.bpay.com.au for details on how to make a BPAY payment to your account
ARE THERE FUNDS CO	MING FROM ANOTHER SUPER ACCOUNT?
External rollover	Complete the 'Consolidate my super' form and section 5 of this form
Internal rollover¹	If you are rolling funds from another AIL superannuation account, you do not need to complete the 'Consolidate my super' form. Please provide details on page A5.

<sup>1</sup> If you are transferring from FirstChoice Employer Super and your new employer will be contributing to this account, please ensure that you have supplied your new employer with a choice of fund nomination form. This will ensure they can continue to contribute to FirstChoice Wholesale Personal Super.

6 PAYMENT DETAILS (CONTINUED)
INTERNAL FIRSTCHOICE ROLLOVER – 1
I would like to transfer funds from my existing FirstChoice superannuation or pension account number
Cross (X) one box only
I would like to transfer the entire balance. I understand that doing this will close my existing account.
Transfer exactly \$ to open this new account.
Transfer the balance leaving exactly \$ in my above mentioned existing account.  Leave the remaining funds invested in the following investment allocation:
Leave the remaining funds invested in the following investment anocation.
If no investment allocation is indicated, we will leave the balance in your current weightings.
Transfer of insurance within FirstChoice superannuation accounts
Would you like to transfer your existing insurance cover (if applicable)? Yes No
Note: If a selection is not made, insurance cover cannot be transferred at a later date. A new insurance application form will be
required. If you are requesting an increase to your cover, you will need to complete the insurance application form in our FirstChoice
Wholesale Personal Super Insurance booklet. If you wish to transfer cover from an external superannuation fund (including Commonwealth Essential Super), you will need to complete the 'Transfer of insurance cover' form, available from our forms
library at cfs.com.au/forms
INTERNAL FIRSTCHOICE ROLLOVER – 2
I would like to transfer funds from my existing FirstChoice superannuation or pension account number
Cross (X) one box only
I would like to transfer the entire balance. I understand that doing this will close my existing account.
Transfer exactly \$ to open this new account.
Transfer the balance leaving exactly \$ in my above mentioned existing account.
Leave the remaining funds invested in the following investment allocation:
If no investment allocation is indicated, we will leave the balance in your current weightings.
Transfer of insurance within FirstChoice superannuation accounts
Would you like to transfer your existing insurance cover (if applicable)? Yes No
<b>Note:</b> If a selection is not made, insurance cover cannot be transferred at a later date. A new insurance application form will be
required. If you are requesting an increase to your cover, you will need to complete the insurance application form in our FirstChoice
Wholesale Personal Super Insurance booklet. If you wish to transfer cover from an external superannuation fund (including
Commonwealth Essential Super), you will need to complete the 'Transfer of insurance cover' form, available from our forms library at cfs.com.au/forms

### **7** INVESTMENT ALLOCATION

Please specify the percentage you wish to invest in each option. Total must equal 100%.

The minimum regular investment plan amount is \$100 per month. If no investment option, or an invalid option is selected, your investment will be delayed. Regular investment plans cannot be commenced until initial funds are received.

Cross (X) this box if you would like to increase your regular investment plan amount in line with inflation (CPI) each year (or 3%, whichever is the greater). **Note:** This is not available for employer or salary sacrifice contributions.

#### Risk measure categories

The table below outlines the different risk measure categories of the investment options. Please refer to the Investment Options Menu for more information on risk measure categories.

Risk band	Risk label	Estimated number of negative annual returns over any 20-year period
1	Very low	Less than 0.5
2	Low	0.5 to less than 1
3	Low to medium	1 to less than 2
4	Medium	2 to less than 3
5	Medium to high	3 to less than 4
6	High	4 to less than 6
7	Very high	6 or greater

Option name	Option code	Minimum suggested timeframe	Risk band	Initial or additional investments	Regular investment plan (per month)
CFS MULTI-MANAGER OPTIONS					
CFS Defensive	001	At least 3 years	3	%	%
CFS Conservative	013	At least 3 years	4	%	%
CFS Diversified	311	At least 5 years	5	%	%
CFS Moderate	014	At least 5 years	5	%	%
CFS Balanced	251	At least 5 years	6	%	%
CFS Growth	015	At least 5 years	6	<u></u> %	<u></u> %
CFS High Growth	032	At least 7 years	6	<u></u> %	<u></u> %
CFS Geared Growth Plus <sup>3</sup>	240	At least 7 years	7	%	%
CFS Fixed Interest	012	At least 3 years	5	%	%
CFS Alternatives <sup>1, 2</sup>	304	At least 5 years	5	%	<b>%</b>
CFS Australian Share	016	At least 7 years	7	<u></u> %	<u></u> %
CFS Australian Small Companies <sup>3</sup>	071	At least 7 years	7	%	%
CFS Global Share	017	At least 7 years	7	%	%
CFS Global Share – Hedged	101	At least 7 years	7	<u></u> %	%
CFS Asian Share <sup>3</sup>	202	At least 7 years	7	<u></u> %	<u></u> %
CFS Emerging Markets <sup>3</sup>	233	At least 7 years	7	<u></u> %	<b>%</b>
CFS Property Securities <sup>4</sup>	018	At least 7 years	7	%	%
CFS Global Property Securities <sup>4</sup>	204	At least 7 years	7	<u></u> %	%
CFS Global Infrastructure Securities <sup>3</sup>	205	At least 7 years	7	<u></u> %	<u></u> %
CFS Geared Australian Share <sup>3</sup>	206	At least 7 years	7	<u></u> %	%
CFS Geared Global Share <sup>3</sup>	046	At least 7 years	7	%	%

Refer to page A15 for footnotes 1-7.

Option name	Option code	Minimum suggested timeframe	Risk band	Initial or additional investments	Regular investment plan (per month)
CFS ETF Exposure Series					
CFS ETF Exposure Series: US Treasury Bills	623	No minimum	1	%	<u></u> %
CFS ETF Exposure Series: Physical Gold	397	At least 7 years	7	%	<b>%</b>
CFS ETF Exposure Series: All-World ex-US Shares	398	At least 7 years	7	%	%
CFS ETF Exposure Series: US Shares	396	At least 7 years	7	<u>%</u>	%
CFS Lifestage					
CFS Lifestage 1945–49	605	At least 5 years	5	<u></u> %	<u></u> %
CFS Lifestage 1950–54	604	At least 5 years	5	%	%
CFS Lifestage 1955–59	603	At least 5 years	5	%	%
CFS Lifestage 1960–64	602	At least 7 years	6	%	%
CFS Lifestage 1965–69	601	At least 10 years	6	%	%
CFS Lifestage 1970–74	600	At least 10 years	6	%	%
CFS Lifestage 1975–79	599	At least 10 years	6	%	%
CFS Lifestage 1980–84	598	At least 10 years	6	%	%
CFS Lifestage 1985–89	597	At least 10 years	6	%	%
CFS Lifestage 1990–94	596	At least 10 years	6	%	%
CFS Lifestage 1995–99	595	At least 10 years	6	<u> </u>	%
CFS Lifestage 2000–04	594	At least 10 years	6	<u> </u>	%
CFS Lifestage 2005–09	593	At least 10 years	6	<u> </u>	%
CFS Sustainability					
CFS Thrive+ Sustainable Growth	381	At least 5 years	6	<u></u> %	<u></u> %
CFS Enhanced Index Series					
CFS Enhanced Index Conservative	005	At least 3 years	4	%	%
CFS Enhanced Index Diversified	008	At least 5 years	5	%	<u></u> %
CFS Enhanced Index Moderate	312	At least 5 years	5	<u></u> %	%
CFS Enhanced Index Balanced	022	At least 5 years	6	%	%
CFS Enhanced Index Growth	099	At least 5 years	6	%	%
CFS Enhanced Index High Growth	034	At least 7 years	6	%	%
CFS Index Series					
CFS Index Conservative	353	At least 3 years	4	<u></u> %	%
CFS Index Diversified	354	At least 5 years	5	%	%
CFS Index Moderate	356	At least 5 years	5	%	%
CFS Index Balanced	357	At least 5 years	6	%	%
CFS Index Growth	355	At least 5 years	6	%	%

Option Amma         Option Amma         Vision Institution         Institution         Regular Investments plant (set metally)           CFS Index High Growth         358         At least 7 years         6         3,6         8           CFS Index Australian Bond         344         At least 7 years         5         3,6         8           CFS Index Global Bond         344         At least 7 years         7         3,6         9,6           CFS Index Global Share         041         At least 7 years         7         3,6         9,6           CFS Index Global Share – Hedged         095         At least 7 years         7         3,6         9,8           CFS Index Global Share – Hedged         095         At least 7 years         7         3,6         9,8           CFS Index Global Share – Hedged         095         At least 7 years         7         3,6         9,8           CFS Index Global Share – Hedged         095         At least 7 years         7         3,6         9,8           CFS Index Global Share – Hedged         360         At least 7 years         7         3,6         9,8           CFS Geared Index Australian Share – Hedged         360         At least 7 years         7         3,6         3,6           CFS Geared I	7 INVESTMENT ALLOCATION (CONTINUED)					
CFS Index Australian Bond	Option name		suggested		additional	
CFS Index Global Bond	CFS Index High Growth	358	At least 7 years	6	%	%
CFS Index Australian Share	CFS Index Australian Bond	086	At least 3 years	4	%	%
CFS Index Australian Share         O28         At least 7 years         7         %         %           CFS Index Global Share         044         At least 7 years         7         %         %           CFS Index Global Share – Hedged         095         At least 7 years         7         %         %           CFS Index Global Share – Hedged         096         At least 7 years         7         %         %           CFS Index Global Froperty Securities¹         250         At least 7 years         7         %         %           CFS Index Global Exted Infrastructure Securities¹         359         At least 7 years         7         %         %           CFS Geared Index Australian Share¹         366         At least 7 years         7         %         %           CFS Geared Index Global Share¹         367         At least 7 years         7         %         %           CFS Geared Index Global Share¹         367         At least 7 years         7         %         %           CFS Geared Index Global Share¹         367         At least 7 years         7         %         %           CFS Geared Index Global Share¹         368         At least 7 years         7         %         %           CFS Geared Index Global Share¹ <td>CFS Index Global Bond</td> <td>344</td> <td>At least 3 years</td> <td>5</td> <td>%</td> <td>%</td>	CFS Index Global Bond	344	At least 3 years	5	%	%
CFS Index Global Share         041         At least 7 years         7         %         %           CFS Index Global Share – Hedged         095         At least 7 years         7         %         %           CFS Index Global Share – Hedged         096         At least 7 years         7         %         %           CFS Index Global Property Securities*         250         At least 7 years         7         %         %           CFS Index Global Listed Infrastructure Securities*         359         At least 7 years         7         %         %           CFS Geared Index Australian Share*         366         At least 7 years         7         %         %           CFS Geared Index Global Share*         367         At least 7 years         7         %         %           CFS Geared Index Global Share*         367         At least 7 years         7         %         %           CFS Geared Index Australian Share*         368         At least 7 years         7         %         %           CFS Geared Index Australian Share*         368         At least 7 years         4         %         %           CFS Geared Index Australian Share*         368         At least 3 years         4         %         %         % <t< td=""><td>CFS Index Australian Share</td><td>028</td><td>At least 7 years</td><td>7</td><td></td><td></td></t<>	CFS Index Australian Share	028	At least 7 years	7		
CFS Index Global Share – Hedged         095         At least 7 years         7         %         %           CFS Index Property Securities*         087         At least 7 years         7         %         %           CFS Index Global Property Securities*         250         At least 7 years         7         %         %           CFS Index Global Listed Infrastructure Securities*         359         At least 7 years         7         %         %           CFS Geared Index Global Share³         366         At least 7 years         7         %         %           CFS Geared Index Global Share³         366         At least 7 years         7         %         %           CFS Geared Index Global Share³         366         At least 7 years         7         %         %           CFS Geared Index Global Share³         366         At least 7 years         7         %         %           CFS Geared Index Global Share³         366         At least 7 years         7         %         %           CFS Geared Index Global Share³         366         At least 3 years         4         %         %           CFS Geared Index Global Share³         330         At least 3 years         4         %         % <td>CFS Index Global Share</td> <td>041</td> <td>At least 7 years</td> <td>7</td> <td></td> <td></td>	CFS Index Global Share	041	At least 7 years	7		
CFS Index Property Securities*         087         At least 7 years         7         %         %           CFS Index Global Property Securities*         250         At least 7 years         7         %         %           CFS Index Global Listed Infrastructure Securities*         359         At least 7 years         7         %         %           CFS Geared Index Global Share³         366         At least 7 years         7         %         %           CFS Geared Index Global Share³         366         At least 7 years         7         %         %           CFS Geared Index Global Share³         367         At least 7 years         7         %         %           CFS Geared Index Global Share³         367         At least 7 years         7         %         %           CFS Geared Index Global Share³         367         At least 7 years         7         %         %           CFS Geared Index Global Share³         367         At least 3 years         4         %         %           Method         Monthly Income Plus         330         At least 3 years         4         %         %           Context Capital Monthly Income Plus         330         At least 3 years         4         %         %           First Sen	CFS Index Global Share – Hedged	095	At least 7 years	7		
CFS Index Global Property Securities	CFS Index Property Securities <sup>4</sup>	087	At least 7 years	7		
CFS Index Global Listed Infrastructure Securities		250		7		
CFS Geared Index Australian Share³ 366 At least 7 years 7 % %  CFS Geared Index Global Share³ 367 At least 7 years 7 % %  CFS Geared Index Global Share³ 367 At least 7 years 7 % %  CFS Geared Index Global Share³ 367 At least 7 years 7 % %  Acadian Defensive Income  Acadian Defensive Income 236 At least 3 years 4 % %  Pendal Monthly Income Plus 094 At least 5 years 5 % %  Conservative  AZ Sestante Conservative 330 At least 3 years 4 % %  First Sentier Conservative 004 At least 3 years 4 % %  Perpetual Conservative 004 At least 3 years 4 % %  Moderate  AZ Sestante Diversified 331 At least 5 years 5 % %  Moderate  AZ Sestante Diversified 331 At least 5 years 5 % %  First Sentier Balanced 007 At least 5 years 5 % %  Context Capital Medium Term 610 At least 5 years 5 % %  First Sentier Balanced 007 At least 5 years 5 % %  Perpetual Diversified Growth 009 At least 5 years 5 % %  First Sentier Balanced 007 At least 5 years 5 % %  Perpetual Diversified 021 At least 5 years 5 % %  Perpetual Diversified Growth 030 At least 5 years 6 % %  First Sentier Diversified 021 At least 5 years 6 % %  Perpetual Balanced Growth 031 At least 5 years 6 %  Perpetual Balanced Growth 031 At least 5 years 6 %  Perpetual Balanced Growth 031 At least 5 years 6 %  Perpetual Diversified teature 5 Suggested to be no more than 70% of your portfolio to rummond Dynamic Plus¹ 625 At least 5 years 6 %  Perpetual Diversified Real Return 147 At least 5 years 6 %  Perpetual Diversified Real Return 147 At least 5 years 6 %  Perpetual Diversified Real Return 147 At least 5 years 6 %  Perpetual Diversified Real Return 147 At least 5 years 6 %  Perpetual Diversified Real Return 147 At least 5 years 6 %  Perpetual Diversified Real Return 147 At least 5 years 6 %  Perpetual Diversified Real Return 147 At least 5 years 6 %  Perpetual Diversified Real Return 147 At least 5 years 6 %  Perpetual Diversified Real Return 147 At least 5 years 6 %  Perpetual Diversified Real Return 147 At least 5 years 6 %  Perpetual Diversified Real Return 147 At least 5 years 6 %	·					
The Comment of Section 1   Section 1   Section 1   Section 2   Section 2   Section 3   S						
OTHER MULTI-SECTOR OPTIONS           Alternative income         236         At least 3 years         4         %         %           Acadian Defensive Income         236         At least 5 years         5         %         %           Pendal Monthly Income Plus         094         At least 5 years         5         %         %           Conservative         330         At least 3 years         4         %         %           Context Capital Short Term         607         At least 3 years         4         %         %           First Sentier Conservative         004         At least 3 years         4         %         %           Perpetual Conservative Growth         006         At least 3 years         4         %         %           Moderate         8         At least 3 years         4         %         %           Moderate         8         At least 5 years         5         %         %           AZ Sestante Diversified         331         At least 5 years         5         %         %           Context Capital Medium Term         608         At least 5 years         5         %         %           Evidentia Medium Term         610         At least 5 years						
Alternative income         236         At least 3 years         4         %		367	At least 7 years	/	<u></u> %	<u> </u>
Pendal Monthly Income Plus		_			_	
Pendal Monthly Income Plus         094         At least 5 years         5         %         %           Conservative         AZ Sestante Conservative         330         At least 3 years         4         %         %           Context Capital Short Term         607         At least 3 years         4         %         %           First Sentler Conservative         004         At least 3 years         4         %         %           Perpetual Conservative Growth         006         At least 3 years         4         %         %           Moderate         AZ Sestante Diversified         331         At least 5 years         5         %         %           Context Capital Medium Term         608         At least 5 years         5         %         %           Evidentia Medium Term         610         At least 5 years         5         %         %           First Sentier Balanced         007         At least 5 years         5         %         %           Perpetual Diversified Growth         009         At least 5 years         5         %         %           Pendal Sustainable Balanced         030         At least 5 years         6         %         %           Diversified real returne<	Acadian Defensive Income	236	At least 3 years	4	%	%
Conservative       AZ Sestante Conservative     330     At least 3 years     4     %     %       Context Capital Short Term     607     At least 3 years     4     %     %       First Sentier Conservative     004     At least 3 years     4     %     %       Perpetual Conservative Growth     006     At least 3 years     4     %     %       Moderate       AZ Sestante Diversified     331     At least 5 years     5     %     %       Context Capital Medium Term     608     At least 5 years     5     %     %       Evidentia Medium Term     610     At least 5 years     5     %     %       First Sentier Balanced     007     At least 5 years     5     %     %       Perpetual Diversified Growth     009     At least 5 years     5     %     %       Growth     021     At least 5 years     6     %     %       Pendal Sustainable Balanced     030     At least 5 years     6     %     %       Perpetual Balanced Growth     031     At least 5 years     6     %     %       Diversified real return <sup>6</sup> Suggested to be no more than 70% of your portfolio       Perpetual Diversified Real Return     147     At least 5 years     6<	Pendal Monthly Income Plus	094	At least 5 years	5		
Context Capital Short Term 607 At least 3 years 4 % % %  First Sentier Conservative 004 At least 3 years 4 % % %  Perpetual Conservative Growth 006 At least 3 years 4 % % %  Moderate  AZ Sestante Diversified 331 At least 5 years 5 % % %  Evidentia Medium Term 608 At least 5 years 5 % % %  Evidentia Medium Term 610 At least 5 years 5 % % %  First Sentier Balanced 007 At least 5 years 5 % % %  Growth  First Sentier Diversified Growth 009 At least 5 years 5 % % %  Growth  First Sentier Diversified 021 At least 5 years 6 % %  Pendal Sustainable Balanced 030 At least 5 years 6 % %  Perpetual Diversified Growth 031 At least 5 years 6 % %  Perpetual Balanced Growth 031 At least 5 years 6 % %  Perpetual Balanced Growth 031 At least 5 years 6 % %  Perpetual Balanced Growth 031 At least 5 years 6 % %  Perpetual Balanced Growth 031 At least 5 years 6 % %  Perpetual Balanced Growth 031 At least 5 years 6 % %  Perpetual Diversified Real Return 047 At least 5 years 6 % %  Perpetual Diversified Real Return 047 At least 5 years 6 %  Perpetual Diversified Real Return 047 At least 5 years 6 %  Perpetual Diversified Real Return 047 At least 5 years 6 %  Perpetual Diversified Real Return 047 At least 5 years 6 %  Perpetual Diversified Real Return 047 At least 5 years 6 %  Perpetual Diversified Real Return 047 At least 5 years 6 %  Perpetual Diversified Real Return 047 At least 5 years 6 %  Perpetual Diversified Real Return 047 At least 5 years 6 %  Perpetual Diversified Real Return 047 At least 5 years 6 %  Perpetual Diversified Real Return 047 At least 5 years 6 %  Perpetual Diversified Real Return 047 At least 5 years 6 %  Perpetual Diversified Real Return 047 At least 5 years 6 %  Perpetual Diversified Real Return 047 At least 5 years 6 %  Perpetual Diversified Real Return 047 At least 5 years 6 %  Perpetual Diversified Real Return 048 At least 5 years 6 %  Perpetual Diversified Real Return 048 At least 5 years 6 %  Perpetual Diversified Real Return 048 At least 5 years 6 %  Perpetual Diversified Real Return 048 At least 5 year	Conservative					
First Sentier Conservative    O04 At least 3 years  4	AZ Sestante Conservative	330	At least 3 years	4	<u></u> %	%
Perpetual Conservative Growth  Moderate  AZ Sestante Diversified  331 At least 5 years 5 % %  Context Capital Medium Term  608 At least 5 years 5 % %  Evidentia Medium Term  610 At least 5 years 5 % %  First Sentier Balanced  007 At least 5 years 5 % %  Perpetual Diversified Growth  009 At least 5 years 5 % %  Growth  First Sentier Diversified  021 At least 5 years 6 % %  Pendal Sustainable Balanced  030 At least 5 years 6 %  Perpetual Balanced Growth  031 At least 5 years 6 %  Perpetual Balanced Growth  032 At least 5 years 6 %  Perpetual Balanced Growth  033 At least 5 years 6 %  Perpetual Balanced Growth  034 At least 5 years 6 %  Perpetual Balanced Growth  035 At least 5 years 6 %  Perpetual Balanced Growth  036 At least 5 years 6 %  Perpetual Balanced Growth  037 At least 5 years 6 %  Perpetual Balanced Growth  038 At least 5 years 6 %  Perpetual Balanced Growth  147 At least 5 years 6 %  Perpetual Diversified Real Return  147 At least 5 years 6 %  Moderate  A	Context Capital Short Term	607	At least 3 years	4	<u></u> %	%
Perpetual Conservative Growth  Moderate  AZ Sestante Diversified  331 At least 5 years 5 % %  Context Capital Medium Term  608 At least 5 years 5 % %  Evidentia Medium Term  610 At least 5 years 5 % %  First Sentier Balanced  007 At least 5 years 5 % %  Perpetual Diversified Growth  009 At least 5 years 5 % %  Growth  First Sentier Diversified  021 At least 5 years 6 % %  Pendal Sustainable Balanced  030 At least 5 years 6 % %  Perpetual Balanced Growth  031 At least 5 years 6 % %  Diversified real return <sup>6</sup> Suggested to be no more than 70% of your portfolio Drummond Dynamic Plus <sup>1</sup> 625 At least 5 years 6 %  Perpetual Diversified Real Return  147 At least 5 years 6 %  %	First Sentier Conservative	004	At least 3 years	4	%	%
Moderate         AZ Sestante Diversified       331       At least 5 years       5       %       %         Context Capital Medium Term       608       At least 5 years       5       %       %         Evidentia Medium Term       610       At least 5 years       5       %       %         First Sentier Balanced       007       At least 5 years       5       %       %         Perpetual Diversified Growth       009       At least 5 years       5       %       %         Growth       021       At least 5 years       6       %       %         Pendal Sustainable Balanced       030       At least 5 years       6       %       %         Perpetual Balanced Growth       031       At least 5 years       6       %       %         Diversified real return <sup>6</sup> Suggested to be no more than 70% of your portfolio         Drummond Dynamic Plus¹       625       At least 5 years       6       %       %         Perpetual Diversified Real Return       147       At least 5 years       6       %       %	Perpetual Conservative Growth	006	At least 3 years	4		
Context Capital Medium Term  608 At least 5 years 5	Moderate					
Evidentia Medium Term  610 At least 5 years 5	AZ Sestante Diversified	331	At least 5 years	5	%	%
First Sentier Balanced  007 At least 5 years 5 % %  Perpetual Diversified Growth  009 At least 5 years 5 % %  Growth  First Sentier Diversified  021 At least 5 years 6 % %  Pendal Sustainable Balanced  030 At least 5 years 6 % %  Perpetual Balanced Growth  031 At least 5 years 6 % %  Diversified real return <sup>6</sup> Suggested to be no more than 70% of your portfolio  Drummond Dynamic Plus <sup>1</sup> 625 At least 5 years 6 %  Perpetual Diversified Real Return  147 At least 5 years 6 %  %  %	Context Capital Medium Term	608	At least 5 years	5	%	%
Perpetual Diversified Growth  Growth  First Sentier Diversified  O21 At least 5 years 6 % %  Pendal Sustainable Balanced  O30 At least 5 years 6 % %  Perpetual Balanced Growth  O31 At least 5 years 6 % %  Diversified real return <sup>6</sup> Suggested to be no more than 70% of your portfolio  Drummond Dynamic Plus <sup>1</sup> 625 At least 5 years 6 %  Perpetual Diversified Real Return  147 At least 5 years 6 %  %  %	Evidentia Medium Term	610	At least 5 years	5	%	%
Perpetual Diversified Growth  Growth  First Sentier Diversified  O21 At least 5 years 6 % %  Pendal Sustainable Balanced  O30 At least 5 years 6 % %  Perpetual Balanced Growth  O31 At least 5 years 6 % %  Diversified real return <sup>6</sup> Suggested to be no more than 70% of your portfolio  Drummond Dynamic Plus <sup>1</sup> 625 At least 5 years 6 %  Perpetual Diversified Real Return  147 At least 5 years 6 %  %	First Sentier Balanced	007	At least 5 years	5	%	%
First Sentier Diversified  O21 At least 5 years 6 % %  Pendal Sustainable Balanced  O30 At least 5 years 6 % %  Perpetual Balanced Growth  O31 At least 5 years 6 % %  Diversified real return <sup>6</sup> Suggested to be no more than 70% of your portfolio  Drummond Dynamic Plus <sup>1</sup> 625 At least 5 years 6 % %  Perpetual Diversified Real Return  147 At least 5 years 6 % %	Perpetual Diversified Growth	009	At least 5 years	5		
Pendal Sustainable Balanced  O30 At least 5 years 6 % %  Perpetual Balanced Growth  O31 At least 5 years 6 % %  Diversified real return <sup>6</sup> Suggested to be no more than 70% of your portfolio  Drummond Dynamic Plus <sup>1</sup> 625 At least 5 years 6 % %  Perpetual Diversified Real Return  147 At least 5 years 6 %	Growth				70	
Perpetual Balanced Growth  O31 At least 5 years 6 % %  Diversified real return <sup>6</sup> Suggested to be no more than 70% of your portfolio  Drummond Dynamic Plus <sup>1</sup> 625 At least 5 years 6 % %  Perpetual Diversified Real Return  147 At least 5 years 6 %	First Sentier Diversified	021	At least 5 years	6	<u></u> %	%
Perpetual Balanced Growth  O31 At least 5 years 6 % %  Diversified real return <sup>6</sup> Suggested to be no more than 70% of your portfolio  Drummond Dynamic Plus <sup>1</sup> 625 At least 5 years 6 % %  Perpetual Diversified Real Return  147 At least 5 years 6 %	Pendal Sustainable Balanced	030	At least 5 years	6	%	%
Diversified real return <sup>6</sup> Suggested to be no more than 70% of your portfolio         Drummond Dynamic Plus <sup>1</sup> 625       At least 5 years       6       %       %         Perpetual Diversified Real Return       147       At least 5 years       6       %       %	Perpetual Balanced Growth	031	At least 5 years	6	%	
Perpetual Diversified Real Return  147 At least 5 years 6 % %	Diversified real return <sup>6</sup>		Suggested to	be no		
Perpetual Diversified Real Return  147 At least 5 years 6 % %	Drummond Dynamic Plus <sup>1</sup>	625	At least 5 years	6	%	%
	Perpetual Diversified Real Return	147	At least 5 years	6		
	Schroder Real Return	303	At least 5 years	6	%	

7 INVESTMENT ALLOCATION (CONTINUED)					
Option name	Option code	Minimum suggested timeframe	Risk band	Initial or additional investments	Regular investment plan (per month)
High growth					
AZ Sestante Growth	332	At least 7 years	6	%	%
Context Capital Long Term	609	At least 7 years	6	%	%
Evidentia Long Term	611	At least 7 years	6	%	%
First Sentier High Growth	033	At least 7 years	6	%	%
SINGLE MANAGER SINGLE-SECTOR					
Cash and deposits					
FirstRate Saver	800	No minimum	1	<u></u> %	<u></u> %
FirstRate Saver Non-Auto-rebalancing	805	No minimum	1	%	<u></u> %
FirstRate Term Deposits <sup>5</sup> – Refer to page A15 for the o	ptions available				
Enhanced cash					
CFS Enhanced Cash	614	No minimum	1	%	%
First Sentier Strategic Cash	011	No minimum	1	<b>%</b>	%
Short duration fixed interest					
Daintree Core Income <sup>7</sup>	047	At least 3 years	4	%	%
Franklin Australian Absolute Return Bond	368	At least 3 years	4	%	<u></u> %
Janus Henderson Diversified Credit <sup>7</sup>	078	At least 3 years	4	%	%
Kapstream Absolute Return Income	302	At least 3 years	4	<b>%</b>	%
Macquarie Income Opportunities	252	At least 3 years	4	<u></u> %	%
Mutual Income	612	At least 3 years	4	<b>%</b>	%
Perpetual Diversified Income	103	At least 3 years	4	%	%
PM Capital Enhanced Yield <sup>1</sup>	091	At least 3 years	4	%	%
Schroder Absolute Return Income	079	At least 3 years	4	%	%
Yarra Enhanced Income	624	At least 3 years	4	%	%
Diversified fixed interest					
Affirmative Global Impact Bond	337	At least 3 years	5	%	%
Bentham Global Income	334	At least 3 years	5	<u></u> %	<u></u> %
Brandywine Global Income Optimiser <sup>1</sup>	313	At least 3 years	5	<b>%</b>	%
Colchester Global Government Bond	362	At least 3 years	5	%	%
Macquarie Dynamic Bond <sup>7</sup>	002	At least 3 years	5	%	%
PIMCO Diversified Fixed Interest	369	At least 3 years	5	%	%
PIMCO Global Bond	276	At least 3 years	5	%	%
T. Rowe Price Dynamic Global Bond	394	At least 3 years	5	%	%
UBS Diversified Fixed Income	254	At least 3 years	5	%	%

7 INVESTMENT ALLOCATION (CONTINUED)					
Option name	Option code	Minimum suggested timeframe	Risk band	Initial or additional investments	Regular investment plan (per month)
Australian fixed interest					
Janus Henderson Tactical Income	606	At least 3 years	4	%	<u></u> %
Macquarie Australian Fixed Interest <sup>7</sup>	084	At least 3 years	4	<b>%</b>	<u></u> %
Pendal Sustainable Australian Fixed Interest	129	At least 3 years	4	%	<u></u> %
PIMCO Australian Bond	003	At least 3 years	4	%	%
Western Asset Australian Bond	385	At least 3 years	4	%	%
Alternatives <sup>6</sup>		Suggested to	be no	more than 20%	of your portfolio
Aspect Absolute Return <sup>1</sup>	333	At least 5 years	5	<u></u> %	<u></u> %
Aspect Diversified Futures <sup>1</sup>	261	At least 5 years	5	%	%
Lower volatility share					
AB Managed Volatility Equities	083	At least 7 years	6	%	%
Acadian Global Managed Volatility Equity	277	At least 7 years	6	<u></u> %	<u></u> %
Merlon Australian Share Income	234	At least 7 years	6	%	%
State Street Australian Equity	027	At least 7 years	6	%	%
Australian share					
Acadian Australian Equity	096	At least 7 years	7	%	%
Airlie Australian Share	037	At least 7 years	7	<u></u> %	<u></u> %
Alphinity Sustainable Share	324	At least 7 years	7	<u></u> %	<u></u> %
Antares Ex-20 Australian Equities	626	At least 7 years	7	<u></u> %	<u></u> %
Ausbil Active Sustainable Equity	025	At least 7 years	7	<u></u> %	<u></u> %
Ausbil Australian Active Equity	036	At least 7 years	7	%	<u></u> %
Bennelong Ex-20 Australian Equities	314	At least 7 years	7	%	%
DNR Capital Australian Equities High Conviction	393	At least 7 years	7	%	%
DNR Capital Australian Equity Income	068	At least 7 years	7	%	%
Fidelity Australian Equities	050	At least 7 years	7	%	<u></u> %
First Sentier Concentrated Australian Share	088	At least 7 years	7	%	%
First Sentier Imputation	024	At least 7 years	7	%	<b>%</b>
Infinity Core Australian Equity	618	At least 7 years	7	%	%
Investors Mutual Australian Share	074	At least 7 years	7	%	%
Lazard Select Australian Equity	069	At least 7 years	7	%	%
Martin Currie Australia Equity Income	232	At least 7 years	7	%	%
Pendal Australian Share	038	At least 7 years	7	%	%
Pendal Sustainable Australian Share	073	At least 7 years	7	%	%
Perennial Value Australian Share	075	At least 7 years	7	%	%
Refer to nage A15 for footnotes 1–7					

7 INVESTMENT ALLOCATION (CONTINUED)					
Option name	Option code	Minimum suggested timeframe	Risk band	Initial or additional I investments	Regular investment plan (per month)
Perpetual Australian Share	111	At least 7 years	7	%	%
Perpetual Industrial Share	026	At least 7 years	7	%	%
Realindex Australian Share Value	241	At least 7 years	7	%	%
Schroder Australian Equity	039	At least 7 years	7	%	%
Solaris Core Australian Equity	072	At least 7 years	7	<u></u> %	%
WaveStone Australian Share	092	At least 7 years	7	<u></u> %	%
Australian share – small companies <sup>6</sup>		Suggested to	be no	more than 30%	of your portfolio
Ausbil Australian Emerging Leaders	211	At least 7 years	7	%	%
Celeste Australian Small Companies	049	At least 7 years	7	%	<u></u> %
Eiger Australian Small Companies	374	At least 7 years	7	%	%
First Sentier Australian Small Companies	089	At least 7 years	7	%	%
Investors Mutual Future Leaders	081	At least 7 years	7	%	%
Infinity SMID Australian Equity	619	At least 7 years	7	%	%
Longwave Australian Small Companies <sup>7</sup>	080	At least 7 years	7	%	%
OC Premium Small Companies	318	At least 7 years	7	%	%
Realindex Australian Small Companies Value	242	At least 7 years	7	%	%
Global share					
Acadian Sustainable Global Equity	048	At least 7 years	7	%	%
Antipodes Global <sup>1</sup>	259	At least 7 years	7	%	%
Baillie Gifford Sustainable Growth	365	At least 7 years	7	%	%
Baillie Gifford Long Term Global Growth	270	At least 7 years	7	%	%
Barrow Hanley Concentrated Global Share	043	At least 7 years	7	%	%
Barrow Hanley Global Share	064	At least 7 years	7	%	%
Epoch Global Equity Shareholder Yield	238	At least 7 years	7	<u>%</u>	%
GQG Partners Global Equity	388	At least 7 years	7	%	%
GQG Partners Global Equity – Hedged	627	At least 7 years	7	%	%
Hyperion Global Growth Companies	378	At least 7 years	7	%	%
Intermede Global Equities	390	At least 7 years	7	%	%
Ironbark Royal London Concentrated Global Share	076	At least 7 years	7	%	%
Ironbark Royal London Core Global Share	628	At least 7 years	7	%	%
Magellan Global Share	267	At least 7 years	7	<u></u> %	%
Magellan Global Share – Hedged	326	At least 7 years	7	%	%
MFS Global Equity	063	At least 7 years	7	%	%
				<del>_</del>	

7 INVESTMENT ALLOCATION (CONTINUED)					
Option name	Option code	Minimum suggested timeframe	Risk band	Initial or additional investments	Regular investment plan (per month)
Nanuk New World	384	At least 7 years	7	%	%
Pendal Global Select	257	At least 7 years	7	%	%
Realindex Global Share Value	243	At least 7 years	7	%	%
Realindex Global Share Value – Hedged	244	At least 7 years	7	%	%
Stewart Investors Worldwide Leaders Sustainability	029	At least 7 years	7	%	%
Stewart Investors Worldwide Sustainability	197	At least 7 years	7	%	%
Talaria Global Equity	376	At least 7 years	7	<u> </u>	%
T. Rowe Price Global Equity	042	At least 7 years	7	%	%
T. Rowe Price Global Equity – Hedged	377	At least 7 years	7		
Global share – emerging markets <sup>6</sup>		Suggested to	be no i		of your portfolio
Fidelity Asia	379	At least 7 years	7	%	%
Pendal Global Emerging Market Opportunities	336	At least 7 years	7	%	%
Platinum Asia <sup>1</sup>	258	At least 7 years	7	%	%
Realindex Emerging Markets Value	263	At least 7 years	7	%	%
Stewart Investors Global Emerging Markets Leaders Sustainability	260	At least 7 years	7	%	%
Specialist share <sup>6</sup>		Suggested to	be no r	more than 30%	of your portfolio
Acadian Australian Equity Long Short	097	At least 7 years	7	%	%
Acadian Global Equity Long Short	203	At least 7 years	7	%	%
Bell Global Emerging Companies	375	At least 7 years	7	<u></u> %	%
CFS Global Health & Biotechnology	060	At least 7 years	7	%	%
CFS Global Small Companies	077	At least 7 years	7	%	%
CFS Global Technology & Communications	058	At least 7 years	7	%	%
Janus Henderson Global Natural Resources	040	At least 7 years	7	%	%
L1 Capital Catalyst	630	At least 7 years	7	%	%
Perpetual Share-Plus Long-Short <sup>1</sup>	613	At least 7 years	7	%	%
Platinum International <sup>1</sup>	070	At least 7 years	7	%	%
PM Capital Global Companies <sup>1</sup>	100	At least 7 years	7	%	%
Sage Capital Equity Plus <sup>1</sup>	387	At least 7 years	7	%	%
Australian property and infrastructure securities <sup>6</sup>		Suggested to	be no i	more than 50%	of your portfolio
First Sentier Property Securities	065	At least 7 years	7	%	%
Ironbark Property Securities	044	At least 7 years	7	%	%
Martin Currie Real Income	235	At least 7 years	7	<u></u> %	%
Pendal Property Investment	066	At least 7 years	7	%	%
				<del></del>	<u> </u>

7 INVESTMENT ALLOCATION (CONTINUED)					
Option name	Option code	Minimum suggested timeframe	Risk band	Initial or additional investments	Regular investment plan (per month)
Global property and infrastructure securities <sup>6</sup>		Suggested to	be no	more than 50%	of your portfolio
First Sentier Global Listed Infrastructure	226	At least 7 years	7	%	%
First Sentier Global Property Securities	093	At least 7 years	7	%	%
Macquarie Global Listed Real Estate	271	At least 7 years	7	%	%
Magellan Infrastructure	325	At least 7 years	7	%	%
Quay Global Real Estate – Unhedged	386	At least 7 years	7	%	%
Resolution Capital Global Property Securities	372	At least 7 years	7	%	%
Geared <sup>6</sup>		Suggested to	be no	more than 30%	of your portfolio
Acadian Geared Australian Equity	082	At least 7 years	7	%	%
Acadian Geared Sustainable Global Equity	207	At least 7 years	7	<b>%</b>	%
CFS Geared Share	045	At least 7 years	7	%	%
Term deposits <sup>5</sup>					
If you are rolling multiple funds into this account, cross (commencing your term deposit. Funds will be held in First					
FirstRate Term Deposit – 3 month	810	No minimum	1	%	
FirstRate Term Deposit – 6 month	811	No minimum	1	%	
FirstRate Term Deposit – 9 month	812	No minimum	1	%	
FirstRate Term Deposit – 12 month	813	No minimum	1	%	
FirstRate Term Deposit – 2 Year Monthly	400	No minimum	1	%	
FirstRate Term Deposit – 2 Year Annual	403	No minimum	1	%	
FirstRate Term Deposit – 3 Year Monthly	406	No minimum	1	%	
FirstRate Term Deposit – 3 Year Annual	409	No minimum	1	%	
FirstRate Term Deposit – 5 Year Monthly	418	No minimum	1	%	
FirstRate Term Deposit – 5 Year Annual	421	No minimum	1	%	
TOTAL				100%	100%

<sup>1</sup> This option has been identified as a 'complex' option. Accordingly, for this option, we have provided further disclosure and reporting prescribed by ASIC, as outlined in the PDS for the product you wish to invest in or are otherwise considering. This information is provided in the Reference Guide - Complex Funds, available at cfs.com.au/complex or by calling 13 13 36.

<sup>2</sup> The trustee suggests that no more than 20% of your portfolio is invested in these investment options. See the Investment Options Menu for more information on diversifying your portfolio.

<sup>3</sup> The trustee suggests that no more than 30% of your portfolio is invested in these investment options. See the Investment Options Menu for more information on diversifying your portfolio.

The trustee suggests that no more than 50% of your portfolio is invested in these investment options. See the Investment Options Menu for more information on diversifying your portfolio.

 $<sup>\,\,</sup>$  Term Deposits cannot be used for ongoing transactions.

<sup>6</sup> The trustee suggests that your portfolio holds no more of its value in these investment categories than the maximum limit shown. See the Investment Options Menu for more information on diversifying your portfolio.

<sup>7</sup> This option is undergoing a change in investment manager, please refer to the Supplementary PDS dated 15 June 2024 for further detail.

# **PART C – OTHER INFORMATION** 8 AUTO-REBALANCING FACILITY Cross (X) the boxes below to indicate if you want your investment selection above to be applied to auto-rebalance your account (excluding FirstRate Saver Non-Auto-rebalancing and FirstRate Term Deposits). Before taking up this facility, refer to the Reference Guide – FirstChoice Wholesale Personal Super and Pension. Establish auto-rebalancing facility Please select the frequency for your account. If you don't make a Annually Quarterly frequency selection, we will rebalance your portfolio annually. 9 INSURANCE Important information regarding the insurance benefits available to you is outlined in the FirstChoice Wholesale Personal Super Insurance booklet which is available online at cfs.com.au/firstchoiceinsurance. Alternatively, your adviser can provide you with this booklet or you can call Investor Services on 13 13 36 and a copy will be provided to you free of charge. If you wish to apply for insurance cover, you must complete the insurance application form and personal statement which is provided in the booklet. To transfer insurance cover from your existing FirstChoice super account, see section 6 of this form. **10** ADVISER SERVICE FEE Would you like to nominate an adviser service fee? Yes Nο To add an adviser service fee to your account, please fill out a standalone adviser service fee consent form. **ADVISER TRANSACTION AUTHORITY** I authorise the named adviser, and any person authorised by that adviser (authorised delegate) named in section 12 of this application form to act on my behalf on matters relating to my account/s, unless I inform AIL otherwise, either by ticking the box below or by advising AIL in writing. I have read and understood the important warning regarding my financial adviser including sections under Adviser Transaction Authority, and Role of your financial adviser in this PDS. I confirm and agree to the release of AlL from liability in relation to actions by my financial adviser as described in the PDS. Tick this box only if you do NOT wish for your nominated financial adviser to have transaction authority for this account. I do NOT wish for Adviser Transaction Authority to be applied to this account. OR Apply Adviser Transaction Authority to the following accounts only (if this account now being applied for, write 'this account')

Select **ONE** investment option for which any portfolio rebate that may be applicable is to be credited. If no option, more than one option or an invalid option is nominated, we will credit this rebate to the

more conservative option, as outlined in the Application form checklist.

**11** PORTFOLIO REBATE

Option code

#### **12** DECLARATION AND SIGNATURE

Avanteos Investments Limited ABN 20 096 259 979, AFSL 245531 (AIL, 'the Trustee') is the trustee of the Colonial First State FirstChoice Superannuation Trust ABN 26 458 298 557 and issuer of the FirstChoice range of super and pension products. Colonial First State Investments Limited ABN 98 002 348 352 AFSL 232468 (CFSIL) administers direct debit arrangements for AIL. Colonial First State (CFS) is Superannuation and Investments HoldCo Pty Limited ABN 64 644 660 882 and its subsidiaries which include AIL and CFSIL.

#### About your application

You acknowledge that if your application to become a member is accepted, your membership will be subject to the terms of the trust deed.

By applying for FirstChoice Wholesale Personal Super, you:

- confirm that you have received and read the FirstChoice Wholesale Personal Super Product Disclosure Statement and have been given access to all statements and information that are incorporated by reference (together referred to below as 'the PDS')
- confirm that you have accepted this offer in Australia
- confirm that you have received the PDS personally or electronically and it was included with or accompanied by this application form
- declare that your application is true and correct
- declare that you have legal power to invest
- agree that if you have not chosen an investment option or an investment option you have chosen is suspended, restricted or unavailable, AIL may reject your investment or your investment will be delayed
- agree that future investments will be made in line with the most recent transaction (excluding FirstRate Term Deposits, FirstRate Saver Non-Auto-rebalancing and/or regular investment plans) unless you tell us otherwise
- confirm that by investing (and remaining invested) with AIL, you give your consent to the collection, use and disclosure of personal information as set out in the PDS and CFS's Privacy Policy available at cfs.com.au/privacy
- understand that other than FirstRate products, which are deposit products of Commonwealth Bank of Australia (CBA), investments in FirstChoice Wholesale Personal Super options are subject to investment and other risks, including possible delays in repayment and the loss of income and principal invested
- agree that by providing your tax file number, you consent to its use and disclosure as set out in the PDS.

### About your financial adviser

- You confirm that any adviser service fee agreed with your adviser is:
  - in accordance with the terms of an arrangement you've entered into
  - only for financial advice and advice services provided to you
  - only for financial advice in relation to your investment in FirstChoice Wholesale Personal Super, and
  - in your belief, a reasonable amount for the financial advice provided.
- You understand and agree that AIL may decline a request to pay this adviser service fee in order to comply with its obligations under superannuation law, and that it may be an offence including an illegal early release of super scheme if the above confirmation is not true and correct.
- You agree that your adviser will receive the payments specified in this application form via the sale of units from your investment, and you consent to AIL deducting and paying the adviser service fee to your adviser as specified in section 10 of the application form through their dealer group (licensee).
- You understand that by nominating an adviser on your account, they will have the ability to update your personal details on your behalf.

#### **Direct Debit Request Authorisation**

- You authorise and request Colonial First State Investments Limited (User ID 011802 & 619909) to arrange for funds to be debited from the bank account you nominated in this application form and in accordance with the Bulk Electronic Clearing System (BECS).
- You confirm you have read the 'Direct Debit Request Service Agreement' provided in the Application form checklist and you agree with its terms and conditions.
- You request this arrangement to remain in force in accordance with details set out in section 6 of this application form, and in compliance with the 'Direct Debit Request Service Agreement'.

#### **Product suitability**

- I declare that I understand that this product is subject to investment risk, meaning its value will fluctuate, and the repayment of capital of this product is not guaranteed.
- I acknowledge that I am unable to access my account balance until a condition of release is met (as set out in the PDS).

#### **12** DECLARATION AND SIGNATURE (CONTINUED)

Conditions for authorising an adviser to transact on your behalf

By signing this authority you acknowledge:

- Any adviser you nominate (as your adviser, from time to time) will be authorised under this authority, (even if this adviser transfers to a new dealer group (with the current dealer's release) without notice to you.
- If the dealer group's Australian Financial Services Licence is suspended or cancelled by ASIC, we have the discretion to switch off the adviser authority.
- We can refuse to accept an authority, permit a person to transact or carry out a transaction.
- We will process transactions under this authority until we receive a signed notification, from you, amending or revoking this authority.
- This authority continues until the second business day after we receive written notice from you of cancellation of authority.
- You agree to release, discharge and indemnify us from and against any liability, cost or loss that is incurred by us or you as a result of our acting on this authority except if we have acted fraudulently or have wilfully defaulted in our obligations to you.
- Use of AlL's online facilities is subject to specific terms and conditions (including e-Post declarations and FirstNet Adviser terms and conditions). These are available on each respective internet site. At our complete discretion, we can refuse access or suspend access to AlL's online facilities.
- We can cancel or vary these conditions by giving you not less than seven (7) days prior written notice.

You acknowledge and agree that:

 In the event that your account balance is transferred, but the trustee does not change (for example a Successor Fund Transfer/Intra-Fund Transfer) and you have provided your adviser with authority to transact this may transfer to the new account.

#### Note:

- As the adviser may delegate this authority, you should carefully consider the implications of giving this authority.
- We will not accept or be on notice of any restrictions on their authority and therefore all instructions provided by your adviser and/or their delegate under this authority will be taken to be authorised by you. Depending on your arrangements with your adviser, it is possible your adviser may provide an instruction to us without notice to you.
- Investments and withdrawals can only be made to and from a bank account pre-nominated by you.

PLEASE NOTE THAT BY APPOINTING AN ADVISER TO TRANSACT ON YOUR BEHALF, YOU ARE GIVING THAT ADVISER, AND ANY PERSON ACTING ON BEHALF OF THE ADVISER, AUTHORITY TO TRANSACT AND MODIFY DETAILS ON YOUR ACCOUNT(S), UNTIL WE RECEIVE A VALID WRITTEN NOTIFICATION, SIGNED BY YOU, AMENDING OR REVOKING THIS AUTHORITY.

Acknowledgment of the risk and return characteristics for each se	lected investment option.					
Please cross the box below to accept the declaration and proceed	d with the application.					
I understand and accept the stated minimum investment timeframe, and risk characteristics of my selected investment allocations, as displayed in the investment allocation table on this form.						
For more information on the risk and return characteristics Options Menu available from cfs.com.au.	of each individual investment option, refer to the Investment					
Original signature of member	Print name					
Date signed						
(dd/mm/yyyy)						

If this application is signed under an authority provided under a legally binding authority, such as a Power of Attorney or a Guardianship, the authority holder declares that he/she has not received notice of revocation of that power (a certified copy of the document should be submitted with this application unless we have already sighted it). The authority holder will also need to complete a 'Power of Attorney (POA) & Guardianship Order' form (to enable us to establish the identity of the authority holder) which can be obtained from our forms library at cfs.com.au/forms or by phoning Investor Services on 13 13 36.


Send the completed form to:

Colonial First State

Reply Paid 27, Sydney NSW 2001

or via the secure online system (e-Post) with FirstNet Investor and FirstNet Adviser

PART E – ADVISER DETAILS	
Adviser name	Declar(Advisor storm (if annihable)
	Dealer/Adviser stamp (if applicable)
Contact phone number Dealer ID Adviser ID	
<b>Mandatory:</b> I confirm that I have provided personal financial advice to m advice is current in relation to this transaction. <b>Note:</b> If you select No, yo steps to ensure the customer is in the Target Market. If the attestation i lead to a delay in processing the application.	ou must take reasonable Yes No No
By providing your (adviser) details, you:	
have read and understood the requirements outlined in this application.	
agree to be bound by the Licensee Terms, which govern our relations     agree to be bound by the Licensee Terms, which govern our relations	
certify that you are appropriately authorised to provide financial serv	lices in relation to the AIL account being established.
ADVISER SERVICE FEE	
Where fees are deducted from a member's accounts and are paid to yo	ou or your dealer group, you:
<ul> <li>agree that where services are not provided, AIL reserves the right to cl compensation where applicable</li> </ul>	lawback fees, including an amount for member
• confirm that the fee arrangements are consistent with the information statement given to the member	in any applicable opt-in renewal notice or fee disclosure
• confirm that where any adviser service fees are paid from a member's account to you, these fees are:	Colonial First State Wholesale Personal Superannuation
agreed with the member in accordance with the terms of an arrange	ement they've entered into
<ul> <li>only for financial product advice and advice services provided to the</li> </ul>	
only for financial product advice in relation to the member's superar	
are an appropriate and reasonable amount for the services provide	
<ul> <li>acknowledge that it may be an offence including an illegal early rele and correct</li> </ul>	ase of super if the above confirmation is not true
and you acknowledge that:	
<ul> <li>to your knowledge, no part of the adviser service fee has been calculated.</li> <li>July 2013, used or to be used by the member to invest in this produce.</li> </ul>	
<ul> <li>AlL has complete discretion to decline a request to pay adviser servender any applicable law.</li> </ul>	vice fees, including in order to comply with its obligations
If the adviser service fee is a large percentage of the application proceed	ds or of an unusually high amount, please provide reasons:
Additional comments/instructions	





# Identification and Verification Form – individuals

Full name of investor	

All clients applying for a new FirstChoice Wholesale Pension account **must** complete the identification procedures (for the purposes of Anti-Money Laundering and Counter-Terrorism Financing laws). This form is to assist with those procedures for individuals. FirstChoice Wholesale Personal Super investors may also like to complete this form so that we can establish your identity and assist us in processing any future request efficiently.

Financial advisers undertake identification and verification procedures by completing sections 1 to 2 of this form or by using other industry standard forms.

If you do not have a financial adviser, you are required to complete section 1 of this form and provide certified copies of the ID documents (do not send original documents).

The list of the parties who can certify copies of the documents is set out below. To be correctly certified, we need the ID documents to be clearly noted 'True copy of the original document'. The party certifying the ID documents will also need to state what position they hold and sign and date the certified documents. If this certification does not appear, you may be asked to send in new certified documents.

List of persons who can certify documents1 (for the purposes of Anti-Money Laundering and Counter-Terrorism Financing laws):

- Justice of the Peace
- Solicitor
- Police Officer
- · Magistrate
- Notary Public (for the purposes of the Statutory Declaration Regulations 1993)
- Employee of Australia Post (with two or more years of continuous service)
- Your financial adviser (provided they have two or more years of continuous service)
- Your accountant (provided they hold a current membership to a professional accounting body)
- Australian consular officer or an Australian diplomatic officer (within the meaning of the Consular Fees Act 1955)
- An officer of a bank, building society, credit union or finance company provided they have two or more years
  of continuous service.

#### **SECTION 1: VERIFICATION PROCEDURE**

Complete Part 1 (or if the individual does not own a document from Part 1, then complete either Part 2 or Part 3).

Part 1	Acceptable primary photographic ID documents
Cross X	Select ONE valid option from this section only
	Australian State/Territory driver's licence containing a photograph of the person
	Australian passport (a passport that has expired within the preceding two years is acceptable)
	Card issued under a State or Territory for the purpose of proving a person's age containing a photograph of the person
	Foreign passport or similar travel document containing a photograph and the signature of the person <sup>2</sup>

Continued over the page...

<sup>1</sup> There are additional persons who can certify documents. A full list of the persons who can certify documents is available from our forms library at www.cfs.com.au

<sup>2</sup> Documents that are written in a language that is not English must be accompanied by an English translation prepared by an accredited translator. An accredited translator is any person who is currently accredited by the National Accreditation Authority for Translators and Interpreters Ltd (NAATI) at the level of Professional Translator or above. Please refer to www.naati.com.au for further information.

Part 2	Acceptable secondary ID docume	e <b>nts</b> – should only b	oe com	pleted if the individual does	not own a docum	nent from Part 1	
Cross X	Select ONE valid option from this	section					
	Australian birth certificate						
	Australian citizenship certificate						
	Pension card issued by Services	Australia (Centrelir	nk)				
Cross X	AND ONE valid option from this se	ection					
	A document issued by the Commo benefits to the individual and whice			,		ecords the provision of financial	
	A Notice of Assessment issued by the ATO within the preceding 12 months that records a debt payable by the individual to the Commonwealth (or by the Commonwealth to the individual), which contains the individual's name and residential address. Block out the TFN before scanning, copying or storing this document						
	A document issued by a local gov of services to that address or to t	•			_	•	
	If under the age of 18, a notice the and contains the name and reside				•	9	
Part 3	Acceptable foreign photographic	<b>ID documents</b> – sh	nould o	nly be completed if the indiv	idual does not ov	vn a document from Part 1	
Cross X	Select ONE valid option from this	section only					
	Foreign driver's licence that conta	ins a photograph o	of the p	erson in whose name it is i	issued and the ir	ndividual's date of birth¹	
	National ID card issued by a foreign was issued <sup>1</sup>						
FINANCIAL A	ADVISER USE ONLY						
SECTION 2	nd DO NOT attach copies of the 2: RECORD OF VERIFICATION		RΕ				
ID document	details	Document 1			Document 2 (if	required)	
Verified from		Original	Cer	tified copy	Original	Certified copy	
Document is:	suer						
Issue date				(dd/mm/yyyy)		(dd/mm/yyyy)	
Expiry date				(dd/mm/yyyy)		(dd/mm/yyyy)	
Document nu	ımber						
Accredited Er	nglish translation	N/A	Sighte	d	N/A	Sighted	
IDENTIFIC	ATION AND VERIFICATION	CONDUCTED E	BY:				
	ng and signing this Record of V by AML/CTF Rules, in the capa					-	
AFS LICETISE	е паше			AF3L Humber			
Representat	ive/Employee name			Phone number			
,							
					<u>'</u>		
Signature				Date verification cor	npleted		
_					٦		
					│(dd/mm/yyyy	<i>(</i> )	

<sup>1</sup> Documents that are written in a language that is not English must be accompanied by an English translation prepared by an accredited translator. An accredited translator is any person who is currently accredited by the National Accreditation Authority for Translators and Interpreters Ltd (NAATI) at the level of Professional Translator or above. Please refer to www.naati.com.au for further information.

# Frequently asked questions about non-lapsing death benefit nominations

# What is a non-lapsing death benefit nomination?

A non-lapsing death benefit nomination is a request by you to the trustee of FirstChoice Wholesale to pay your death benefit to the person or persons nominated on your *Non-lapsing death benefit nomination* form. The trustee may consent to your nomination if your nomination satisfies the requirements described in the following paragraphs.

We are required to follow your nomination if, prior to your death, you complete and we receive your valid non-lapsing death benefit nomination, and we consent to that nomination.

The nomination remains valid until you revoke or make a new nomination. This can provide you with greater certainty on who will receive your death benefit when you die.

#### Who can I nominate?

A valid non-lapsing death benefit nomination can only nominate your legal personal representative and/or your dependants. Your legal personal representative is the person appointed on your death as the executor or administrator of your estate.

If you hold a pension account that has an existing reversionary beneficiary, you are not able to make a nomination until the existing reversionary beneficiary has been revoked.

Your dependants are:

#### your current spouse

This includes the person at your death to whom you are married, in a relationship registered under certain state or territory laws, or living with on a genuine domestic basis in a relationship as a couple.

## your child

This includes any person who at your death is your natural, step, adopted, ex-nuptial or current spouse's child, including a child who was born through artificial conception procedures or under surrogacy arrangements with your current or then spouse.

#### · any person financially dependent on you

This includes any person who at your death is wholly or partially financially dependent on you. Generally, this is the case if the person receives financial assistance or maintenance from you on a regular basis that the person relies on or is dependent on you to maintain their standard of living at the time of your death.

# any person with whom you have an interdependency relationship

This includes any person where at your death:

- you have a close personal relationship with this person
- · you live together with this person
- you or this person provides the other with financial support, and
- you or this person provides the other with domestic support and personal care.

An interdependency relationship is not required to meet the last three conditions, if the reason these requirements cannot be met is because you or the other person is suffering from a disability.

In establishing whether such an interdependency relationship exists, all of the circumstances of the relationship are taken into account, including (where relevant):

- the duration of the relationship
- whether or not a sexual relationship exists
- the ownership, use and acquisition of property
- · the degree of mutual commitment to a shared life
- the care and support of children
- the reputation and public aspects of the relationship (such as whether the relationship is publicly acknowledged)
- the degree of emotional support
- the extent to which the relationship is one of mere convenience, and
- any evidence suggesting that the parties intended the relationship to be permanent.

If you are considering relying on this category of dependency to nominate a person, you should consider completing a statutory declaration addressing these points as evidence of whether such a relationship exists. You should talk to your financial adviser for more information.

# How do I make an alteration to my completed form? Example:

Witness declaration

#### 

Note: The dates below must match the date of your two witnesses.

Date signed: Member

30/05/2024 (dd/mm/yyyyy)

Date signed: Witness 1

30/05/2024 (dd/mm/yyyy)

Date signed: Witness 2

2024 
30/05/2023 
(dd/mm/yyyy)

 Any alterations to the completed form must be initialled by you and both witnesses.

Both witnesses
 must sign this form
 on the same date
 as the member.

## How do I nominate more beneficiaries?

If you wish to nominate more beneficiaries, you can attach their nomination details to this form. The attachment must be headed 'Attachment to Non-lapsing Death Benefit Nomination Form'.

The attachment must include your full name and account number, the full names of the beneficiaries, their date of birth, their relationship to you and the percentage of the benefit to be paid to each person. The attachment must also be signed and dated by you. The same two witnesses who sign section 5 of this form must also sign and date the attachment and include in the attachment the declaration "I declare that I am over the age of 18 and this non-lapsing death benefit nomination was signed and dated by the member in my presence".

# How do I make a valid non-lapsing death benefit nomination?

To make a valid non-lapsing death benefit nomination:

- · you must be at least 18 years of age
- you must complete the Non-lapsing death benefit nomination form available in the most up-to-date Product Disclosure Statement (PDS), on cfs.com.au or by calling Investor Services on 13 13 16
- you must only nominate your legal personal representative and/or a person(s) who is your dependant
- you must provide the full name, date of birth and the relationship which exists between you and each of the nominated beneficiaries
- you must ensure that the proportion payable to each person nominated is stated and you have allocated 100% of your death benefit
- · your nomination must not be ambiguous in any other way
- you must sign the Non-lapsing death benefit nomination form in the presence of two witnesses who are both at least age 18 and are not nominated by you as a beneficiary on the form.

For your validly completed non-lapsing death benefit nomination to be effective you must send and we must receive and consent to your validly completed non-lapsing death benefit nomination prior to your death.

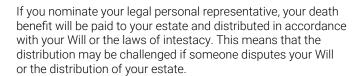
You may seek to revoke your nomination or make a new nonlapsing death benefit nomination at any time by completing a new non-lapsing death benefit nomination form in writing, available in the most up-to-date PDS or on our website or by calling us.

## Is my nomination effective?

It is important to be aware before completing a non-lapsing death benefit nomination that if your non-lapsing death benefit nomination is valid and the trustee consents to that nomination, the trustee must follow the nomination and it cannot be overruled by the trustee.

However, if you nominate a person who is not your legal personal representative or a dependant when you die, then your nomination will not be valid to the extent that it relates to that person despite any consent granted by the trustee.

It is important to review your nomination regularly to ensure it is still appropriate to your personal circumstances and reflects your wishes. If, after making a non-lapsing death benefit nomination, you marry, separate or divorce, enter a de facto relationship (including samesex), have a child, or if someone you nominate has died, or someone becomes or is no longer financially dependent upon you or in an interdependency relationship with you, then you should review your non-lapsing death benefit nomination or consider making a new nomination.



If you nominate one or more of your dependants, your death benefit will be paid directly to them.

If a person nominated on your *Non-lapsing death benefit nomination* form is no longer a dependant at the date of your death, then the proportion of your death benefit which would have been payable to that person will be paid to your legal personal representative.

Tax may be withheld from your death benefit when paid to your dependants or distributed from your estate. There are differing tax treatments of death benefits depending on how old you are, how old your nominated beneficiaries are and who you nominate and whether it is paid as a pension or lump sum. You should read the PDS for more information or talk to your financial adviser.

## How is my death benefit paid?

At the time of your death, we will contact the people you have nominated in your non-lapsing death benefit nomination to ensure that they are still a dependant.

We are also generally required to establish the identity of this person before paying out your death benefit.

If you have nominated one or more of your dependants, they will be provided the choice of taking their proportion of the death benefit as a lump sum cash payment or, if available, a pension from FirstChoice Wholesale Pension. If you have nominated a child, the death benefit must be paid to them as a lump sum cash payment unless the child:

- is under age 18
- is under age 25 and is financially dependent on you, or
- · has a certain type of disability.

If your child is eligible to receive, and commences to receive, a pension, it must be converted to a tax free lump sum by no later than age 25, unless they continue to have a certain type of disability. A PDS describing the features of a pension from FirstChoice Wholesale Pension is available on cfs.com.au or by calling Investor Services on 13 13 16.

# What if I don't have a valid non-lapsing death benefit nomination?

Your death benefit will be paid to your legal personal representative if:

- at the time of your death, you have not completed or we have not received and consented to a valid non-lapsing death benefit nomination
- you have revoked your last non-lapsing death benefit nomination and you have not made a new non-lapsing death benefit nomination
- the person or persons you have nominated cannot be identified or are not your dependant or legal personal representative at the time of your death, or
- the trustee determines that the whole of your non-lapsing death benefit nomination is otherwise invalid.

This is general information only and does not take into account your personal circumstances. Please talk to your financial adviser for more information on non-lapsing death benefit nominations and your personal estate planning needs.



# **Non-lapsing Death Benefit Nomination Form**

Please refer to 'Frequently asked questions about non-lapsing death benefit nominations' for guidance on how to complete this form. Alterations to your form must be initialled by you and both witnesses or it will be invalid. Please complete this form using BLACK INK and print well within the boxes in CAPITAL LETTERS. Start at the left of each answer space and leave a gap between words. Please cross  $\boxtimes$  appropriate answer boxes.



Make sure any changes you make are initialled by you and both witnesses.

wake sure any changes you make are initialled by you and both	witnesses.		
1 PERSONAL DETAILS			
Account number (if known)			
Mr Mrs Miss Ms Other	Date of birth	((	dd/mm/yyyy)
Given name(s)	Surname		
Phone number	Mobile phone number	er	
Email			
2 ACCOUNT DETAILS			
accounts, please tick the second box and specify the account nu your nomination will only apply to the account nominated above, attached.  This nomination is to apply to all existing accounts OR  NOMINATION DETAILS  To make a new nomination or update an existing nomination, ple	This nomination ap and the account be	from the application plies only to the according established from	to which this form is punts listed below this application
proceed to section 5.			
Name of beneficiary (including middle names)  You can only nominate the following dependants as beneficiaries: your spouse/defacto or child, someone who is financially dependent on you or in an interdependency relationship with you, or the legal personal representative of your estate.	Their date of birth (dd/mm/yyyy)	Spouse/defacto Child Financial dependant Interdependant	Make sure the total adds up to 100%
1			<b>%</b>
2			%
3			%
4			%
	] [		%
5	] [		
6			<u></u> %
7 Legal Personal Representative (Your Estate)	N/A	N/A	<u>%</u>
		TOTAL:	100000%

#### 4 REVOKE (REMOVE) ALL EXISTING BENEFICIARIES REVOKE (REMOVE) ALL EXISTING NON-LAPSING REVOKE (REMOVE) EXISTING REVERSIONARY BENEFICIARY **DEATH BENEFIT NOMINATIONS** NOMINATION (applicable only to pension products, with the exception of Term Allocated Pension accounts) **5** MEMBER DECLARATION Avanteos Investments Limited ABN 20 096 259 979 AFSL 245531 (AIL). • my beneficiary/beneficiaries and I will be bound by the I understand/declare that: if this nomination is consented to by AIL, any existing death provisions of the trust deed relating to non-lapsing death benefit nominations benefit nomination (for example a non-lapsing death benefit nomination) or any existing reversionary death benefit my attorney can only nominate themselves as a beneficiary nomination (if applicable) will be revoked and replaced if my Power of Attorney document specifically states that any beneficiary nominated by me, other than my legal they can be nominated as a beneficiary of my death benefit personal representative, must be a dependant within the • I may at any time revoke or replace a non-lapsing death meaning of the Superannuation Industry (Supervision) Act benefit nomination in accordance with FirstChoice's procedures and with the consent of AIL 1993 (SIS Act). A dependant includes my spouse, child, a person who is financially dependent on me or with whom this declaration must be signed and dated by me in the I have an interdependency relationship presence of two witnesses (who are not nominated by me at the time of making this nomination, the beneficiary or as a beneficiary of my death benefit), both of whom are over beneficiaries nominated by me are dependants within the the age of 18 meaning of the SIS Act • this nomination applies to the account number(s) identified if my nomination is invalid in whole or in part, or cannot on this form. This nomination may be transferred with the be followed for any reason or because a beneficiary/ identified account(s) to another superannuation or pension account within the same superannuation trust beneficiaries is no longer a dependant at the date of my death, then that proportion of my benefit will be paid • I have read the PDS and agree to be bound by the provisions to my legal personal representative of the trust deed governing the fund (as amended) • I am over the age of 18. A nomination is not considered valid unless it has been completed correctly and we receive it. Any alterations to your form must be initialled by yourself and both witnesses or it will be invalid. A nomination will not be effective until we have consented to it. You should regularly review your nomination to ensure that the nominated beneficiary/beneficiaries remain eligible to receive the portion of your death benefit specified in this nomination and that this nomination accurately reflects your wishes. If you wish to revoke or replace an existing death benefit nomination, you must complete and lodge with us a new 'Non-lapsing death benefit nomination' form. Your existing death benefit nomination will be revoked and replaced on consent being granted by AIL to the new non-lapsing death benefit nomination. If you have any questions, please contact your adviser or Investor Services on 13 13 36. Your non-lapsing death benefit nomination will be invalid unless: All nominations will be invalid unless: • you and two adult witnesses (aged over 18) have signed · all required sections on this form are completed neither of your witnesses are named as beneficiaries total percentage of nominations equal 100%. your witnesses have dated the form the same date as you all alterations on this form have been initialled by three parties. Witness declaration I declare that I am over the age of 18 and this non-lapsing death benefit nomination was signed and dated by the member in my presence. Original signature of member Original signature of witness 1 Original signature of witness 2 Print name Print name Print name

Please send the completed form to: Colonial First State, Reply Paid 27, Sydney NSW 2001 or via the secure online system (e-Post) with FirstNet Investor and FirstNet Adviser

(dd/mm/yyyy)

Date signed: Witness 2

(dd/mm/yyyy)

Date signed: Witness 1

Note: Date of signature must be the same date for both applicant and witnesses.

(dd/mm/yyyy)

Date signed: Member

# Consolidating your super

By completing this form, you will initiate a rollover or request to transfer your super benefits between funds.

This form will **not** change the fund to which your employer pays your contribution. The 'Superannuation Standard choice' form must be used by you to change funds.

Before completing this form, please read the important information below.

## Important information

This transfer may close your account (you will need to check this with your fund). This form CANNOT be used to:

- transfer benefits if you don't know where your superannuation is
- change the fund to which your employer pays contributions on your behalf (known as choice), or
- open a superannuation account, or transfer benefits under certain conditions or circumstances; for example, if there is an interest split or payment flag in operation under the Family Law Act 1975.

## Checklist

<b>Check</b> that you have completed all sections and fields marked with an asterisk
Sign and date the authorisation in section 4
Send the form (no stamp required) to:
CONSOLIDATE MY SUPER Reply Paid 27 SYDNEY NSW 2001

# Transfers from Self-Managed Super Funds (SMSFs)

We can only accept transfers from SMSFs via SuperStream due to regulatory requirements. This means your SMSF will need:

- an Australian Business Number (ABN)
- an Electronic Service Address (ESA) alias.

Please contact your ESA provider to facilitate your rollover and ensure the SMSF details held by the ATO are up-to-date including bank account information.

# What happens to your future employer contributions?

Using this form to transfer your benefits will not change the fund to which your employer pays your contributions and may close the account you are transferring your benefits from.

# Things you need to consider when transferring your superannuation

When you transfer your super, your entitlements under that fund may cease. You need to consider all relevant information before you make a decision to transfer your super. If you ask for information, your super provider must give it to you. Some of the points you may consider are:

- Fees your FROM fund must give you information about any fees they charge. If you are not aware of the fees that may apply, you should contact your fund for further information before completing this form. Differences in fees funds charge can have a significant effect on what you will have to retire on. For example, a 1% increase in fees may significantly reduce your final benefit.
- Insurance your FROM fund may insure you against death, illness or an accident which leaves you unable to return to work. If you choose to leave your current fund, you may lose any insurance entitlements you have. AlL may not offer you insurance or may require you to pass a medical examination before we cover you. You may wish to check the costs and amount of any cover offered by AlL.
- Tax deductions if you are planning to claim a tax deduction for super contributions made to your FROM fund, you should submit your Notice of Intent, and receive acknowledgment from that fund, before you request a transfer of your super. If you transfer your super first, you will lose the ability to claim a tax deduction.
- Spouse contribution splitting if you are planning to split contributions made to your FROM fund, to your spouse's superannuation, complete the spouse contribution splitting process before you request to transfer your remaining super.



Avanteos Investments Limited Telephone 02 9303 3000 www.cfs.com.au Investor Services 13 13 36

18 November 2023

To whom it may concern

### FirstChoice Wholesale Personal Super and FirstChoice Wholesale Pension compliance advice

FirstChoice Wholesale Personal Super and FirstChoice Wholesale Pension are both parts of the Colonial First State FirstChoice Superannuation Trust ('the Fund'). The Fund is a complying, resident, regulated superannuation fund and is constituted under a trust deed dated 29 April 1998. The trustee of the Fund is Avanteos Investments Limited ('the trustee').

In the event that the Fund's complying status was revoked the trustee would receive notice to that effect under section 63 of the Superannuation Industry (Supervision) Act. The trustee confirms that it has not received nor does it expect to receive any such notice.

Yours faithfully

**Yolande Rozanic** 

**Executive Director, Customer Operations** 

Johande Rozanu

For and on behalf of the trustee, Avanteos Investments Limited

Avanteos Investments Limited ABN 20 096 259 979, AFSL 245531 (AIL) is the trustee of the Colonial First State FirstChoice Superannuation Trust ABN 26 458 298 557 and issuer of FirstChoice range of super and pension products.

This document may include general advice but does not take into account your individual objectives, financial situation, needs or tax circumstances. The Target Market Determinations (TMD) for our financial products can be found at www.cfs.com.au/tmd, which include a description of who a financial product might suit. You should read the relevant Product Disclosure Statement (PDS) and Financial Services Guide (FSG) carefully, assess whether the information is appropriate for you, and consider talking to a financial adviser before making an investment decision. You can get the PDS and FSG at www.cfs.com.au or by calling us on 13 13 36.

## **Consolidate my super**

Rollover initiation request to transfer superannuation benefits between funds

This form will NOT change the fund to which your employer pays your contributions. USE BLACK OR BLUE PEN AND CAPITAL LETTERS.

You should contact your other super fund to find out if there are any fees, charges or other consequences for transferring your super out of that fund, such as loss of insurance cover, if requesting a full balance transfer.

\*These fields are mandatory.

**SAVE FORM** 

**PRINT FORM** 

**WARNING:** If you are transferring insurance from your other fund, please do not return this form to us until you have been notified by us that we have accepted the insurance transfer.

4 VOUD DEDCOMAL DETAIL C
1 YOUR PERSONAL DETAILS
*Name
*Gender *Date of birth Tax File Number Under the Superannuation Industry (Supervision)  Act 1993, you are not obliged to disclose your tax file number, but there may be tax consequences. Refer to the product disclosure statement for more information.  *Contact phone number
2 DETAILS OF YOUR COLONIAL FIRST STATE FUND – 'TO' FUND
*Fund/product name
FIRSTCHOICE WHOLESALE PERSONAL SUPER
*Account/member number Unique Superannuation Identifier (USI)    O
① Refer to your last statement for account information, or call us on 13 13 36.
3A DETAILS OF YOUR OTHER SUPER FUNDS - 'FROM' FUNDS
fund. If you have more than five super funds to transfer, please complete a separate form.  If you are transferring insurance from your other fund, please do not return this form to us until you have been notified by us that we have accepted the insurance transfer.  *Your other super fund/product name
*Account/member number  Unique Superannuation Identifier (USI)  Full rollover  Partial rollover  Transfer amount (only complete for partial rollovers) \$
*Your other super fund/product name
*Account/member number Unique Superannuation Identifier (USI)
Full rollover Partial rollover Transfer amount (only complete for partial rollovers) \$
*Your other super fund/product name
*Account/member number Unique Superannuation Identifier (USI)
Full rollover Partial rollover Transfer amount (only complete for partial rollovers) \$

3A DETAILS OF YOUR OTHER SUPER FUNDS - 'FROM' FUNDS (CONTINUED)
*Your other super fund/product name
Total Carrel Super Italia, produce Italia
*Account/member number Unique Superannuation Identifier (USI)
Full rollover Partial rollover Transfer amount (only complete for partial rollovers) \$
*Your other super fund/product name
*Account/member number Unique Superannuation Identifier (USI)
- ANTONO DE LA COMUNICIO DE LA
Full rollover Partial rollover Transfer amount (only complete for partial rollovers) \$
3B DETAILS OF YOUR SELF-MANAGED SUPER FUND (SMSF) – 'FROM' FUND
*Your SMSF name
Tour Sivior Harrie
Account/member number *Australian Business Number (ABN)
*Electronic Service Address (ESA) alias
Full rollover Partial rollover Transfer amount (only complete for partial rollovers) \$
4 AUTHORISATION
By signing this request form I am making the following statements:
I declare I have fully read this form and the information completed is true and correct.
• I am aware I may ask my superannuation provider for information about any fees or charges that may apply, or any other
information about the effect this transfer may have on my benefits, and I have obtained or do not require any further information.
I consent to my tax file number being disclosed for the purposes of consolidating my account.  I discharge the appropriation provider of my FDOM find of all further liability in represent of the harding and transferred.
<ul> <li>I discharge the superannuation provider of my FROM fund of all further liability in respect of the benefits paid and transferred to my TO fund.</li> </ul>
<ul> <li>I request and consent to the transfer of superannuation as described above and authorise the superannuation provider</li> </ul>
of each fund to give effect to this transfer.
If I have applied to transfer my insurance cover, I request that my super only be consolidated once the insurer has made  a decision in relation to the department of the consolidated once the insurer has made.
<ul> <li>a decision in relation to that application.</li> <li>Where my other fund is an SMSF, I confirm that I am a member.</li> </ul>
Where my other fund is an Swist, i commit that i am a member.
Original signature of member Print name
Date signed

(dd/mm/yyyy)



# Pension

**Application Forms** 



## Send your completed application form to:

Colonial First State, Reply Paid 27, Sydney NSW 2001 or via the secure online system (e-Post) with FirstNet Investor and FirstNet Adviser

### Which forms should you complete?

How can you	Application Form (page A4)	Tax File Number Declaration (page C1) <sup>1</sup>	Non-lapsing Death Benefit Nomination (page D1)	Consolidate my super (page E1)
Use your super benefits from FirstChoice Wholesale Personal Super or FirstChoice Employer Super to receive payments through FirstChoice Wholesale Pension	•	•		
Transfer other funds into FirstChoice Wholesale Pension <sup>2</sup>	•	•		•
Use the SuperFirst Transfer Facility	•	•		•
Make a non-lapsing death benefit nomination	•		•	

### FirstChoice Wholesale Pension application form

To ensure that we are able to process your application quickly and efficiently, please check that you have completed the following steps:

Step 1 – Part A	Your details - Complete sections 1-2				
Investor details	Provide your full name, date of birth, occupation, industry, contact details and Tax File Number.				
Eligibility to commence a pension	Use this section to indicate the type of benefit you are eligible to receive. Please read the Reference Guide FirstChoice Wholesale Personal Super and Pension for more information on when you can be paid a pension				
Step 2 – Part B	Your investment - Complete sections 3-5				
Complete this section to tell us how y	ou would like your transfer processed and how you w	vould like yo	ur funds invested.		
Like-for-like transfers	As part of setting up your account, you will not pay a buy/sell spread on funds transferred between like-for-like investment options, between eligible FirstChoice products. Please refer to the PDS for further information.				
	Eligible Firs	tChoice acc	counts		
	From account	<b>→</b>	To account		
	FirstChoice Wholesale Personal Super	<b>→</b>			
	FirstChoice Wholesale Pension (including TTR)	<b>→</b>	FirstChoice Wholesale Pension (including TTR)		
	FirstChoice Employer Super	<b>→</b>	(including TTK)		
	Note:				
	If you are transferring from a FirstChoice Wholesale Personal Super account:  Any investment options that you currently hold that are not available in the FirstChoice Wholesale Pension or Pre-retirement (TTR) Pension will be switched into First Sentier Strategic Cash first to facilitate the transfer.				
	If you are transferring from a FirstChoice Employer Super account:  Any investment options that you currently hold that are not available in the FirstChoice Wholesale Pension or Pre-retirement (TTR) Pension will be switched into FirstRate Saver first to facilitate the transfer.				
		hoice Whole	- I. B I O FirstOberies W/halasala		
Existing FirstChoice Wholesale Personal Super and Pension and FirstChoice Employer Super investors	Complete this section if you are an existing FirstC Pension or FirstChoice Employer Super investor ar payments through FirstChoice Wholesale Pension.	nd you wish	·		
Personal Super and Pension and FirstChoice Employer Super investors	Pension or FirstChoice Employer Super investor ar	nd you wish	to use your super benefits or pension to receive		
Personal Super and Pension and FirstChoice Employer Super investors Rollover details	Pension or FirstChoice Employer Super investor ar payments through FirstChoice Wholesale Pension.  Provide details of your rollover. Please contact Investor and Provide details of your rollover.	nd you wish estor Servic	to use your super benefits or pension to receive		
Personal Super and Pension and FirstChoice Employer Super investors Rollover details	Pension or FirstChoice Employer Super investor ar payments through FirstChoice Wholesale Pension.  Provide details of your rollover. Please contact Invercequire further information.	nd you wish estor Servic	to use your super benefits or pension to receive		
Personal Super and Pension and	Pension or FirstChoice Employer Super investor ar payments through FirstChoice Wholesale Pension.  Provide details of your rollover. Please contact Inver- require further information.  Complete your investment allocation details include	nd you wish estor Servic	to use your super benefits or pension to receive		
Personal Super and Pension and FirstChoice Employer Super investors Rollover details  Investment allocation and	Pension or FirstChoice Employer Super investor ar payments through FirstChoice Wholesale Pension.  Provide details of your rollover. Please contact Invercequire further information.  Complete your investment allocation details include the option(s) you wish to invest in	nd you wish estor Servic	to use your super benefits or pension to receive		

<sup>1</sup> Instructions for completing this declaration are on pages C1 and C2. Note: You only need to complete this declaration if you are under age 60.

<sup>2</sup> Your pension will be established when we have received a completed application form, all application monies and any other details that we require. Prior to the issue of your pension, your fund(s) will be held in a trust account for 30 days. Any interest on the application monies may be retained by us. Alternatively, you can amalgamate your external investments by using the SuperFirst Transfer Facility as detailed in the Reference Guide – FirstChoice Wholesale Personal Super and Pension.

Step 3 – Part C	SuperFirst Transfer Facility details - Complete sections 6-8			
Note: You will need to complete this section if you are consolidating external super investments, adding additional contributions and/or have agreed with your adviser for an adviser service fee to be deducted from your super account. Refer to the Reference Guide – FirstChoice Wholesale Personal Super and Pension for further details before commencing your pension.				
Payment details	Indicate your method of payment. If investing by direct debit, please complete your bank details in <b>section 10</b> . If investing by rollover, please complete the 'Consolidate my super' form on page E1.			
Establishment of FirstChoice	Indicate the timing for your pension to begin.			

# Wholesale Pension Contribution/Rollover details

Provide details of your contribution and/or rollover. If you are making a personal contribution and intend to claim a **personal tax deduction**, you must provide us with a completed notice of intent to claim or vary a deduction for personal super contributions form, available in the forms library at www.cfs.com.au or from the ATO.

You must have already notified the trustee of your super fund and received an acknowledgement from the trustee before applying for a pension. You will not be able to lodge this request once you have commenced a pension.

**Note:** If you are making a **Downsizer contribution**, you will need to provide us with a Downsizer contribution into super form (available from the ATO). You must give your signed and dated election form to us either with the contribution or before it is made. It is not valid if the contribution is already made.

**Note:** If you are making a **CGT contribution**, you will need to provide us with a CGT cap election form (available from the ATO) either with the contribution or before it is made. If you don't provide us with the form, we must treat the contribution as a non-concessional contribution and it will count towards your non-concessional contributions cap.

**Note:** If you are making a **personal injury payment**, you will need to provide us with a contribution for personal injury election form (available from the ATO) either with the contribution or before it is made. If you don't provide us with this form, we must treat the contribution as a non-concessional contribution.

**Note:** If you are making a **re-contribution of COVID-19 early release of superannuation** amounts, you will need to provide us with a Notice of re-contribution of COVID-19 early release amounts form (available from the ATO) either with the contribution or before it is made. If you don't provide us with this form, we must treat the contribution as a non-concessional contribution.

We can receive Downsizer contributions, CGT contributions, personal injury contributions, and re-contributions of COVID-19 early release superannuation amounts in the form of a direct debit deduction from your bank account. We can't accept these payments via Electronically Funded Transfers or BPAY.

Due to regulatory changes, we can only receive SMSF rollovers via the SuperStream electronic payment system. Please contact your SMSF Administrator or SMSF messaging provider to facilitate your rollover.

Please contact Investor Services on 13 13 36 or speak with your adviser if you require further information.

Step 4 – Parts D, E and F	Your payment details, other information and declaration - Complete sections 9-16
Pension payment details	Indicate the frequency and amount of your pension payment. If the bank account details you have supplied in <b>section 10</b> are invalid, after making reasonable attempts to contact you, we will change your pension payments to annual payments (paid on 25 June) and provide you with a cheque. If the bank account details are left blank, the pension account will not be opened until it is provided.
Bank account details	Provide your bank account details.
Beneficiary details	Complete any beneficiary details.
Portfolio rebate	Select the investment option to which any portfolio rebate that may be applicable is to be credited. Refer to the PDS to see if you are eligible and for further details on the portfolio rebate.
Auto-rebalancing facility	This facility allows you to rebalance the percentage amounts across each of your investment options, back in line with your preferred investment strategy. Please refer to the Reference Guide – FirstChoice Wholesale Personal Super and Pension for further details of this facility.
Online services	You are automatically provided with access to online services. Do not cross the box if you want online access.
Adviser service fee	You only need to complete this section if you have agreed with your financial adviser to have an ongoing and/or one-off adviser service fee deducted from your investment.
Declaration and signature	Sign the declaration. If you are signing under an authority provided under a legally binding authority, such as a Power of Attorney or a Guardianship, please comply with the following:
	Attach a certified copy of the document.
	• Each page of the document must be certified by a Justice of the Peace, Notary Public or Solicitor.
	<ul> <li>Should the document NOT contain a sample of the authority holder's signature, please also supply a certified copy of the identification documents for the authority holder, containing a sample of their signature, e.g. Driver's Licence, Passport, etc.</li> </ul>
	<ul> <li>The authority holder will also need to complete a 'Power of Attorney (POA) &amp; Guardianship Order' form (to enable us to establish the identity of the authority holder) which can be obtained from our forms library at cfs.com.au or by phoning Investor Services on 13 13 36.</li> </ul>

#### Step 5 Identification and verification

You or your adviser must also complete the 'Identification and Verification Form' on page B1 so that we can establish your identity of other people associated with your account.

#### Default order for deduction of fees and portfolio rebates

Where amounts are to be deducted from or credited to your investment; for example, adviser service fees, pension payments or portfolio rebates, and no option or an invalid option or invalid pension payment order has been nominated by you, a default order exists. Generally, the default order draws from or credits to your more conservative option, as determined by us. Special rules may apply where you hold FirstRate Term Deposit options. Please call Investor Services on 13 13 36 should you require further information.

## Direct Debit Request Service Agreement

This is your Direct Debit Service Agreement with Colonial First State Investments Limited, User ID 011802 & 619909, ABN 98 002 348 352 (the Debit User). It explains what your obligations are when undertaking a Direct Debit arrangement with us. It also details what our obligations are to you as your Direct Debit provider. Please keep this agreement for future reference. It forms part of the terms and conditions of your Direct Debit Request (DDR) and should be read in conjunction with your DDR authorisation.

#### Our commitment to you

- We will send you regular transaction statements in addition to the initial confirmation of your drawings.
- Where the due date for a drawing falls on a non-business day, we will draw the amount on the next business day. If you are unsure about which day your account has or will be debited you should ask your financial institution.
- We may vary any details of this agreement or a Direct Debit Request at any time by giving you at least fourteen (14) days written notice sent to the preferred email or address you have given us. If you are unhappy with any changes we make, you may cancel your direct debit arrangement without fee or charge by providing us with written notice as outlined under the heading 'Your rights'.
- We may terminate your direct debit arrangement if drawings are returned unpaid, or if debit is unsuccessful three times in any 12-month period.
- We may disclose your direct debit and related account details at the request of your financial institution in connection with a claim made for an alleged incorrect or wrongful debit, or to the extent specifically required by law. Otherwise, we will keep all information provided by you, and details of your nominated account at the financial institution, private and confidential.
- We will investigate and deal promptly with any queries, claims or complaints regarding debits, providing a response within 21 business days.

#### Your commitment to us

- It is your responsibility to check with your financial institution whether direct debiting is available from your account as direct debiting is not available through BECS on all accounts offered by financial institutions.
- It is your responsibility to ensure that the authorisation on the direct debit request is identical to the account signing instruction held by the financial institution of the nominated account.

- It is your responsibility to ensure at all times that sufficient funds are available in the nominated account to meet a drawing on the due date for payment.
- It is your responsibility to advise us if the account nominated by you to receive the drawings is altered, transferred or closed.
- It is your responsibility to arrange with us a suitable alternative payment method if the drawing arrangements are stopped either by you or by the nominated financial institution.
- It is your responsibility to meet any charges resulting from the use of the direct debit system. This may include fees charged by us as a result of drawings returned unpaid, such fees being equal to actual costs we incur.

#### Your rights

- You may request to defer or alter the agreed drawing schedule by giving written notice to us or by calling Investor Services on 13 13 36. Such notice should be received by us at least five business days prior to the due date for the next drawing.
- You may cancel the direct debit arrangement at any time by giving written notice to us or by calling Investor Services on 13 13 36. Such notice should be received by us at least five business days prior to the due date for the next drawing. Your nominated financial institution may also accept a request to cancel your direct debit arrangement with us.
- All transaction disputes, queries and claims should be raised directly with us. We will provide a verbal or written response within 21 business days from the date of the notice. If the claim/dispute is successful, we will reimburse you by way of cheque or electronic credit to your nominated account. Alternatively you can contact your financial institution for assistance.

Please phone Investor Services on 13 13 36 with any enquiries or send an email to contactus@cfs.com.au.

## FirstChoice Wholesale Pension Application Form

15 June 2024
--------------



A FirstChoice Wholesale Pension account will only be established on receipt of this completed application form and any documents required to be attached, issued together with the PDS dated 18 November 2023 and the Supplementary PDSs dated 16 March 2024 and 15 June 2024. You should read all parts of the current PDS before applying. Refer to the Application form checklist for instructions on how to complete this form. Please phone Investor Services on 13 13 36 with any enquiries.

Complete this form using BLACK INK and print well within the boxes in CAPITAL LETTERS. Mark appropriate answer boxes with a cross |X|. Start at the left of each answer space and leave a gap between words.

Fields marked with an asterisk (\*) **must** be completed for the purposes of anti-money laundering laws.

The Target Market Determinations (TMD) for our financial products can be found at cfs.com.au/tmd and include a description of who the financial product is appropriate for.

PART A – YOUR DETAILS
1 INVESTOR DETAILS
Title Gender
Mr Mrs Miss Ms Other Male Female
Full given name(s)*
Surname*
Date of birth*  Tax File Number (TFN)  We are unable to open your pension account unless you provide us with your TFN. If you are under age 60, please also complete the 'Tax file number declaration' form.
Are you a permanent resident of Australia?  Yes No No
If you have (an) existing FirstChoice superannuation and/or pension account(s) with Avanteos Investments Limited (AIL), it is possible that you may have already provided us with your TFN. We are authorised under the Superannuation Industry (Supervision) Act (Cth) to collect your TFN for this application. We may also use your TFN to administer other superannuation and/or pension accounts you hold with us in the future. Where we use your TFN in this way, we will only use it for legal purposes, such as to calculate tax on your benefits, provide information to the Commissioner of Taxation or search for your other super accounts.
Yes, use my existing TFN information for this application
No, do not use my existing TFN information for this application
Your main country of residence, if not Australia*
If you are not an Australian resident, what is the country of residence for tax purposes?
Occupation* (If retired, state RETIRED)

<b>1</b> IN	VESTOR DETAILS (CONTINUED)
	alian residential address (PO Box is NOT acceptable)*
Unit numbe	Street number Street name
Suburk	State Postcode Country AUSTRALIA
Posta	al address (if different to above)
Unit numbe	Street number PO Box Street name
Suburk	State Postcode Country
	e phone number* Work phone number Home phone number
Emai	address*
Note	We require your mobile number and email address to help administer your account as outlined below.
By prinches in the second seco	roviding your email address and mobile number you are consenting to receive important information about your account adding statements, transaction confirmations, significant event notices, education and market updates via email, your account needs. SMS, mobile phone app or other electronic means. You are also consenting to receive marketing communications about products and services.  see note, you are able to change your communications preferences at any time via your secure online login or by calling us 3 13 36. However, you are unable to opt out of receiving communications which we are required to send you by law.  contact details will also be used for security validations and to provide secure access to your account. For more information to the CFS Privacy Policy, which is available on our website at cfs.com.au/privacy.  LIGIBILITY TO COMMENCE A PENSION  t one option to indicate the type of pension or benefit you are applying for.  RETIREMENT (TTR) PENSION  I am aged between my preservation age¹ and age 64 but have not permanently retired – I note my preservation components will be applied to my pre-retirement pension(s) (unless I tell you otherwise) in the following order: unrestricted non-preserved restricted non-preserved; preserved.
RET	REMENT PENSION
	I am aged between my preservation age $^1$ and age 64 and have permanently retired and do not intend to be gainfully employed again for 10 hours or more per week.
	I am aged 60 to 64 and have ceased a gainful employment arrangement since turning age 60.
	I am aged 65 or older.
NON	-PRESERVED CASH BENEFIT
	I am commencing a pension with my unrestricted non-preserved benefits.
	I am commencing a pension with my restricted non-preserved benefits only and have terminated my employment with an employer who has contributed to this fund.
	In order to receive any of the above pensions or benefits you must be an Australian or New Zealand citizen, permanent ent in Australia or hold a 405 or 410 retirement visa and you must meet the relevant criteria for that pension or benefit.
	total and permanent disability benefit – I am permanently incapacitated. <sup>2</sup>
	terminal illness benefit – I have a terminal medical condition. <sup>2</sup>
	death benefit – I am the beneficiary of a deceased member's death benefit.
Note	In order to receive any of the above benefits, you must meet the relevant criteria for that benefit.

Please be aware that you may incur adverse taxation consequences and penalties if you make a false declaration in relation to whether you are entitled to receive a super benefit. If you are a temporary resident, we may also be required to pay your account balance to the ATO. Refer to the PDS and Reference Guide – FirstChoice Wholesale Personal Super and Pension for more information on the terms above and when you can be paid your pension.

<sup>1</sup> Your preservation age depends on your date of birth. Refer to 'When can you be paid your super' in the Reference Guide - FirstChoice Wholesale Personal Super and Pension for further details.

<sup>2</sup> You may be required to supply medical evidence to satisfy this criteria.

### 3 LIKE-FOR-LIKE TRANSFER (FROM ELIGIBLE FIRSTCHOICE PRODUCTS)

Complete this section if you are transferring funds from an eligible FirstChoice product (as outlined in the Application form checklist). Your account will be credited with a refund for the buy/sell spread that has been charged on any funds that are transferred between like-for-like investment options and between eligible FirstChoice products. Refer to the PDS for further information. Please be aware that any buy/sell spread refunds will increase the commencement value of the pension and therefore the amount of the credit that AIL will report to the ATO for transfer balance cap purposes. Where a like-for-like transfer is not available buy/sell spreads will be charged. If you are commencing your pension from existing FirstChoice accounts and external sources of funds, and investing these funds as per

If you are commencing your pension from existing FirstChoice accounts and external sources of funds, and investing these funds as per the investment allocation outlined in section 5, the SuperFirst Transfer Facility must be used. Refer to the Reference Guide – FirstChoice Wholesale Personal Super and Pension for further information.

Select <b>one option</b> below – if no selection is made, we will invest your funds as per section 5.
Invest all funds per the allocation in section 5 If you are commencing your pension with internal AND external funds, your external funds will be consolidated using Part C – SuperFirst Transfer Facility.
Eligible internal FirstChoice accounts ONLY: Like-for-like transfer of all funds with no changes to current allocations. Do not complete section 5.
Internal accounts with external money Like-for-like transfer of internal funds, and all external funds will be invested in the same allocation as your internal accounts. This includes creating new term deposits where a term deposit is already held. Do not complete section 5 or Part C – SuperFirst Transfer Facility.
All external funds to be invested as per section 5  Like-for-like transfer of internal funds. Complete Part C – SuperFirst Transfer Facility. Please note a day two switch will be performed on the external funds only.
If you have any additional investment allocation instructions, please provide details below.
4 ROLLOVER DETAILS
IMPORTANT WARNING IF YOU ARE CLAIMING A TAX DEDUCTION FOR PERSONAL CONTRIBUTIONS: Provide your 'Notice of intent to claim or vary a deduction for personal super contributions' form to us, which is available from our forms library at cfs.com.au/forms, and receive acknowledgment from us, before commencing a pension, otherwise you may not be eligible for any tax deduction. If you are aged 67 to 74 at the time of the contribution, you must also meet the ATO's work test or work test exemption to be eligible to claim a tax deduction for a personal contribution.
INTERNAL ROLLOVER 1
Complete this section to use your existing super benefits or pension to receive payments through FirstChoice Wholesale Pension.
I would like to use funds from my existing account number  Cross (X) one box only
I would like to roll over the entire balance. I understand that doing this will close my existing account.
Leave minimum balance required to keep account open.
Use exactly \$ to open this new account.
Use the balance leaving exactly \$ in my above mentioned existing account.  I would like the remaining funds invested in the following investment allocation:
Twodia like the femalising fands invested in the following investment disocation:
If no investment allocation is indicated, we will leave the balance in your current weightings.
INTERNAL ROLLOVER 2
Complete this section to use your existing super benefits or pension to receive payments through FirstChoice Wholesale Pension.
I would like to use funds from my existing account number  Cross (X) one box only
I would like to roll over the entire balance. I understand that doing this will close my existing account.
Leave minimum balance required to keep account open.
Use exactly \$ to open this new account.
Use the balance leaving exactly \$ in my above mentioned existing account.
I would like the remaining funds invested in the following investment allocation:

If no investment allocation is indicated, we will leave the balance in your current weightings.

### 4 ROLLOVER DETAILS (CONTINUED)

### EXTERNAL ROLLOVERS

Indicate below the amount of any external rollovers. Please ensure that your previous super funds have been instructed to roll over your funds or if you would like us to initiate this rollover on your behalf, complete the 'Consolidate my super' form.

	External rollover provider	Арі	proximate amount
		\$[	
\$		\$[	
\$		\$[	
\$ \$ \$ \$ \$ \$ \$ \$ \$ \$ \$ \$ \$ \$ \$ \$ \$ \$ \$		\$	
\$		\$	
\$		\$	
\$		\$	
\$			
		<b>\$</b>	
\$			

Note: If you are using the SuperFirst Transfer Facility, complete Part C.

### **5** INVESTMENT ALLOCATION AND PENSION PAYMENT ORDER

Please specify the percentage you wish to invest in each option. Total must equal 100%.

### **INVESTMENT SELECTION**

- If you are applying for a Retirement account, select the Retirement Pension Options from pages A8 to A15
- If you are applying for a Pre-Retirement account, select Pre-retirement Pension Options from pages A16 to A21

Select your investment options by selecting the percentage (total must be 100%) you would like allocated to each option. The minimum initial investment is \$20,000. If you are investing external funds only and no investment options are nominated, we will allocate your investment and pension payments to the First Sentier Strategic Cash option and First Sentier TTR Strategic Cash option for pre-retirement accounts.

Please also indicate the order or percentage of investment options from which you would like to draw down your pension payments. If you do not specify an order or you provide an invalid or incomplete instruction, we will use the order as outlined in the Application form checklist.

If you specify an order, please number all investment options you have selected.

### Risk measure categories

The table below outlines the different risk measure categories of the investment options. Please refer to the Investment Options Menu for more information on risk measure categories.

Risk band	Risk label	Estimated number of negative annual returns over any 20-year period
1	Very low	Less than 0.5
2	Low	0.5 to less than 1
3	Low to medium	1 to less than 2
4	Medium	2 to less than 3
5	Medium to high	3 to less than 4
6	High	4 to less than 6
7	Very high	6 or greater

	Option	Minimum suggested	Risk		Pension	payment
Option name  CFS MULTI-MANAGER OPTIONS	code	timeframe	band	Investment	Order OR	%
CFS Defensive	001	At least 3 years	3	0/		
CFS Conservative		At least 3 years	4	%		9
				<u>%</u>		
CFS Diversified		At least 5 years	5 	<u>%</u>		
CFS Moderate		At least 5 years		<u></u> %		9
CFS Balanced		At least 5 years	6	<u></u> %		9
CFS Growth	015	At least 5 years	6	<u></u> %		9
CFS High Growth	032	At least 7 years	6	%		9
CFS Geared Growth Plus <sup>3</sup>	240	At least 7 years	7	%		g
CFS Fixed Interest	012	At least 3 years	5	%		g
CFS Alternatives <sup>1, 2</sup>	304	At least 5 years	5	%		9
CFS Australian Share	016	At least 7 years	7	%		g
CFS Australian Small Companies <sup>3</sup>	071	At least 7 years	7	%		g
CFS Global Share	017	At least 7 years	7	%		9
CFS Global Share – Hedged	101	At least 7 years	7	%		9
CFS Asian Share <sup>3</sup>	202	At least 7 years	7	<u></u> %		9
CFS Emerging Markets <sup>3</sup>	233	At least 7 years	7	%		9
CFS Property Securities <sup>4</sup>	018	At least 7 years	7	%		9
CFS Global Property Securities <sup>4</sup>	204	At least 7 years	7	%		9
CFS Global Infrastructure Securities <sup>4</sup>	205	At least 7 years	7	<u> </u>		9
CFS Geared Australian Share <sup>3</sup>	206	At least 7 years	7	%		9
CFS Geared Global Share <sup>3</sup>	046	At least 7 years	7	%		9
CFS ETF Exposure Series						
CFS ETF Exposure Series: US Treasury Bills	623	No minimum	1	%		9
CFS ETF Exposure Series: Physical Gold	397	At least 7 years	7	%		g
CFS ETF Exposure Series: All-World ex-US Shares	398	At least 7 years	7	%		9
CFS ETF Exposure Series: US Shares	396	At least 7 years	7	%		9
CFS Lifestage						
CFS Lifestage 1945–49	605	At least 5 years	5	%		g
CFS Lifestage 1950–54	604	At least 5 years	5	%		9
CFS Lifestage 1955–59	603	At least 5 years	5	%		9
CFS Lifestage 1960–64	602	At least 7 years	6	%		9

Option name	Option code	Minimum suggested timeframe	Risk band	Investment	Pension Order OR	payment %
CFS Sustainability						
CFS Thrive+ Sustainable Growth	381	At least 5 years	6	%		%
CFS Enhanced Index Series						
CFS Enhanced Index Conservative	005	At least 3 years	4	%		%
CFS Enhanced Index Diversified	008	At least 5 years	5	<u></u> %		%
CFS Enhanced Index Moderate	312	At least 5 years	5	%		%
CFS Enhanced Index Balanced	022	At least 5 years	6	<u></u> %		%
CFS Enhanced Index Growth	099	At least 5 years	6	<u></u> %		%
CFS Enhanced Index High Growth	034	At least 7 years	6	%		%
CFS Index Series						
CFS Index Conservative	353	At least 3 years	4	%		%
CFS Index Diversified	354	At least 5 years	5	<u></u> %		%
CFS Index Moderate	356	At least 5 years	5	%		%
CFS Index Balanced	357	At least 5 years	6	<u></u> %		%
CFS Index Growth	355	At least 5 years	6	<u></u> %		%
CFS Index High Growth	358	At least 7 years	6	%		%
CFS Index Australian Bond	086	At least 3 years	4	%		%
CFS Index Global Bond	344	At least 3 years	5	%		%
CFS Index Australian Share	028	At least 7 years	7	%		%
CFS Index Global Share	041	At least 7 years	7	%		%
CFS Index Global Share – Hedged	095	At least 7 years	7	%		%
CFS Index Property Securities <sup>4</sup>	087	At least 7 years	7	%		%
CFS Index Global Property Securities <sup>4</sup>	250	At least 7 years	7	%		%
CFS Index Global Listed Infrastructure Securities <sup>4</sup>	359	At least 7 years	7	%		%
CFS Geared Index Australian Share <sup>3</sup>	366	At least 7 years	7	%		%
CFS Geared Index Global Share <sup>3</sup>	367	At least 7 years	7	%		%
OTHER MULTI-SECTOR OPTIONS						
Alternative income						
Acadian Defensive Income	236	At least 3 years	4	%		%
Pendal Monthly Income Plus	094	At least 5 years	5	%		%

Option name	Option code	Minimum suggested timeframe	Risk band	Investment	Pension   Order OR	%
Conservative						
AZ Sestante Conservative	330	At least 3 years	4	%		%
Context Capital Short Term	607	At least 3 years	4	%		%
First Sentier Conservative	004	At least 3 years	4	%		%
Perpetual Conservative Growth	006	At least 3 years	4	%		%
Moderate						
AZ Sestante Diversified	331	At least 5 years	5	<u></u> %		%
Context Capital Medium Term	608	At least 5 years	5	<u></u> %		%
Evidentia Medium Term	610	At least 5 years	5	%		%
First Sentier Balanced	007	At least 5 years	5	%		%
Perpetual Diversified Growth	009	At least 5 years	5	%		%
Growth						
First Sentier Diversified	021	At least 5 years	6	%		%
Pendal Sustainable Balanced	030	At least 5 years	6	%		%
Perpetual Balanced Growth	031	At least 5 years	6	%		%
Diversified real return <sup>5</sup>		Suggest	ed to b	e no more tha	n 70% of you	ır portfolio
Drummond Dynamic Plus <sup>1</sup>	625	At least 5 years	6	%		%
Perpetual Diversified Real Return	147	At least 5 years	6	%		%
Schroder Real Return	303	At least 5 years	6	%		%
High growth						
AZ Sestante Growth	332	At least 7 years	6	%		%
Context Capital Long Term	609	At least 7 years	6	%		%
Evidentia Long Term	611	At least 7 years	6	%		%
First Sentier High Growth	033	At least 7 years	6	%		%
SINGLE MANAGER SINGLE-SECTOR						
Cash and deposits						
<b>Note:</b> Pension payments from FirstRate Term Deposit optic Super and Pension. You should consider using other investigations of the state of the sta					oice Wholesale	Personal
FirstRate Saver	800	No minimum	1	<u></u> %		%
FirstRate Saver Non-Auto-rebalancing	805	No minimum	1	<u></u> %		%
FirstRate Term Deposits – Refer to page A15 fo	r the options av	ailable				
Enhanced cash						
CFS Enhanced Cash	614	No minimum	1	%		%
First Sentier Strategic Cash	011	No minimum	1	%		%

	Ontion	Minimum	Diek		Pension	payment
Option name	Option code	suggested timeframe	Risk band	Investment	Order OR	%
Short duration fixed interest						
Daintree Core Income <sup>6</sup>	047	At least 3 years	4	%		9
Franklin Australian Absolute Return Bond	368	At least 3 years	4	<u></u> %		9
Janus Henderson Diversified Credit <sup>6</sup>	078	At least 3 years	4	%		9
Kapstream Absolute Return Income	302	At least 3 years	4	%		9
Macquarie Income Opportunities	252	At least 3 years	4	%		9
Mutual Income	612	At least 3 years	4	%		9
Perpetual Diversified Income	103	At least 3 years	4	%		9
PM Capital Enhanced Yield <sup>1</sup>	091	At least 3 years	4	%		9
Schroder Absolute Return Income	079	At least 3 years	4	%		9
Yarra Enhanced Income	624	At least 3 years	4	%		9
Diversified fixed interest						
Affirmative Global Impact Bond	337	At least 3 years	5	%		9
Bentham Global Income	334	At least 3 years	5	%		9
Brandywine Global Income Optimiser <sup>1</sup>	313	At least 3 years	5	%		9
Colchester Global Government Bond	362	At least 3 years	5	%		9,
Macquarie Dynamic Bond <sup>6</sup>	002	At least 3 years	5	%		9
PIMCO Diversified Fixed Interest	369	At least 3 years	5	%		9
PIMCO Global Bond	276	At least 3 years	5	%		9
T. Rowe Price Dynamic Global Bond	394	At least 3 years	5	%		9
UBS Diversified Fixed Income	254	At least 3 years	5	%		9
Australian fixed interest						
Janus Henderson Tactical Income	606	At least 3 years	4	<u></u> %		9
Macquarie Australian Fixed Interest <sup>6</sup>	084	At least 3 years	4	%		9
Pendal Sustainable Australian Fixed Interest	129	At least 3 years	4	%		9
PIMCO Australian Bond	003	At least 3 years	4	%		9
Western Asset Australian Bond	385	At least 3 years	4	%		9
Alternatives <sup>5</sup>		Suggest	ed to b	e no more tha	n 20% of y	
Aspect Absolute Return <sup>1</sup>	333	At least 5 years	5	%		9
Aspect Diversified Futures <sup>1</sup>	261	At least 5 years	5	%		9

	Ontion	Minimum	Diek		Pension	payment
Option name	Option code	suggested timeframe	Risk band	Investment	Order OR	%
Lower volatility share						
AB Managed Volatility Equities	083	At least 7 years	6	<u></u> %		g
Acadian Global Managed Volatility Equity	277	At least 7 years	6	%		Ç
Merlon Australian Share Income	234	At least 7 years	6	%		Ç
State Street Australian Equity	027	At least 7 years	6	%		Ç
Australian share						
Acadian Australian Equity	096	At least 7 years	7	<u></u> %		Ç
Airlie Australian Share	037	At least 7 years	7	%		,
Alphinity Sustainable Share	324	At least 7 years	7	%		Ç
Antares Ex-20 Australian Equities	626	At least 7 years	7	%		Ç
Ausbil Active Sustainable Equity	025	At least 7 years	7	%		Ç
Ausbil Australian Active Equity	036	At least 7 years	7	%		Ç
Bennelong Ex-20 Australian Equities	314	At least 7 years	7	%		Ç
DNR Capital Australian Equities High Conviction	393	At least 7 years	7	%		Ç
DNR Capital Australian Equity Income	068	At least 7 years	7	%		Ç
Fidelity Australian Equities	050	At least 7 years	7	%		Ç
First Sentier Concentrated Australian Share	088	At least 7 years	7	%		Ç
First Sentier Imputation	024	At least 7 years	7	%		Ç
Infinity Core Australian Equity	618	At least 7 years	7	%		Ç
Investors Mutual Australian Share	074	At least 7 years	7	%		Ç
Lazard Select Australian Equity	069	At least 7 years	7	%		Ç
Martin Currie Australia Equity Income	232	At least 7 years	7	%		Ç
Pendal Australian Share	038	At least 7 years	7	%		Ç
Pendal Sustainable Australian Share	073	At least 7 years	7	%		g
Perennial Value Australian Share	075	At least 7 years	7	%		g
Perpetual Australian Share	111	At least 7 years	7	%		g
Perpetual Industrial Share	026	At least 7 years	7			
Realindex Australian Share Value	241	At least 7 years	7	<u>%</u>		9
Schroder Australian Equity	039	At least 7 years	7	%		9
Solaris Core Australian Equity	072	At least 7 years	7			
WaveStone Australian Share	092	At least 7 years	7	<u>%</u>		

Retirement Pension options (for Pre-Retirement (TTR) investment options – refer to 'Pre-Retirement Pension options' section)

	Option	Minimum suggested	Risk		Pension payme	nt
Option name	code	timeframe	band	Investment	Order OR %	
Australian share – small companies <sup>5</sup>			ed to b	e no more than	30% of your po	rtfolio
Ausbil Australian Emerging Leaders	211	At least 7 years	7	<u></u> %		9
Celeste Australian Small Companies	049	At least 7 years	7	%		9
Eiger Australian Small Companies	374	At least 7 years	7	%		9
First Sentier Australian Small Companies	089	At least 7 years	7	%		9
Investors Mutual Future Leaders	081	At least 7 years	7	<u></u> %		9
Infinity SMID Australian Equity	619	At least 7 years	7	%		9
Longwave Australian Small Companies <sup>6</sup>	080	At least 7 years	7	%		9
OC Premium Small Companies	318	At least 7 years	7	%		9
Realindex Australian Small Companies Value	242	At least 7 years	7	%		9
Global share						
Acadian Sustainable Global Equity	048	At least 7 years	7	<u></u> %		9
Antipodes Global <sup>1</sup>	259	At least 7 years	7	%		9
Baillie Gifford Sustainable Growth	365	At least 7 years	7	%		9
Baillie Gifford Long Term Global Growth	270	At least 7 years	7	%		9
Barrow Hanley Concentrated Global Share	043	At least 7 years	7	%		9
Barrow Hanley Global Share	064	At least 7 years	7	%		9
Epoch Global Equity Shareholder Yield	238	At least 7 years	7	%		9
GQG Partners Global Equity	388	At least 7 years	7	%		9
GQG Partners Global Equity – Hedged	627	At least 7 years	7	%		9
Hyperion Global Growth Companies	378	At least 7 years	7	%		9
Intermede Global Equities	390	At least 7 years	7	%		9
ronbark Royal London Concentrated Global Share	076	At least 7 years	7	%		9
ronbark Royal London Core Global Share	628	At least 7 years	7	%		9
Magellan Global Share	267	At least 7 years	7	%		9
Magellan Global Share – Hedged	326	At least 7 years	7	%		9
MFS Global Equity	063	At least 7 years	7	<u></u> %		9
Nanuk New World	384	At least 7 years	7	%		9
Pendal Global Select	257	At least 7 years	7	%		9
Realindex Global Share Value	243	At least 7 years	7	%		9
Realindex Global Share Value – Hedged	244	At least 7 years	7	%		9

Refer to page A15 for footnotes 1-6.

	Option	Minimum suggested	Risk		Pension payme	ent
Option name	code	timeframe	band	Investment	Order OR %	,
Stewart Investors Worldwide Leaders Sustainability	029	At least 7 years	7	<u></u> %		<u>%</u>
Stewart Investors Worldwide Sustainability	197	At least 7 years	7	%		<u>%</u>
Talaria Global Equity	376	At least 7 years	7	%		%
T. Rowe Price Global Equity	042	At least 7 years	7	%		%
T. Rowe Price Global Equity – Hedged	377	At least 7 years	7	%		%
Global share – emerging markets <sup>5</sup>		Suggest	ed to b	e no more tha	n 30% of your po	rtfolio
Fidelity Asia	379	At least 7 years	7	%		%
Pendal Global Emerging Market Opportunities	336	At least 7 years	7	%		<u>%</u>
Platinum Asia <sup>1</sup>	258	At least 7 years	7	%		%
Realindex Emerging Markets Value	263	At least 7 years	7	%		%
Stewart Investors Global Emerging Markets Leaders Sustainability	260	At least 7 years	7	%		%
Specialist share <sup>5</sup>		Suggest	ed to b	e no more tha	n 30% of your po	rtfolio
Acadian Australian Equity Long Short	097	At least 7 years	7	%		<u>%</u>
Acadian Global Equity Long Short	203	At least 7 years	7	%		%
Bell Global Emerging Companies	375	At least 7 years	7	%		%
CFS Global Health & Biotechnology	060	At least 7 years	7	%		%
CFS Global Small Companies	077	At least 7 years	7	<u></u> %		%
CFS Global Technology & Communications	058	At least 7 years	7	<u></u> %		%
Janus Henderson Global Natural Resources	040	At least 7 years	7	%		%
L1 Capital Catalyst	630	At least 7 years	7	%		%
Perpetual Share-Plus Long-Short <sup>1</sup>	613	At least 7 years	7	%		%
Platinum International <sup>1</sup>	070	At least 7 years	7	%		%
PM Capital Global Companies <sup>1</sup>	100	At least 7 years	7	%		%
Sage Capital Equity Plus <sup>1</sup>	387	At least 7 years	7	%		%
Australian property and infrastructure securities <sup>5</sup>		Suggest	ed to b	e no more tha	n 50% of your po	rtfolio
First Sentier Property Securities	065	At least 7 years	7	%		<u>%</u>
Ironbark Property Securities	044	At least 7 years	7	%		%
Martin Currie Real Income	235	At least 7 years	7	%		%
Pendal Property Investment	066	At least 7 years	7	%		%
Global property and infrastructure securities <sup>5</sup>		Suggest	ed to b	e no more tha	n 50% of your po	rtfolio
First Sentier Global Listed Infrastructure	226	At least 7 years	7	%		%
First Sentier Global Property Securities	093	At least 7 years	7	%		%

	Option	Minimum suggested	Risk		Pension	n payment
Option name	code	timeframe	band	Investment	Order OR	%
Macquarie Global Listed Real Estate	271	At least 7 years	7	%		%
Magellan Infrastructure	325	At least 7 years	7	<u></u> %		<u></u> %
Quay Global Real Estate – Unhedged	386	At least 7 years	7	%		%
Resolution Capital Global Property Securities	372	At least 7 years	7	%		%
Geared <sup>5</sup>		Suggest	ed to b	e no more tha	n 30% of y	our portfolio
Acadian Geared Australian Equity	082	At least 7 years	7	<u></u> %		<u></u> %
Acadian Geared Sustainable Global Equity	207	At least 7 years	7	%		%
CFS Geared Share	045	At least 7 years	7	%		%
Term deposits						
FirstRate Term Deposit – 3 month	810	No minimum	1	%		<b>%</b>
FirstRate Term Deposit – 6 month	811	No minimum	1	%		%
FirstRate Term Deposit – 9 month	812	No minimum	1	%		%
FirstRate Term Deposit – 12 month	813	No minimum	1	%		%
FirstRate Term Deposit – 2 Year Monthly	400	No minimum	1	%		<u></u> %
FirstRate Term Deposit – 2 Year Annual	403	No minimum	1	%		%
FirstRate Term Deposit – 2 Year Compound	405	No minimum	1	%		%
FirstRate Term Deposit – 3 Year Monthly	406	No minimum	1	%		%
FirstRate Term Deposit – 3 Year Annual	409	No minimum	1	%		%
FirstRate Term Deposit – 3 Year Compound	411	No minimum	1	%		%
FirstRate Term Deposit – 5 Year Monthly	418	No minimum	1	%		%
FirstRate Term Deposit – 5 Year Annual	421	No minimum	1	%		%
FirstRate Term Deposit – 5 Year Compound	423	No minimum	1	%		%
TOTAL				100%		100%

<sup>1</sup> This option has been identified as a 'complex' option. Accordingly, for this option, we have provided further disclosure and reporting prescribed by ASIC, as outlined in the PDS for the product you wish to invest in or are otherwise considering. This information is provided in the Reference Guide – Complex Funds, available at cfs.com.au/complex or by calling 13 13 36

<sup>2</sup> The trustee suggests that no more than 20% of your portfolio is invested in these investment options. See the Investment Options Menu for more information on diversifying your portfolio.

<sup>3</sup> The trustee suggests that no more than 30% of your portfolio is invested in these investment options. See the Investment Options Menu for more information on diversifying your portfolio.

<sup>4</sup> The trustee suggests that no more than 50% of your portfolio is invested in these investment options. See the Investment Options Menu for more information on diversifying your portfolio.

<sup>5</sup> The trustee suggests that your portfolio holds no more of its value in these investment categories than the maximum limit shown. See the Investment Options Menu for more information on diversifying your portfolio.

<sup>6</sup> This option is undergoing a change in investment manager, please refer to the Supplementary PDS dated 15 June 2024 for further details

	Option	Minimum suggested	Risk		Pension	payment
Option name  CFS MULTI-MANAGER OPTIONS	code	timeframe	band	Investment	Order OR	%
CFS TTR Defensive	901	At least 3 years	3	%		
CFS TTR Conservative		At least 3 years	4			
				<u>%</u>		
CFS TTR Diversified		At least 5 years	5	<u></u> %		
CFS TTR Moderate		At least 5 years	5	<u></u> %		9
CFS TTR Balanced	905	At least 5 years	6	<u></u> %		9
CFS TTR Growth	906	At least 5 years	6	<u></u> %		g
CFS TTR High Growth	907	At least 7 years	6	%		9
CFS TTR Fixed Interest	908	At least 3 years	5	%		9
CFS TTR Alternatives <sup>1, 2</sup>	909	At least 5 years	5	<u></u> %		ç
CFS TTR Australian Share	910	At least 7 years	7	%		ç
CFS TTR Australian Small Companies <sup>3</sup>	911	At least 7 years	7	%		g
CFS TTR Global Share	912	At least 7 years	7	%		9
CFS TTR Emerging Markets <sup>3</sup>	913	At least 7 years	7	%		9
CFS TTR Property Securities <sup>4</sup>	914	At least 7 years	7	<u>%</u>		9
CFS TTR Global Infrastructure Securities <sup>4</sup>	880	At least 7 years	7	<u></u> %		9
CFS Lifestage						,
CFS TTR Lifestage 1955–59	992	At least 5 years	5	<u></u> %		Ç
CFS TTR Lifestage 1960–64	993	At least 7 years	6	%		9
CFS Sustainability						
CFS TTR Thrive+ Sustainable Growth	967	At least 5 years	6	%		ç
CFS Enhanced Index Series						
CFS TTR Enhanced Index Conservative	915	At least 3 years	4	<u></u> %		Ç
CFS TTR Enhanced Index Diversified	916	At least 5 years	5	<u></u> %		g
CFS TTR Enhanced Index Moderate	917	At least 5 years	5	<u></u> %		Ç
CFS TTR Enhanced Index Balanced	918	At least 5 years	6	%		ç
CFS TTR Enhanced Index Growth	919	At least 5 years	6	%		9
CFS TTR Enhanced Index High Growth	920	At least 7 years	6	<u></u> %		9
CFS Index Series				70		,
CFS TTR Index Conservative	862	At least 3 years	4	%		9
CFS TTR Index Diversified	863	At least 5 years	5			9
CFS TTR Index Moderate	869	At least 5 years	5			
Refer to page A21 for footnotes 1–6.						7

**Pre-Retirement Pension options** 

Ontion name	Option		Risk	Invoctment		payment %
Option name  CFS TTR Index Balanced	code 861	At least 5 years	band 6	Investment %	Order OR	%
CFS TTR Index Growth		At least 5 years	6			
CFS TTR Index High Growth		At least 7 years	 6	%		9
				<u></u> %		9
CFS TTR Index Australian Bond		At least 3 years	4	<u></u> %		9
CFS TTR Index Global Bond	865	At least 3 years	5	<u></u> %		9
CFS TTR Index Australian Share	939	At least 7 years	7	%		9
CFS TTR Index Global Share	948	At least 7 years	7	%		9
CFS TTR Index Global Share – Hedged	949	At least 7 years	7	%		9
CFS TTR Index Property Securities <sup>4</sup>	961	At least 7 years	7	%		9
CFS TTR Index Global Property Securities <sup>4</sup>	867	At least 7 years	7	%		9
CFS TTR Index Global Listed Infrastructure Securities <sup>4</sup>	866	At least 7 years	7	%		9
OTHER MULTI-SECTOR OPTIONS						
Alternative income						
Acadian TTR Defensive Income	929	At least 3 years	4	%		9
Pendal TTR Monthly Income Plus	930	At least 5 years	5	%		9
Conservative						
AZ Sestante TTR Conservative	857	At least 3 years	4	%		9
Context Capital TTR Short Term	887	At least 3 years	4	%		9
First Sentier TTR Conservative	874	At least 3 years	4	%		9
Perpetual TTR Conservative Growth	844	At least 3 years	4	%		9
Moderate						
AZ Sestante TTR Diversified	921	At least 5 years	5	%		9
Context Capital TTR Medium Term	890	At least 5 years	5	%		9
Evidentia TTR Medium Term	975	At least 5 years	 5	%		9
First Sentier TTR Balanced		At least 5 years	 5	%		
Perpetual TTR Diversified Growth		At least 5 years	 5			9
Growth	040	At least 5 years	<u> </u>	<u></u> %		9
First Sentier TTR Diversified	875	At least 5 years	6	%		9
Perpetual TTR Balanced Growth	843	At least 5 years	6	%		9
Diversified real return <sup>5</sup>		-		e no more that	n 70% of vo	
Drummond TTR Dynamic Plus <sup>1</sup>	983	At least 5 years	6	%		9
			6			
Perpetual TTR Diversified Real Return	899	At least 5 years	о	<u></u> %		9

Refer to page A21 for footnotes 1-6.

	Minimum Option suggested		Diek		Pension payment	
Option name	code	suggested timeframe	Risk band	Investment	Order OR	%
Schroder TTR Real Return	922	At least 5 years	6	%		%
High growth						
AZ Sestante TTR Growth	858	At least 7 years	6	%		<u></u> %
Context Capital TTR Long Term	891	At least 7 years	6	%		<u></u> %
Evidentia TTR Long Term	976	At least 7 years	6	%		
SINGLE MANAGER SINGLE-SECTOR						
Cash and deposits						
FirstRate TTR Saver	924	No minimum	1	%		%
FirstRate TTR Saver Non-Auto-rebalancing	999	No minimum	1	%		<u></u> %
Enhanced cash						
First Sentier TTR Strategic Cash	923	No minimum	1	%		<b>%</b>
Short duration fixed interest						
Franklin TTR Australian Absolute Return Bond	897	At least 3 years	4	%		<u></u> %
Janus Henderson TTR Diversified Credit <sup>6</sup>	877	At least 3 years	4	%		%
Kapstream TTR Absolute Return Income	925	At least 3 years	4	%		%
Macquarie TTR Income Opportunities	926	At least 3 years	4	%		%
Mutual TTR Income	980	At least 3 years	4	%		%
Perpetual TTR Diversified Income	927	At least 3 years	4	%		%
PM Capital TTR Enhanced Yield <sup>1</sup>	928	At least 3 years	4	%		%
Schroder TTR Absolute Return Income	932	At least 3 years	4	%		%
Yarra TTR Enhanced Income	982	At least 3 years	4	%		%
Diversified fixed interest						
Bentham TTR Global Income	886	At least 3 years	5	%		<u></u> %
Brandywine TTR Global Income Optimiser <sup>1</sup>	884	At least 3 years	5	%		%
Colchester TTR Global Government Bond	898	At least 3 years	5	%		%
Macquarie TTR Dynamic Bond <sup>6</sup>	876	At least 3 years	5	%		%
PIMCO TTR Diversified Fixed Interest	896	At least 3 years	5	%		%
PIMCO TTR Global Bond	931	At least 3 years	5	%		<u></u> %
T. Rowe Price TTR Dynamic Global Bond	978	At least 3 years	5	%		<u></u> %
UBS TTR Diversified Fixed Income	933	At least 3 years	5	%		%

	Option	Minimum suggested	Risk		Pension	payment
Option name	code	timeframe	band	Investment	Order OR	%
Australian fixed interest			_			
Janus Henderson TTR Tactical Income	988	At least 3 years	4	<u></u> %		9
Macquarie TTR Australian Fixed Interest <sup>6</sup>	870	At least 3 years	4	<u></u> %		9
Pendal TTR Sustainable Australian Fixed Interest	900	At least 3 years	4	%		9
PIMCO TTR Australian Bond	934	At least 3 years	4	%		9
Western Asset TTR Australian Bond	969	At least 3 years	4	%		9
Alternatives <sup>5</sup>		Suggest	ed to b	e no more tha	n 20% of yo	ur portfolio
Aspect TTR Diversified Futures <sup>1</sup>	935	At least 5 years	5	<u></u> %		9
Lower volatility share						
Acadian TTR Global Managed Volatility Equity	854	At least 7 years	6	<u></u> %		9
Merlon TTR Australian Share Income	937	At least 7 years	6	%		9
State Street TTR Australian Equity	848	At least 7 years	6	%		9
Australian share						
Alphinity TTR Sustainable Share	855	At least 7 years	7	%		9
Antares TTR Ex-20 Australian Equities	984	At least 7 years	7	%		9
Ausbil TTR Australian Active Equity	856	At least 7 years	7	%		9
Bennelong TTR Ex-20 Australian Equities	938	At least 7 years	7	%		9
DNR Capital TTR Australian Equities High Conviction	977	At least 7 years	7	%		9
Fidelity TTR Australian Equities	940	At least 7 years	7	%		9
First Sentier TTR Concentrated Australian Share	873	At least 7 years	7	<u></u> %		9
First Sentier TTR Imputation	879	At least 7 years	7	%		9
Infinity TTR Core Australian Equity	1100	At least 7 years	7	%		9
Investors Mutual TTR Australian Share	941	At least 7 years	7	%		9
Lazard TTR Select Australian Equity	943	At least 7 years	7	%		9
Martin Currie TTR Australia Equity Income	936	At least 7 years	7	%		9
Pendal TTR Australian Share	881	At least 7 years	7	%		9
Perennial Value TTR Australian Share	883	At least 7 years	7	%		9
Perpetual TTR Australian Share	842	At least 7 years	7	%		9
Perpetual TTR Industrial Share	846	At least 7 years	7	%		9
Realindex TTR Australian Share Value	944	At least 7 years	7	%		9
Schroder TTR Australian Equity	945	At least 7 years	7	%		9

	Option	Minimum	Risk		Pension	payment
Option name	code	suggested timeframe	band	Investment	Order OR	%
WaveStone TTR Australian Share	942	At least 7 years	5 7	%		%
Australian share – small companies <sup>5</sup>		Sugges	ted to b	e no more thai	1 30% of you	ır portfolio
Ausbil TTR Australian Emerging Leaders	946	At least 7 years	5 7	<u></u> %		%
First Sentier TTR Australian Small Companies	871	At least 7 years	5 7	%		%
Infinity TTR SMID Australian Equity	1101	At least 7 years	s 7	<u></u> %		%
OC TTR Premium Small Companies	947	At least 7 years	s 7	%		%
Global share						
Baillie Gifford TTR Long Term Global Growth	859	At least 7 years	5 7	%		%
Barrow Hanley TTR Global Share	987	At least 7 years	5 7	<u></u> %		%
Epoch TTR Global Equity Shareholder Yield	950	At least 7 years	5 7	<u></u> %		%
GQG Partners TTR Global Equity	972	At least 7 years	s 7	<u></u> %		%
GQG Partners TTR Global Equity – Hedged	985	At least 7 years	s 7	%		%
Intermede TTR Global Equities	974	At least 7 years	s 7	%		%
Ironbark Royal London TTR Concentrated Global Share	885	At least 7 years	s 7	%		%
Ironbark Royal London TTR Core Global Share	989	At least 7 years	5 7	%		%
Magellan TTR Global Share	951	At least 7 years	s 7	%		%
Magellan TTR Global Share – Hedged	952	At least 7 years	s 7	%		%
MFS TTR Global Equity	953	At least 7 years	s 7	<u></u> %		%
Nanuk TTR New World	968	At least 7 years	s 7	<u></u> %		%
Pendal TTR Global Select	979	At least 7 years	s 7	<u></u> %		%
Realindex TTR Global Share Value	955	At least 7 years	s 7	<u></u> %		%
Realindex TTR Global Share Value – Hedged	847	At least 7 years	s 7	<u></u> %		%
Stewart Investors TTR Worldwide Sustainability	966	At least 7 years	s 7	<u></u> %		%
Talaria TTR Global Equity	889	At least 7 years	s 7	%		%
T. Rowe Price TTR Global Equity	956	At least 7 years	s 7	%		%
T. Rowe Price TTR Global Equity – Hedged	888	At least 7 years	s 7	%		%
Global share – emerging markets <sup>5</sup>		Sugges	ted to b	e no more thai	า 30% of you	ır portfolio
Pendal TTR Global Emerging Market Opportunities	882	At least 7 years	5 7	%		%
Platinum TTR Asia <sup>1</sup>	957	At least 7 years	s 7	%		%

·	2 11	Minimum			Pension	payment
Option name	Option code	suggested timeframe	Risk band	Investment	Order OR	%
Specialist share <sup>5</sup>		Suggest	ed to b	e no more tha	n 30% of yo	ur portfolio
Bell TTR Global Emerging Companies	986	At least 7 years	7	<u></u> %		%
L1 Capital TTR Catalyst	991	At least 7 years	7	%		%
Perpetual TTR Share-Plus Long-Short <sup>1</sup>	981	At least 7 years	7	%		%
Platinum TTR International <sup>1</sup>	954	At least 7 years	7	%		%
Sage Capital TTR Equity Plus <sup>1</sup>	971	At least 7 years	7	%		%
Australian property and infrastructure securities <sup>5</sup> Suggested to be no more than 50% of your portfolio						
Pendal TTR Property Investment	960	At least 7 years	7	%		%
Global property and infrastructure securities <sup>5</sup>		Suggest	ed to b	e no more tha	n 50% of yo	ur portfolio
First Sentier TTR Global Listed Infrastructure	963	At least 7 years	7	%		%
First Sentier TTR Global Property Securities	878	At least 7 years	7	%		<u></u> %
Macquarie TTR Global Listed Real Estate	962	At least 7 years	7	%		%
Magellan TTR Infrastructure	964	At least 7 years	7	%		%
Quay TTR Global Real Estate – Unhedged	970	At least 7 years	7	%		%
Resolution Capital TTR Global Property Securities	893	At least 7 years	7	%		%
Geared <sup>5</sup>		Suggest	ed to b	e no more tha	n 30% of yo	ur portfolio
CFS TTR Geared Share	965	At least 7 years	7	%		%
TOTAL				100%		100%

<sup>1</sup> This option has been identified as a 'complex' option. Accordingly, for this option, we have provided further disclosure and reporting prescribed by ASIC, as outlined in the PDS for the product you wish to invest in or are otherwise considering. This information is provided in the Reference Guide – Complex Funds, available at cfs.com.au/complex or by calling 13 13 36.

<sup>2</sup> The trustee suggests that no more than 20% of your portfolio is invested in these investment options. See the Investment Options Menu for more information on diversifying your portfolio.

<sup>3</sup> The trustee suggests that no more than 30% of your portfolio is invested in these investment options. See the Investment Options Menu for more information on diversifying your portfolio.

 <sup>4</sup> The trustee suggests that no more than 50% of your portfolio is invested in these investment options. See the Investment Options Menu for more information on diversifying your portfolio.
 5 The trustee suggests that your portfolio holds no more of its value in these investment categories than the maximum limit shown. See the Investment Options Menu for

more information on diversifying your portfolio.

6 This option is undergoing a change in investment manager, please refer to the Supplementary PDS dated 15 June 2024 for further details.

### PART C - SUPERFIRST TRANSFER FACILITY DETAILS (IF APPLICABLE)

Note: You will need to complete this section if you are consolidating your super investments before commencing your pension.

### FirstChoice Wholesale Personal Super - First Sentier Strategic Cash option

Units in the First Sentier Strategic Cash option of FirstChoice Wholesale Personal Super will only be issued on receipt of this application form, issued together with the PDS dated 18 November 2023 and the Supplementary PDSs dated 16 March 2024 and 15 June 2024. Refer to the Application form checklist for instructions on how to complete this form. Please phone Investor Services on 13 13 36 with any enquiries.

6 PAYMENT DETA	MILS
How will this invest	ment be made? NOTE: Cash is not accepted. We can only accept funds in Australian dollars.
Rollover	Complete the 'Consolidate my super' form and section 8 of this form
Direct debit	Complete your bank account details in <b>section 10</b> if this account is held in the name on this application. If you wish to nominate a bank account that is held in different name(s), you will have to complete a separate Direct Debit Request, available from our forms library. Please ensure cleared funds are available.
	can direct debited (dd/mm/yyyy) can direct debit when your application is processed)
7 ESTABLISHMEN	NT OF FIRSTCHOICE WHOLESALE PENSION
Select either of the	following:
and processe all superannu	stChoice Wholesale Pension after all superannuation monies (as shown in <b>section 8</b> ) have been received ed. <b>Note:</b> If you hold a current FirstChoice Wholesale Pension account, this will not be closed until uation monies are received.
OR A specific dat	te to open your pension account (dd/mm/yyyy)
Note: The sp	te to open your pension account(dd/mm/yyyy) ecified date must be within 90 days of when your initial superannuation monies are received. This is the date account will open and not the date your first pension payment will be made.
	nate a specific date and you have returned a completed application form for FirstChoice Wholesale Pension, we will be your FirstChoice Wholesale Pension the day after your investment is complete and we have confirmed your e not changed.

### IMPORTANT NOTE REGARDING EXISTING FIRSTCHOICE ACCOUNTS

Existing FirstChoice accounts can be transferred directly into a FirstChoice Wholesale Pension without using the SuperFirst Transfer Facility. Complete this section if you are consolidating external super accounts before commencing a pension. Note: If you decide to consolidate existing FirstChoice accounts using the SuperFirst Transfer Facility then buy/sell spreads will apply.

8 CONTRIBUTION/ROLLOVER DETAILS	
Indicate below the amount of your contribution and/or rollover.	
	Investment or contribution amount
(a) Personal contribution	\$
Cross (X) this box if you will be claiming a tax deduction	
intent to claim or vary a deduction for personal super contributions' form to cfs.com.au/forms, and receive acknowledgment from us, before commenci any tax deduction. If you are aged 67 to 74 at the time of the contribution, exemption to be eligible to claim a tax deduction for a personal contribution	ous, which is available from our forms library at ng a pension, otherwise you may not be eligible for you must also meet the ATO's work test or work test
(b) Employer contribution	\$
(c) Salary sacrifice	\$
(d) Spouse contribution	\$
(e) Rollover	\$
If (e) is selected, provide the following information and ensure that your previ your funds. If you would like us to initiate this rollover on your behalf, comple	te the 'Consolidate my super' form.
Name of previous institution	Approximate amount
	\$
	\$
	\$
	\$
	\$
	\$
	\$
	\$
	\$
	\$
	\$
(f) CGT contribution	\$
Please provide a 'Capital gains tax cap election' form at the time you make the	ne contribution (available from the ATO).
(g) Personal injury payment	\$
Please provide a 'Contribution for personal injury election' form at the time yo	u make the contribution (available from the ATO).
(h) Downsizer contribution	\$
You must have reached age 55 to make a downsizer contribution. Please provious the time you make the contribution (available from the ATO).	vide a 'Downsizer contribution into superannuation'
(i) Re-contribution of COVID-19 early release superannuation amounts	\$
Please provide a 'Notice of re-contribution of COVID-19 early release amounts (available from the ATO).	' form at the time you make the contribution
TOTAL INVESTMENT	\$

### PART D - YOUR PAYMENT DETAILS

9 PENSION PAYMENT DETAILS	
How much would you like to receive per payment? If you make no further details). <b>Note:</b> If you commence a pension part way throug payment amount for the number of days remaining in the financial payment based on your account open date.	th the financial year, we will pro rata the minimum and maximum
Minimum level	
Maximum level (only applies to pre-retirement pensions)	
Specific amount (enter the gross amount per pension payme	nt)
\$ gross amount	
(This does not apply to	set percentage between 1% and 15%. minimum and maximum pensions, if chosen.)
How often would you like to receive your pension payments? If you	u make no selection, we pay your pension monthly.
Fortnightly	
Monthly	
Quarterly	
Half-yearly Month	
Yearly Note: Your yearly paym	nent will be paid on or around the 25th of your chosen month.
If you invest between 1 June and 30 June in any given year, by cro	ssing (X) this box you can defer your payments until
next financial year.  Please indicate above your preferred payment option for the follow	ving financial year
10 BANK ACCOUNT DETAILS	indicial year.
By providing your bank account details, you authorise Colonial Fir AFSL 232468 (CFSIL) to use these details for all future transaction	
PENSION PAYMENT ACCOUNT DETAILS	DIRECT DEBIT ACCOUNT DETAILS
Provide your account details in this section. This nominated account will be credited with your pension payments.  Note: a valid bank account is required to open a pension	Only complete your account details in this section if you would like your initial investment debited from a different bank account.
account.	This account must be in either your name or a joint account.
Name of Australian financial institution	Name of Australian financial institution
Branch name	Branch name
Dianon name	Dianoi name
Branch number (BSB) Account number  Name of account holder	Branch number (BSB) Account number  Name of account holder

### PART E – OTHER INFORMATION

11 BENEFICIARY DETAILS				
Complete this section only if you wish a beneficiary and/or your	estate to rece	eive benefits if yo	u die.	
What type of beneficiary do you wish to nominate. Cross (X) one:				
	ing Dooth Do	nofit Nomination'	form) Do not	acusulata thia acation
Non-lapsing death benefit nomination (complete the 'Non-laps OR	ing Death be	nent Nomination	ionn). <b>Do not</b>	complete this section.
Reversionary beneficiary (pension to continue to be paid after	your death).	Complete your re	versionary ben	eficiary details below.
Reversionary beneficiary details				
Title	Postal add	ress		
Mr Mrs Miss Ms Other	Unit number	Street number		PO Box
Given name(s)	Street name			
	Suburb			
Surname	State	Postcod	ρ.	]
			<u> </u>	
Date of birth Gender	Country L Email			
(dd/mm/yyyy) Male Female				
Relationship to investor <sup>1</sup>				
Work phone number Home phone number	Mobile phor	ne number		
12 PORTFOLIO REBATE				
Select <b>ONE</b> investment option to which any portfolio rebate that n credited. If no option or more than one option or an invalid option	•			
this rebate to the more conservative option, as outlined in the Ap			Optio	n code
13 AUTO-REBALANCING FACILITY				
Cross (X) the boxes below to indicate if you want your investment	selection ab	ove to be applied	to auto-rebala	ance your account
(excluding the FirstRate Saver Non-Auto-rebalancing options and I the Reference Guide – FirstChoice Wholesale Personal Super and	FirstRate Tern			-
Establish auto-rebalancing facility				
Please select the frequency for your account. If you don't ma		Annualle		out a ob .
frequency selection, we will rebalance your portfolio annually	<b>/.</b>	Annually	/ L Qua	arterly
14 ONLINE SERVICES				
Please note that you will be automatically granted access to ma				
provided under the terms and conditions provided in the Referen	ce Guide – Fi	rstChoice Wholes	sale Personal	Super and Pension.
Cross (X) the box if you do not wish to have online access to your	investment.			

<sup>1</sup> To be a valid reversionary beneficiary nomination, the person must (at the time of your death) be eligible under super law to receive your death benefit as an income stream. Eligible beneficiaries include a spouse, financial dependant, interdependent relation and some children. See the Reference Guide – FirstChoice Wholesale Personal Super and Pension for further information.

15 ADVISER SERVICE FEE
Would you like to nominate an adviser service fee?  Yes No
To add an adviser service fee to your account, please fill out a standalone adviser service fee consent form.
ADVISER TRANSACTION AUTHORITY
I authorise the named adviser, and any person authorised by that adviser (authorised delegate) named in section 16 of this application form to act on my behalf on matters relating to my account/s, unless I inform AIL otherwise, either by ticking the box below or by advising AIL in writing. I have read and understood the important warning regarding my financial adviser including sections under Adviser Transaction Authority, and Role of your financial adviser in the PDS. I confirm and agree to the release of AIL from liability in relation to actions by my financial adviser as described in the PDS.
Tick this box only if you do NOT wish for your nominated financial adviser to have transaction authority for this account.
I do NOT wish for Adviser Transaction Authority to be applied to this account.  OR
Apply Adviser Transaction Authority to the following accounts only (if for this account now being applied for, write 'this account')

### **16** DECLARATION AND SIGNATURE

Avanteos Investments Limited ABN 20 096 259 979, AFSL 245531 (AIL, 'the Trustee') is the trustee of the Colonial First State FirstChoice Superannuation Trust ABN 26 458 298 557 and issuer of the FirstChoice range of super and pension products. Colonial First State Investments Limited ABN 98 002 348 352 AFSL 232468 (CFSIL) administers direct debit arrangements for AIL. Colonial First State (CFS) is Superannuation and Investments HoldCo Pty Limited ABN 64 644 660 882 and its subsidiaries which include AIL and CFSIL.

### Things you should know

If you are under age 60, complete the 'Tax File Number declaration' form.

#### About your application

You acknowledge that if your application to become a member is accepted, your membership will be subject to the terms of the trust deed.

By applying for FirstChoice Wholesale Pension and the SuperFirst Transfer Facility (if applicable), you:

- confirm that you have received and read the FirstChoice Wholesale Personal Super and Pension Product Disclosure Statement and have been given access to all statements and information that are incorporated by reference (together referred to below as 'the PDS')
- · confirm you have accepted the offer in Australia
- confirm that you have received the PDS personally or electronically and it was included with or accompanied by this application form
- declare that your application is true and correct
- · declare that you have legal power to invest
- declare that, if you have selected that you are eligible for a pre-retirement pension, retirement benefit or a nonpreserved cash benefit, you are an Australian or New Zealand citizen, permanent resident in Australia or hold a 405 or 410 retirement visa and you are entitled to receive that pension or benefit
- declare that, if you have selected that you are eligible for a total and permanent disability benefit, terminal illness benefit or death benefit, that you are entitled to receive that benefit
- agree that if you have not chosen an investment option or an investment option you have chosen is suspended, restricted or unavailable, AIL may reject your investment or invest it in the First Sentier Strategic Cash option
- confirm that if you are intending to claim a personal tax deduction for your personal super contributions, you have already notified your super fund by submitting a 'Notice of intent to claim or vary a deduction for personal super contributions' form, and you have received an acknowledgement before applying for this pension
- confirm that by investing (and remaining invested) with AIL, you give your consent to the collection, use and disclosure of personal information as set out in the PDS and CFS's Privacy Policy available at cfs.com.au/privacy
- agree that by providing your tax file number, you consent to its use and disclosure as set out in the PDS
- understand that other than FirstRate products, which are deposit products of Commonwealth Bank of Australia (CBA), investments in FirstChoice Wholesale Pension and FirstChoice Wholesale Personal Super options are subject to investment and other risks, including possible delays in repayment and the loss of income and principal invested
- understand that the investment performance and the repayment of capital of AIL products is not guaranteed.

### About your financial adviser

- You confirm that any adviser service fee agreed with your adviser is:
  - in accordance with the terms of an arrangement you've entered into
  - only for financial advice and advice services provided to you
  - only for financial advice in relation to your investment in FirstChoice Wholesale Pension and/or through the SuperFirst Transfer Facility, and
  - in your belief, a reasonable amount for the financial advice provided.
- You understand and agree that AIL may decline a request to pay an adviser service fee in order to comply with its obligations under superannuation law, and that it may be an offence, including an illegal early release of super scheme, if the above confirmation is not true and correct.
- You agree that your adviser will receive the payments specified in this application form via the sale of units from your investment, and you consent to AIL deducting and paying the adviser service fee to your adviser as specified in section 15 of the application form through their dealer group.
- You understand that by nominating an adviser on your account, they will have the ability to update your personal details on your behalf.

### **Direct Debit Request Authorisation**

- You authorise and request Colonial First State Investments Limited (User ID 011802 & 619909) to arrange for funds to be debited from the bank account you nominated in this application form and in accordance with the Bulk Electronic Clearing System (BECS).
- You have read the 'Direct Debit Request Service Agreement' provided in the Application form checklist and agree with its terms and conditions.
- You request this arrangement to remain in force in accordance with details set out in section 10 of this application form and in compliance with the 'Direct Debit Request Service Agreement'.

### **Product suitability**

- If you are a retirement member, an account based pension may be suitable for you subject to your longevity risk (refer to the PDS for more information). That is the product does not necessarily pay an income stream for life or for your life expectancy.
- I declare that I understand that this product is subject to investment risk, meaning its value will fluctuate and the product is not guaranteed to last for the term of my natural life or my life expectancy.
- I understand that investments in a transition to retirement account can't be accessed as a lump sum where a condition of release has not been met.

### **16** DECLARATION AND SIGNATURE (CONTINUED)

Conditions for authorising an adviser to transact on your behalf

By signing this authority you acknowledge:

- Any adviser you nominate (as your adviser, from time to time) will be authorised under this authority, (even if this adviser transfers to a new dealer group (with the current dealer's release) without notice to you.
- If the dealer group's Australian Financial Services Licence is suspended or cancelled by ASIC, we have the discretion to switch off the adviser authority.
- We can refuse to accept an authority, permit a person to transact or carry out a transaction.
- We will process transactions under this authority until we receive signed notification, from you, amending or revoking this authority.
- This authority continues until the second business day after we receive written notice from you of cancellation of the authority.
- You agree to release, discharge and indemnify us from and against any liability, cost or loss that is incurred by us or you as a result of our acting on this authority except if we have acted fraudulently or have wilfully defaulted in our obligations to you.
- Use of AlL's online facilities is subject to specific terms and conditions (including e-Post declarations and FirstNet Adviser terms and conditions). These are available on each respective internet site. At our complete discretion, we can refuse access or suspend access to AlL's online facilities.
- We can cancel or vary these conditions by giving you not less than seven (7) days prior written notice.

You acknowledge and agree that:

 In the event that your account balance is transferred, but the trustee does not change (for example a Successor Fund Transfer/Intra-Fund Transfer) and you have provided your adviser with authority to transact this may transfer to the new account.

#### Note:

- As the adviser may delegate this authority, you should carefully consider the implications of giving this authority.
- We will not accept or be on notice of any restrictions on their authority and therefore all instructions provided by your adviser and/or their delegate under this authority will be taken to be authorised by you. Depending on your arrangements with your adviser, it is possible your adviser may provide an instruction to us without notice to you.
- All withdrawals can only be made to and from a bank account pre-nominated by you.

PLEASE NOTE THAT BY APPOINTING AN ADVISER TO TRANSACT ON YOUR BEHALF, YOU ARE GIVING THAT ADVISER, AND ANY PERSON ACTING ON BEHALF OF THE ADVISER, AUTHORITY TO TRANSACT AND MODIFY DETAILS ON YOUR ACCOUNT(S), UNTIL WE RECEIVE A VALID WRITTEN NOTIFICATION, SIGNED BY YOU, AMENDING OR REVOKING THIS AUTHORITY.

Acknowledgment of the risk and return characteristics for each se Please cross the box below to accept the declaration and proceed	•						
I understand and accept the stated minimum investment timeframe, and risk characteristics of my selected investment							
allocations, as displayed in the investment allocation table	· · · · · · · · · · · · · · · · · · ·						
For more information on the risk and return characteristics of each individual investment option, refer to the Investment Options Menu available from cfs.com.au.							
Original signature of member	Print name						
Date signed							
(dd/mm/yyyy)							

If this application is signed under an authority provided under a legally binding authority, such as a Power of Attorney or a Guardianship, the authority holder declares that he/she has not received notice of revocation of that power (a certified copy of the document should be submitted with this application unless we have already sighted it). The authority holder will also need to complete a 'Power of Attorney (POA) & Guardianship Order' form (to enable us to establish the identity of the authority holder) which can be obtained from our forms library at cfs.com.au/forms or by phoning Investor Services on 13 13 36.

Send the completed form to:

Colonial First State

Reply Paid 27, Sydney NSW 2001

or via the secure online system (e-Post) with FirstNet Investor and FirstNet Adviser

PART G – ADVISER DETAILS
ADVISER USE ONLY
Adviser name Dealer/Adviser stamp (if applicable)
Dealer/ Adviser stamp (if applicable)
Outliet de la contract De la Contrac
Contact phone number Dealer ID Adviser ID
<b>Mandatory:</b> I confirm that I have provided personal financial advice to my client, and that the advice is current in relation to this transaction. <b>Note:</b> If you select No, you must take reasonable steps to ensure the customer is in the Target Market. If the attestation is not completed, this may lead to a delay in processing the application.
By providing your (adviser) details, you:
have read and understood the requirements outlined in this application
agree to be bound by the Licensee Terms, which govern our relationship with you      actife the transfer of the control o
• certify that you are appropriately authorised to provide financial services in relation to the AIL account being established.
ADVISER SERVICE FEE
Where fees are deducted from a member's accounts and are paid to you or your dealer group, you:
agree that where services are not provided, AIL reserves the right to clawback fees, including an amount for member
<ul> <li>compensation where applicable</li> <li>confirm that the fee arrangements are consistent with the information in any applicable opt-in renewal notice or fee disclosur</li> </ul>
statement given to the member
• confirm that where any adviser service fees are paid from a member's Colonial First State Wholesale Pension account to you
these fees are:
agreed with the member in accordance with the terms of an arrangement they've entered into     apply for financial product advise and advise convices provided to the member.
<ul> <li>only for financial product advice and advice services provided to the member</li> <li>only for financial product advice in relation to the member's pension account that the fee is deducted from</li> </ul>
are an appropriate and reasonable amount for the services provided
• acknowledge that it may be an offence including an illegal early release of super if the above confirmation is not true and corre
and you acknowledge that:
• to your knowledge, no part of the adviser service fee has been calculated on or by reference to any money borrowed after 1 July 2013, used or to be used by the member to invest in this product or any other financial product
<ul> <li>AIL has complete discretion to decline a request to pay adviser service fees, including in order to comply with its obligation under any applicable law.</li> </ul>
If the adviser service fee is a large percentage of the application proceeds or of an unusually high amount, please provide reason
Additional comments/instructions



# Identification and Verification Form – individuals

Full name of investor	

All clients applying for a new FirstChoice Wholesale Pension account **must** complete the identification procedures (for the purposes of Anti-Money Laundering and Counter-Terrorism Financing laws). This form is to assist with those procedures for individuals. FirstChoice Wholesale Personal Super investors may also like to complete this form so that we can establish your identity and assist us in processing any future request efficiently.

Financial advisers undertake identification and verification procedures by completing sections 1 to 2 of this form or by using other industry standard forms.

If you do not have a financial adviser, you are required to complete section 1 of this form and provide certified copies of the ID documents (do not send original documents).

The list of the parties who can certify copies of the documents is set out below. To be correctly certified, we need the ID documents to be clearly noted 'True copy of the original document'. The party certifying the ID documents will also need to state what position they hold and sign and date the certified documents. If this certification does not appear, you may be asked to send in new certified documents.

List of persons who can certify documents1 (for the purposes of Anti-Money Laundering and Counter-Terrorism Financing laws):

- Justice of the Peace
- Solicitor
- Police Officer
- · Magistrate
- Notary Public (for the purposes of the Statutory Declaration Regulations 1993)
- Employee of Australia Post (with two or more years of continuous service)
- Your financial adviser (provided they have two or more years of continuous service)
- Your accountant (provided they hold a current membership to a professional accounting body)
- Australian consular officer or an Australian diplomatic officer (within the meaning of the Consular Fees Act 1955)
- An officer of a bank, building society, credit union or finance company provided they have two or more years
  of continuous service.

### **SECTION 1: VERIFICATION PROCEDURE**

Complete Part 1 (or if the individual does not own a document from Part 1, then complete either Part 2 or Part 3).

Part 1	Acceptable primary photographic ID documents
Cross X	Select ONE valid option from this section only
	Australian State/Territory driver's licence containing a photograph of the person
	Australian passport (a passport that has expired within the preceding two years is acceptable)
	Card issued under a State or Territory for the purpose of proving a person's age containing a photograph of the person
	Foreign passport or similar travel document containing a photograph and the signature of the person <sup>2</sup>

Continued over the page...

<sup>1</sup> There are additional persons who can certify documents. A full list of the persons who can certify documents is available from our forms library at www.cfs.com.au

<sup>2</sup> Documents that are written in a language that is not English must be accompanied by an English translation prepared by an accredited translator. An accredited translator is any person who is currently accredited by the National Accreditation Authority for Translators and Interpreters Ltd (NAATI) at the level of Professional Translator or above. Please refer to www.naati.com.au for further information.

Part 2	Acceptable secondary ID docume	nts – should only be	completed if the individual does	not own a document	from Part 1
Cross X	Select ONE valid option from this s	section			
	Australian birth certificate				
	Australian citizenship certificate				
	Pension card issued by Services A	Australia			
Cross X	AND ONE valid option from this se	ection			
	A document issued by the Commo benefits to the individual and whice		, ,		ds the provision of financial
	A Notice of Assessment issued by Commonwealth (or by the Commo the TFN before scanning, copying of	nwealth to the individ	lual), which contains the individ		
	A document issued by a local gove of services to that address or to t	•		•	·
	If under the age of 18, a notice th and contains the name and reside				
Part 3	Acceptable foreign photographic I	ID documents – shou	ld only be completed if the indiv	ridual does not own a	document from Part 1
Cross X	Select ONE valid option from this s	section only			
	Foreign driver's licence that contain	ins a photograph of t	he person in whose name it is	issued and the individ	dual's date of birth¹
	National ID card issued by a foreign was issued 1	gn government contai	ining a photograph and a signat	ture of the person in v	whose name the card
FINANCIAL A	DVISER USE ONLY				
Alternati	tach a legible certified copy of ively, if agreed between your lice and DO NOT attach copies of the	ensee and the pro			·
SECTION 2	: RECORD OF VERIFICATIO				
		N PROCEDURE			
ID document		Document 1		Document 2 (if requ	ired)
ID document Verified from			Certified copy	Document 2 (if requ	ired) Certified copy
	details	Document 1	Certified copy		
Verified from	details	Document 1	Certified copy  (dd/mm/yyyy)		
Verified from  Document iss	details	Document 1			Certified copy
Verified from  Document iss  Issue date	details	Document 1	(dd/mm/yyyy)		Certified copy  (dd/mm/yyyy)
Verified from  Document iss  Issue date  Expiry date  Document nu	details	Document 1 Original	(dd/mm/yyyy)	Original	Certified copy  (dd/mm/yyyy)
Verified from  Document issue date  Expiry date  Document nu  Accredited En	details suer mber	Document 1  Original  N/A Sig	(dd/mm/yyyy) (dd/mm/yyyy)	Original	Certified copy  (dd/mm/yyyy)  (dd/mm/yyyy)
Verified from  Document iss  Issue date  Expiry date  Document nu  Accredited En	details suer mber	Original Original N/A Sig	(dd/mm/yyyy)  (dd/mm/yyyy)  shted  ure, I declare that I have ve	Original  N/A Signified the identity o	Certified copy  (dd/mm/yyyy)  (dd/mm/yyyy)  ghted  f the Customer
Verified from  Document iss  Issue date  Expiry date  Document nu  Accredited En	mber  Mation And Verification  again and signing this Record of Voy AML/CTF Rules, in the capa	Original Original N/A Sig	(dd/mm/yyyy)  (dd/mm/yyyy)  shted  ure, I declare that I have ve	Original  N/A Signified the identity o	Certified copy  (dd/mm/yyyy)  (dd/mm/yyyy)  ghted  f the Customer
Verified from  Document iss  Issue date  Expiry date  Document nu  Accredited En  IDENTIFICA  By completing as required k	mber  Mation And Verification  again and signing this Record of Voy AML/CTF Rules, in the capa	Original Original N/A Sig	(dd/mm/yyyy)  (dd/mm/yyyy)  (hted  ure, I declare that I have verified ror an authorised representation of the control of the	Original  N/A Signified the identity o	Certified copy  (dd/mm/yyyy)  (dd/mm/yyyy)  ghted  f the Customer
Verified from  Document iss  Issue date  Expiry date  Document nu  Accredited En  IDENTIFIC  By completing as required to AFS Licensed	mber  ATION AND VERIFICATION ( ag and signing this Record of V by AML/CTF Rules, in the capa e name	Original Original N/A Sig	(dd/mm/yyyy)  (dd/mm/yyyy)  ghted  are, I declare that I have verilder or an authorised representation of the control of the c	Original  N/A Signified the identity o	Certified copy  (dd/mm/yyyy)  (dd/mm/yyyy)  ghted  f the Customer
Verified from  Document iss  Issue date  Expiry date  Document nu  Accredited En  IDENTIFIC  By completing as required to AFS Licensed	mber  Mation And Verification  again and signing this Record of Voy AML/CTF Rules, in the capa	Original Original N/A Sig	(dd/mm/yyyy)  (dd/mm/yyyy)  (hted  ure, I declare that I have verified ror an authorised representation of the control of the	Original  N/A Signified the identity o	Certified copy  (dd/mm/yyyy)  (dd/mm/yyyy)  ghted  f the Customer
Verified from  Document iss  Issue date  Expiry date  Document nu  Accredited En  IDENTIFIC  By completing as required to AFS Licensed	mber  ATION AND VERIFICATION ( ag and signing this Record of V by AML/CTF Rules, in the capa e name	Original Original N/A Sig	(dd/mm/yyyy)  (dd/mm/yyyy)  ghted  are, I declare that I have verilder or an authorised representation of the control of the c	Original  N/A Signified the identity o	Certified copy  (dd/mm/yyyy)  (dd/mm/yyyy)  ghted  f the Customer
Verified from  Document iss  Issue date  Expiry date  Document nu  Accredited En  IDENTIFIC  By completin as required &  AFS Licensee  Representati	mber  ATION AND VERIFICATION ( ag and signing this Record of V by AML/CTF Rules, in the capa e name	Original Original N/A Sig	(dd/mm/yyyy)  (dd/mm/yyyy)  ghted  are, I declare that I have verilder or an authorised representation of the company of the c	Original  N/A Signal  rified the identity of esentative of an AF	Certified copy  (dd/mm/yyyy)  (dd/mm/yyyy)  ghted  f the Customer
Verified from  Document iss  Issue date  Expiry date  Document nu  Accredited En  IDENTIFIC  By completing as required to AFS Licensed	mber  ATION AND VERIFICATION ( ag and signing this Record of V by AML/CTF Rules, in the capa e name	Original Original N/A Sig	(dd/mm/yyyy)  (dd/mm/yyyy)  ghted  are, I declare that I have verilder or an authorised representation of the control of the c	Original  N/A Signal  rified the identity of esentative of an AF	Certified copy  (dd/mm/yyyy)  (dd/mm/yyyy)  ghted  f the Customer

<sup>1</sup> Documents that are written in a language that is not English must be accompanied by an English translation prepared by an accredited translator. An accredited translator is any person who is currently accredited by the National Accreditation Authority for Translators and Interpreters Ltd (NAATI) at the level of Professional Translator or above. Please refer to www.naati.com.au for further information.

### Tax File Number declaration instructions

We have provided some information below to assist you with the completion of the tax file number declaration form on page C3.

For full instructions on how to complete this form, please go to ato.gov.au/forms-and-instructions/tfn-declaration

### What is this declaration for?

This declaration helps us calculate how much tax to deduct from your pension payments. The amount of tax deducted may be reduced if you are entitled to the tax-free threshold.

Please complete the declaration on page C3 and attach it to your application form.

**Please note:** If you are over age 60, you no longer need to complete this declaration.

If you do not complete the declaration, we must withhold an amount at the highest marginal tax rate (plus applicable levies) from any payment made to you. Additionally, if you do not quote a TFN, we will not be able to accept non-concessional contributions.

# Question 1: What is your tax file number (TFN)?

It is not an offence to not quote your TFN. However, quoting your TFN reduces the risk of administration errors and having extra tax withheld. If you choose not to provide us with your TFN or claim an exemption you are entitled to, we must withhold an amount at the highest marginal tax rate (plus applicable levies) from any payment made to you.

Your TFN is usually on any papers sent to you from the ATO, such as last year's tax assessment. If you have never had a TFN, call the ATO on 13 28 61.

If you are not sure you have one, or cannot find it, call 13 28 61. You will be asked for information about your identity and if your number can be found, it will be posted to your current registered postal address. Privacy laws prevent the number being given over the phone.

### You may be able to claim an exemption from quoting your TFN.

Put a cross in the appropriate box if you:

- have lodged a TFN application form or made an enquiry to obtain your TFN. You now have 28 days to provide your TFN to us, and we must withhold tax at the standard rate during this time. After 28 days, if you have not given your TFN to us, we will withhold the top rate of tax from future payments
- are claiming an exemption from quoting a TFN because you are under 18 years of age and do not earn enough to pay tax, or are an applicant or recipient of certain pensions, benefits or allowances from:
  - Services Australia however, you will need to quote your TFN if you receive a JobSeeker Payment, Youth or sickness allowance, or an Austudy or parenting payment
  - The Department of Veterans' Affairs a service pension under the Veteran's Entitlement Act 1986
  - The Military Rehabilitation and Compensation Commission.

### Providing your TFN to your super fund

Your payer must give your TFN to the super fund they pay your contributions to. If your super fund does not have your TFN, you can provide one to us separately. This ensures:

- we can accept all types of contributions to your accounts
- additional tax will not be imposed on contributions as a result of failing to provide your TFN
- · you can trace different super accounts in your name.



For more information about providing your TFN to your super fund, visit ato.gov.au/supereligibility

### Question 7: On what basis are you paid? We have answered this for you as 'Superannuation income

We have answered this for you as 'Superannuation income stream' as your basis of payment.

# Question 8: Are you an Australian resident for tax purposes or a working holiday maker?

Generally, we consider you to be an Australian resident for tax purposes if you:

- have always lived in Australia or you have come to Australia and now live here permanently
- are an overseas student doing a course that takes more than six months to complete
- migrate to Australia and intend to reside here permanently. If you go overseas temporarily and do not set up a permanent home in another country, you may continue to be treated as an Australian resident for tax purposes.

If you are in Australia on a working holiday visa (subclass 417) or a work and holiday visa (subclass 462) you must place an X in the working holiday maker box. Special rates of tax apply for working holiday makers.



For more information about working holiday makers, visit ato.gov.au/whm

If you're not an Australian resident for tax purposes or a working holiday maker, place an X in the foreign resident box, unless you are in receipt of an Australian Government pension or allowance.

Temporary residence can claim super when leaving Australia, if all requirements are met. For more information, visit ato.gov.au/departaustralia

### Foreign tax rates are different

A higher rate of tax applies to foreign residents' taxable income and foreign residents are not entitled to a tax-free threshold nor can they claim tax offsets to reduce withholding, unless they are in receipt of an Australian Government pension or allowance.



To check your Australian residency status for tax purposes, visit ato.gov.au/residency

### Tax File Number declaration instructions (continued)

## Question 9: Do you want to claim the tax-free threshold from this payer?

The tax-free threshold is the amount of income you can earn each financial year that is not taxed. By claiming the threshold, you reduce the amount of tax that is withheld from your pay during the year.

Answer **yes** if you want to claim the tax-free threshold, you are an Australian resident for tax purposes and **one** of the following applies:

- you are not currently claiming the tax-free threshold from another payer
- you are currently claiming the tax-free threshold from another payer and your total income from all sources will be less than the tax-free threshold.

Answer **yes** if you are a foreign resident in receipt of an Australian Government pension or allowance.

Answer **no** if none of the above applies or you are a working holiday maker.

If you receive any taxable government payments or allowances, such as JobSeeker Payment, Youth Allowance or Austudy, you are likely to be already claiming the tax-free threshold from that payment.



For more information about the current tax-free threshold, which payer you should claim it from or how to vary your withholding rate, refer to: ato.gov.au/taxfreethreshold

### Question 10: Do you have a Higher Education Loan Program (HELP), VET Student Loan (VSL), Financial Supplement (FS), Student Start-up Loan (SSL) or Trade Support Loan (TSL) debt?

Answer yes if you have a HELP, VSL, FS, SSL or TSL debt.

Answer  ${\bf no}$  if you do not have a HELP, VSL, FS, SSL or TSL debt, or you have repaid your debt in full.

You have a HELP debt if either:

- the Australian Government lent you money under HECS-HELP, FEE-HELP, OS-HELP, VET FEE-HELP, VET Student loans prior to 1 July 2019 or SA-HELP.
- you have a debt from the previous Higher Education Contribution Scheme (HECS).

You have a SSL debt if you have an ABSTUDY SSL debt. You have a separate VSL debt that is not part of your HELP debt if you incurred it from 1 July 2019.



For information about repaying your HELP, VSL, FS, SSL or TSL debt, visit ato.gov.au/getloaninfo

### Have you repaid your HELP, VSL, FS. SSL or TSL debt?

When you have repaid your HELP, VSL, FS, SSL or TSL debt, you need to complete a Withholding declaration (NAT 3093) notifying your payer of the change in your circumstances.

### Sign and date the declaration

Make sure you have answered all the questions in section A, then sign and date the declaration. Give your completed declaration to your payer to complete section B.

### Privacy of information

Taxation law authorises the ATO to collect information and to disclose it to other government agencies. For information about your privacy, go to ato.gov.au/privacy

### More information

#### Internet

- For general information about TFNs, tax and super in Australia, including how to deal with us online, visit our website at ato.gov.au
- For information about applying for a TFN on the web, visit our website at ato.gov.au/tfn
- For information about your super, visit our website at ato.gov.au/checkyoursuper

### **Useful products**

In addition to this TFN declaration, you may also need to complete and give your payer the following forms which you can download from our website at ato.gov.au:

- Medicare levy variation declaration (NAT 0929), if you qualify for a reduced rate of Medicare levy or are liable for the Medicare levy surcharge. You can vary the amount your payer withholds from your payments.
- Standard choice form (NAT 13080) to choose a super fund for your employer to pay super contributions to. You can find information about your current super accounts and transfer any unnecessary super accounts through myGov after you have linked to the ATO. Temporary residents should visit ato.gov.au/departaustralia for more information about super. Other forms and publications are also available from our website at ato.gov.au/onlineordering or by phoning 1300 720 092.



### Tax file number declaration

This declaration is NOT an application for a tax file number.

- Use a black or blue pen and print clearly in BLOCK LETTERS.
- Print **X** in the appropriate boxes.

_	ato.gov.au ■ Read all the instructions	including the privacy statement before you complete this declaration.
S	ection A: To be completed by the PAYEE	5 What is your primary e-mail address?
1	What is your tax file number (TFN)?	
	OR I have made a separate application/enquiry to the ATO for a new or existing TFN.	
	question 1 on page 2 of the instructions.  OR I am claiming an exemption because I am under 18 years of age and do not earn enough to pay tax.	6 What is your date of birth?
	OR I am claiming an exemption because I am in receipt of a pension, benefit or allowance.	7 On what basis are you paid? (select only one)
2	What is your name? Title: Mr Mrs Miss Ms Surname or family name	Full-time Part-time Labour Superannuation or annuity employment income stream Casual employment
	First given name	8 Are you: (select only one) An Australian resident for tax purposes for tax purposes OR holiday maker
		9 Do you want to claim the tax-free threshold from this payer?
	Other given names	Only claim the tax-free threshold from one payer at a time, unless your total income from all sources for the financial year will be less than the tax-free threshold.
3	What is your home address in Australia?	Yes No No Answer no here if you are a foreign resident or working holiday maker, except if you are a foreign resident in receipt of an Australian Government pension or allowance.
		10 Do you have a Higher Education Loan Program (HELP), VET Student Loan (VSL), Financial Supplement (FS), Student Start-up Loan (SSL) or
	Suburb/town/locality	Trade Support Loan (TSL) debt?  Your payer will withhold additional amounts to cover any compulsory
	State/territory Postcode	DECLARATION by payee: I declare that the information I have given is true and correct.
		Signature  Date Day Month Year
4	If you have changed your name since you last dealt with the ATO, provide your previous family name.	You MUST SIGN here
		There are penalties for deliberately making a false or misleading statement.
	Once section A is completed and signed, give it to your payer to com	olete section B.
	ection B: <b>To be completed by the PAYER</b> (if you are r	
1	What is your Australian business number (ABN) or withholding payer number?  Branch number (if applicable)	5 What is your primary e-mail address?
_		
2	If you don't have an ABN or withholding payer number, have you applied for one?  Yes No	C. Who is your contest arrang
3	What is your legal name or registered business name (or your individual name if not in business)?	6 Who is your contact person?
		Business phone number
		7 If you no longer make payments to this payee, print X in this box.
		<b>DECLARATION by payer:</b> I declare that the information I have given is true and correct.  Signature of payer
4	What is your business address?	Date Day Month Year
	Suburb/town/locality	There are penalties for deliberately making a false or misleading statement.
		Return the completed original ATO copy to:
	State/territory Postcode	Australian Taxation Office PO Box 9004 PENRITH NSW 2740  See next page for:  ■ payer obligations ■ lodging online.

20020610

Sensitive (when completed)

This page has been left blank intentionally.

# Frequently asked questions about non-lapsing death benefit nominations

# What is a non-lapsing death benefit nomination?

A non-lapsing death benefit nomination is a request by you to the trustee of FirstChoice Wholesale to pay your death benefit to the person or persons nominated on your *Non-lapsing death benefit nomination* form. The trustee may consent to your nomination if your nomination satisfies the requirements described in the following paragraphs.

We are required to follow your nomination if, prior to your death, you complete and we receive your valid non-lapsing death benefit nomination, and we consent to that nomination.

The nomination remains valid until you revoke or make a new nomination. This can provide you with greater certainty on who will receive your death benefit when you die.

### Who can I nominate?

A valid non-lapsing death benefit nomination can only nominate your legal personal representative and/or your dependants. Your legal personal representative is the person appointed on your death as the executor or administrator of your estate.

If you hold a pension account that has an existing reversionary beneficiary, you are not able to make a nomination until the existing reversionary beneficiary has been revoked.

Your dependants are:

#### your current spouse

This includes the person at your death to whom you are married, in a relationship registered under certain state or territory laws, or living with on a genuine domestic basis in a relationship as a couple.

### your child

This includes any person who at your death is your natural, step, adopted, ex-nuptial or current spouse's child, including a child who was born through artificial conception procedures or under surrogacy arrangements with your current or then spouse.

### · any person financially dependent on you

This includes any person who at your death is wholly or partially financially dependent on you. Generally, this is the case if the person receives financial assistance or maintenance from you on a regular basis that the person relies on or is dependent on you to maintain their standard of living at the time of your death.

### any person with whom you have an interdependency relationship

This includes any person where at your death:

- you have a close personal relationship with this person
- · you live together with this person
- you or this person provides the other with financial support, and
- you or this person provides the other with domestic support and personal care.

An interdependency relationship is not required to meet the last three conditions, if the reason these requirements cannot be met is because you or the other person is suffering from a disability.

In establishing whether such an interdependency relationship exists, all of the circumstances of the relationship are taken into account, including (where relevant):

- the duration of the relationship
- whether or not a sexual relationship exists
- the ownership, use and acquisition of property
- · the degree of mutual commitment to a shared life
- the care and support of children
- the reputation and public aspects of the relationship (such as whether the relationship is publicly acknowledged)
- the degree of emotional support
- the extent to which the relationship is one of mere convenience, and
- any evidence suggesting that the parties intended the relationship to be permanent.

If you are considering relying on this category of dependency to nominate a person, you should consider completing a statutory declaration addressing these points as evidence of whether such a relationship exists. You should talk to your financial adviser for more information.

# How do I make an alteration to my completed form? Example:

Witness declaration

#### 

Note: The dates below must match the date of your two witnesses.

Date signed: Member

30/05/2024 (dd/mm/yyyyy)

Date signed: Witness 1

30/05/2024 (dd/mm/yyyy)

Date signed: Witness 2

2024 
30/05/2023 
(dd/mm/yyyy)

 Any alterations to the completed form must be initialled by you and both witnesses.

 Both witnesses must sign this form on the same date as the member.

### How do I nominate more beneficiaries?

If you wish to nominate more beneficiaries, you can attach their nomination details to this form. The attachment must be headed 'Attachment to Non-lapsing Death Benefit Nomination Form'.

The attachment must include your full name and account number, the full names of the beneficiaries, their date of birth, their relationship to you and the percentage of the benefit to be paid to each person. The attachment must also be signed and dated by you. The same two witnesses who sign section 5 of this form must also sign and date the attachment and include in the attachment the declaration "I declare that I am over the age of 18 and this non-lapsing death benefit nomination was signed and dated by the member in my presence".

## How do I make a valid non-lapsing death benefit nomination?

To make a valid non-lapsing death benefit nomination:

- · you must be at least 18 years of age
- you must complete the Non-lapsing death benefit nomination form available in the most up-to-date Product Disclosure Statement (PDS), on cfs.com.au or by calling Investor Services on 13 13 16
- you must only nominate your legal personal representative and/or a person(s) who is your dependant
- you must provide the full name, date of birth and the relationship which exists between you and each of the nominated beneficiaries
- you must ensure that the proportion payable to each person nominated is stated and you have allocated 100% of your death benefit
- · your nomination must not be ambiguous in any other way
- you must sign the Non-lapsing death benefit nomination form in the presence of two witnesses who are both at least age 18 and are not nominated by you as a beneficiary on the form.

For your validly completed non-lapsing death benefit nomination to be effective you must send and we must receive and consent to your validly completed non-lapsing death benefit nomination prior to your death.

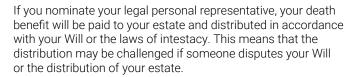
You may seek to revoke your nomination or make a new nonlapsing death benefit nomination at any time by completing a new non-lapsing death benefit nomination form in writing, available in the most up-to-date PDS or on our website or by calling us.

### Is my nomination effective?

It is important to be aware before completing a non-lapsing death benefit nomination that if your non-lapsing death benefit nomination is valid and the trustee consents to that nomination, the trustee must follow the nomination and it cannot be overruled by the trustee.

However, if you nominate a person who is not your legal personal representative or a dependant when you die, then your nomination will not be valid to the extent that it relates to that person despite any consent granted by the trustee.

It is important to review your nomination regularly to ensure it is still appropriate to your personal circumstances and reflects your wishes. If, after making a non-lapsing death benefit nomination, you marry, separate or divorce, enter a de facto relationship (including samesex), have a child, or if someone you nominate has died, or someone becomes or is no longer financially dependent upon you or in an interdependency relationship with you, then you should review your non-lapsing death benefit nomination or consider making a new nomination.



If you nominate one or more of your dependants, your death benefit will be paid directly to them.

If a person nominated on your *Non-lapsing death benefit nomination* form is no longer a dependant at the date of your death, then the proportion of your death benefit which would have been payable to that person will be paid to your legal personal representative.

Tax may be withheld from your death benefit when paid to your dependants or distributed from your estate. There are differing tax treatments of death benefits depending on how old you are, how old your nominated beneficiaries are and who you nominate and whether it is paid as a pension or lump sum. You should read the PDS for more information or talk to your financial adviser.

### How is my death benefit paid?

At the time of your death, we will contact the people you have nominated in your non-lapsing death benefit nomination to ensure that they are still a dependant.

We are also generally required to establish the identity of this person before paying out your death benefit.

If you have nominated one or more of your dependants, they will be provided the choice of taking their proportion of the death benefit as a lump sum cash payment or, if available, a pension from FirstChoice Wholesale Pension. If you have nominated a child, the death benefit must be paid to them as a lump sum cash payment unless the child:

- is under age 18
- is under age 25 and is financially dependent on you, or
- · has a certain type of disability.

If your child is eligible to receive, and commences to receive, a pension, it must be converted to a tax free lump sum by no later than age 25, unless they continue to have a certain type of disability. A PDS describing the features of a pension from FirstChoice Wholesale Pension is available on cfs.com.au or by calling Investor Services on 13 13 16.

# What if I don't have a valid non-lapsing death benefit nomination?

Your death benefit will be paid to your legal personal representative if:

- at the time of your death, you have not completed or we have not received and consented to a valid non-lapsing death benefit nomination
- you have revoked your last non-lapsing death benefit nomination and you have not made a new non-lapsing death benefit nomination
- the person or persons you have nominated cannot be identified or are not your dependant or legal personal representative at the time of your death, or
- the trustee determines that the whole of your non-lapsing death benefit nomination is otherwise invalid.

This is general information only and does not take into account your personal circumstances. Please talk to your financial adviser for more information on non-lapsing death benefit nominations and your personal estate planning needs.



### **Non-lapsing Death Benefit Nomination Form**



Please refer to 'Frequently asked questions about non-lapsing death benefit nominations' for guidance on how to complete this form. Alterations to your form must be initialled by you and both witnesses or it will be invalid. Please complete this form using BLACK INK and print well within the boxes in CAPITAL LETTERS. Start at the left of each answer space and leave a gap between words. Please cross  $\boxtimes$  appropriate answer boxes.

SAVE FORM
PRINT FORM

Make sure any changes you make are initialled by you and both witnesses.

1 PERSONAL DETAILS			
1 PERSUNAL DETAILS			
Account number (if known)			
Mr Mrs Miss Ms Other	Date of birth	((	dd/mm/yyyy)
Given name(s)	Surname		
Phone number	Mobile phone number		
Email			
2 ACCOUNT DETAILS			
If you have more than one FirstChoice superannuation account wi nomination to all of your accounts by ticking the first box below. If accounts, please tick the second box and specify the account nur your nomination will only apply to the account nominated above, of attached.  This nomination is to apply to all existing accounts OR  3 NOMINATION DETAILS  To make a new nomination or update an existing nomination, pleasurosceed to section 5.	you would like this nom mbers in the spaces proper the account opened from This nomination appliand the account bein	ination to be applied vided below. If you come the application dies only to the according established from	ed to only certain do not tick any boxes, to which this form is  ounts listed below this application
Name of beneficiary (including middle names)	Their date of birth	Relationship to you	Percentage
You can only nominate the following dependants as beneficiaries: your spouse/defacto or child, someone who is financially dependent on you or in an interdependency relationship with you, or the legal personal representative of your estate.	(dd/mm/yyyy)	Spouse/defacto Child Financial dependant Interdependant	Make sure the total adds up to 100%
1			
<u> </u>			%
2			% %
2			%
3 4			% % %
2 3 4 5			% % %
2 3 4 5 6	N/A		% % % % %
2 3 4 5	N/A		% % %

#### 4 REVOKE (REMOVE) ALL EXISTING BENEFICIARIES REVOKE (REMOVE) ALL EXISTING NON-LAPSING REVOKE (REMOVE) EXISTING REVERSIONARY BENEFICIARY **DEATH BENEFIT NOMINATIONS** NOMINATION (applicable only to pension products, with the exception of Term Allocated Pension accounts) **5** MEMBER DECLARATION Avanteos Investments Limited ABN 20 096 259 979 AFSL 245531 (AIL). I understand/declare that: my beneficiary/beneficiaries and I will be bound by the if this nomination is consented to by AIL, any existing death provisions of the trust deed relating to non-lapsing death benefit nominations benefit nomination (for example a non-lapsing death benefit nomination) or any existing reversionary death benefit my attorney can only nominate themselves as a beneficiary nomination (if applicable) will be revoked and replaced if my Power of Attorney document specifically states that any beneficiary nominated by me, other than my legal they can be nominated as a beneficiary of my death benefit personal representative, must be a dependant within the • I may at any time revoke or replace a non-lapsing death meaning of the Superannuation Industry (Supervision) Act benefit nomination in accordance with FirstChoice's procedures and with the consent of AIL 1993 (SIS Act). A dependant includes my spouse, child, a person who is financially dependent on me or with whom this declaration must be signed and dated by me in the I have an interdependency relationship presence of two witnesses (who are not nominated by me at the time of making this nomination, the beneficiary or as a beneficiary of my death benefit), both of whom are over beneficiaries nominated by me are dependants within the the age of 18 meaning of the SIS Act • this nomination applies to the account number(s) identified if my nomination is invalid in whole or in part, or cannot on this form. This nomination may be transferred with the be followed for any reason or because a beneficiary/ identified account(s) to another superannuation or pension account within the same superannuation trust beneficiaries is no longer a dependant at the date of my death, then that proportion of my benefit will be paid • I have read the PDS and agree to be bound by the provisions to my legal personal representative of the trust deed governing the fund (as amended) • I am over the age of 18. A nomination is not considered valid unless it has been completed correctly and we receive it. Any alterations to your form must be initialled by yourself and both witnesses or it will be invalid. A nomination will not be effective until we have consented to it. You should regularly review your nomination to ensure that the nominated beneficiary/beneficiaries remain eligible to receive the portion of your death benefit specified in this nomination and that this nomination accurately reflects your wishes. If you wish to revoke or replace an existing death benefit nomination, you must complete and lodge with us a new 'Non-lapsing death benefit nomination' form. Your existing death benefit nomination will be revoked and replaced on consent being granted by AIL to the new non-lapsing death benefit nomination. If you have any questions, please contact your adviser or Investor Services on 13 13 36. Your non-lapsing death benefit nomination will be invalid unless: All nominations will be invalid unless: • you and two adult witnesses (aged over 18) have signed · all required sections on this form are completed neither of your witnesses are named as beneficiaries total percentage of nominations equal 100%. your witnesses have dated the form the same date as you all alterations on this form have been initialled by three parties. Witness declaration I declare that I am over the age of 18 and this non-lapsing death benefit nomination was signed and dated by the member in my presence. Original signature of member Original signature of witness 1 Original signature of witness 2 Print name Print name Print name

Please send the completed form to: Colonial First State, Reply Paid 27, Sydney NSW 2001 or via the secure online system (e-Post) with FirstNet Investor and FirstNet Adviser

(dd/mm/yyyy)

Date signed: Witness 2

(dd/mm/yyyy)

Date signed: Witness 1

Note: Date of signature must be the same date for both applicant and witnesses.

(dd/mm/yyyy)

Date signed: Member

### Consolidating your super

By completing this form, you will initiate a rollover or request to transfer your super benefits between funds.

This form will **not** change the fund to which your employer pays your contribution. The 'Superannuation Standard choice' form must be used by you to change funds.

Before completing this form, please read the important information below.

### Important information

This transfer may close your account (you will need to check this with your fund). This form CANNOT be used to:

- transfer benefits if you don't know where your superannuation is
- change the fund to which your employer pays contributions on your behalf (known as choice), or
- open a superannuation account, or transfer benefits under certain conditions or circumstances; for example, if there is an interest split or payment flag in operation under the Family Law Act 1975.

### Checklist

<b>Check</b> that you have completed all sections and fields marked with an asterisk
Sign and date the authorisation in section 4
Send the form (no stamp required) to:
CONSOLIDATE MY SUPER Reply Paid 27 SYDNEY NSW 2001

# Transfers from Self-Managed Super Funds (SMSFs)

We can only accept transfers from SMSFs via SuperStream due to regulatory requirements. This means your SMSF will need:

- an Australian Business Number (ABN)
- an Electronic Service Address (ESA) alias.

Please contact your ESA provider to facilitate your rollover and ensure the SMSF details held by the ATO are up-to-date including bank account information.

# What happens to your future employer contributions?

Using this form to transfer your benefits will not change the fund to which your employer pays your contributions and may close the account you are transferring your benefits from.

# Things you need to consider when transferring your superannuation

When you transfer your super, your entitlements under that fund may cease. You need to consider all relevant information before you make a decision to transfer your super. If you ask for information, your super provider must give it to you. Some of the points you may consider are:

- Fees your FROM fund must give you information about any fees they charge. If you are not aware of the fees that may apply, you should contact your fund for further information before completing this form. Differences in fees funds charge can have a significant effect on what you will have to retire on. For example, a 1% increase in fees may significantly reduce your final benefit.
- Insurance your FROM fund may insure you against death, illness or an accident which leaves you unable to return to work. If you choose to leave your current fund, you may lose any insurance entitlements you have. AlL may not offer you insurance or may require you to pass a medical examination before we cover you. You may wish to check the costs and amount of any cover offered by AlL.
- Tax deductions if you are planning to claim a tax deduction for super contributions made to your FROM fund, you should submit your Notice of Intent, and receive acknowledgment from that fund, before you request a transfer of your super. If you transfer your super first, you will lose the ability to claim a tax deduction.
- Spouse contribution splitting if you are planning to split contributions made to your FROM fund, to your spouse's superannuation, complete the spouse contribution splitting process before you request to transfer your remaining super.



Avanteos Investments Limited Telephone 02 9303 3000 www.cfs.com.au Investor Services 13 13 36

18 November 2023

To whom it may concern

### FirstChoice Wholesale Personal Super and FirstChoice Wholesale Pension compliance advice

FirstChoice Wholesale Personal Super and FirstChoice Wholesale Pension are both parts of the Colonial First State FirstChoice Superannuation Trust ('the Fund'). The Fund is a complying, resident, regulated superannuation fund and is constituted under a trust deed dated 29 April 1998. The trustee of the Fund is Avanteos Investments Limited ('the trustee').

In the event that the Fund's complying status was revoked the trustee would receive notice to that effect under section 63 of the Superannuation Industry (Supervision) Act. The trustee confirms that it has not received nor does it expect to receive any such notice.

Yours faithfully

**Yolande Rozanic** 

**Executive Director, Customer Operations** 

Johande Rozanu

For and on behalf of the trustee, Avanteos Investments Limited

Avanteos Investments Limited ABN 20 096 259 979, AFSL 245531 (AIL) is the trustee of the Colonial First State FirstChoice Superannuation Trust ABN 26 458 298 557 and issuer of FirstChoice range of super and pension products.

This document may include general advice but does not take into account your individual objectives, financial situation, needs or tax circumstances. The Target Market Determinations (TMD) for our financial products can be found at www.cfs.com.au/tmd, which include a description of who a financial product might suit. You should read the relevant Product Disclosure Statement (PDS) and Financial Services Guide (FSG) carefully, assess whether the information is appropriate for you, and consider talking to a financial adviser before making an investment decision. You can get the PDS and FSG at www.cfs.com.au or by calling us on 13 13 36.

💳 🗹 👓 🗶 PLEASE DO NOT STAPLE	

THIS IS AN INTERACTIVE FORM

### **Consolidate my super**

**SAVE FORM** 

PRINT FORM

Rollover initiation request to transfer superannuation benefits between funds

This form will NOT change the fund to which your employer pays your contributions. USE BLACK OR BLUE PEN AND CAPITAL LETTERS.

\*These fields are mandatory.

**WARNING:** You should contact your other super fund to find out if there are any fees, charges or other consequences for transferring your super out of that fund, such as loss of insurance cover, if requesting a full balance transfer.

1 YOUR PERSONAL DETAILS
*Name
*Gender *Date of birth Tax File Number Under the Superannuation Industry (Supervision)  Act 1993, you are not obliged to disclose your tax file number, but there may be tax consequences. Refer to the product disclosure statement for more information.  *Contact phone number
2 DETAILS OF YOUR COLONIAL FIRST STATE FUND - 'TO' FUND
*Fund/product name
FIRSTCHOICE WHOLESALE PENSION
*Account/member number  Unique Superannuation Identifier (USI)  FSF0510AU  PRefer to your last statement for account information, or call us on 13 13 36.
3A DETAILS OF YOUR OTHER SUPER FUNDS - 'FROM' FUNDS
These are the funds you are moving out of. You can use this form to transfer up to five super funds to your Colonial First State fund. If you have more than five super funds to transfer, please complete a separate form.  *Your other super fund/product name
*Account/member number Unique Superannuation Identifier (USI)  Full rollover Partial rollover Transfer amount (only complete for partial rollovers) \$
*Your other super fund/product name
*Account/member number Unique Superannuation Identifier (USI)  Full rollover Partial rollover Transfer amount (only complete for partial rollovers) \$
*Your other super fund/product name
*Account/member number  Unique Superannuation Identifier (USI)  Full rollover  Partial rollover  Transfer amount (only complete for partial rollovers) \$

3A DETAILS OF YOUR OTHER SUPER FUNDS - 'FROM' FUNDS (CONTINUED)
*Your other super fund/product name
*Account/member number Unique Superannuation Identifier (USI)
Full rollover Partial rollover Transfer amount (only complete for partial rollovers) \$
Tail follower  Tailla follower  Taillaiser amount (only complete for partial followers)
*Your other super fund/product name
Tour other super rundy product name
*Account/member number Unique Superannuation Identifier (USI)
Conque superamidation identifier (93f)
Full rollover Partial rollover Transfer amount (only complete for partial rollovers) \$
3B DETAILS OF YOUR SELF-MANAGED SUPER FUND (SMSF) - 'FROM' FUND
*Your SMSF name
Account/member number *Australian Business Number (ABN)
*Electronic Service Address (ESA) alias
Full rollover Partial rollover Transfer amount (only complete for partial rollovers) \$
4 AUTHORISATION
<ul> <li>By signing this request form I am making the following statements:</li> <li>I declare I have fully read this form and the information completed is true and correct.</li> </ul>
<ul> <li>I am aware I may ask my superannuation provider for information about any fees or charges that may apply, or any other</li> </ul>
information about the effect this transfer may have on my benefits, and I have obtained or do not require any further information.
<ul> <li>I consent to my tax file number being disclosed for the purposes of consolidating my account.</li> </ul>
<ul> <li>I discharge the superannuation provider of my FROM fund of all further liability in respect of the benefits paid and transferred to my TO fund.</li> </ul>
<ul> <li>I request and consent to the transfer of superannuation as described above and authorise the superannuation provider of each fund to give effect to this transfer.</li> </ul>
Where my other fund is an SMSF, I confirm that I am a member.
Original signature of member Print name
Date signed

(dd/mm/yyyy)